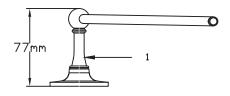
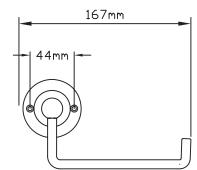
## Installation instructions

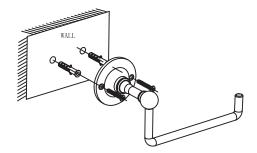


Thank you for purchasing this Victorian Plumbing product. Please follow these care instructions to ensure your product retains its high quality finish

- and retain this leaflet for future reference.
- 1. Identify all components are present prior to installation
- 2. Make the roll holder in a predetermined hanging position and do a mark at the position of the screw hole
- 3. Please drill a hole by electric drilling machine and put the plastic pipe into hole
- 4. Install the product and screwed tightly

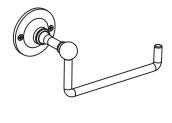








- 1. Toilet Roll Holder
- 2. Screw
- 3. Plastic screw tubes



Victorian Plumbing

Diamond House. 41, Stephenson Way. Formby Business Park Formby. England. L37 8EG

Tel: 0044 800 862 0878