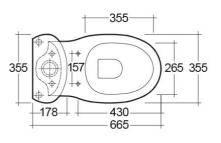
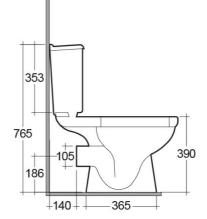
RAK-Karla Close Coupled | Water Closet



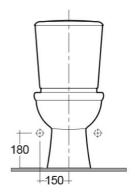






Technical specifications

Dimensions:	665 x 355 mm
Weight:	26 Kg
Color:	Alpine White
Trap type:	P trap
Trapway type:	Concealed
Seat cover options:	ABS AND UREA
Bowl shape:	Oval
Soft close:	yes
Dual flush:	yes
Suites:	RAK-KARLA



Dimensions: All measurements are in millimeters and are subject to normal manufacturing variations. Note: Due to a continuing development programme to improve design and performance, the manufacturer reserves all rights to vary specifications without prior information. Please note accessories are for photographic use only.