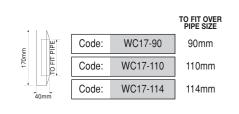
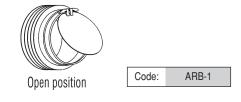
WC CONNECTOR WALL FLANGES



### ANTI CROSS-FLOW AND **RODENT BARRIER VALVE**





#### McALPINE & CO. LTD., Kelvin Avenue, Hillington, Glasgow G52 4LF. Telephone: 0141-882 3213 Fax: 0141-891 5065 Fax: Orders (Sales Office) 0141-883 5697

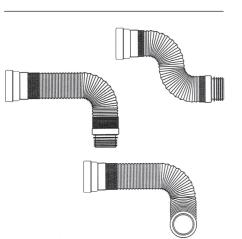
L-WC-CON

Website: www.mcalpineplumbing.com

© McAlpine & Co. Ltd. July 2016

# **Flexible WC Connectors**

- All inlet seals will fit 97-107mm diameter
- MC-F18R : WC-F23R : WC-F26R : WC-F23RV WC-F26RV : WC-CON8F and WC-CON8FV fit inside 4"/110mm diameter pipe
- WC-F18S : WC-F23S : WC-F26S : WC-F23SV and WC-F26SV fit inside 31/2"/90mm diameter pipe.
- Connectors with a plain end have an outside diameter of 110mm.
- All Connectors with 1<sup>1</sup>/<sub>4</sub>" Universal Boss include Blank Cap with 11/2" BSP Thread.
- Installations requiring an extended straight length should be supported firmly to prevent any sagging.
- Do not attempt to clear blockages with the use of drain rods.
- WHEN INSTALLING THE WC CONNECTOR TO THE WC PAN SPIGOT WE RECOMMEND THAT THE INLET SOCKET OF THE CONNECTOR BE LUBRICATED WITH CLEAN WATER THEN PUSHED FIRMLY ON TO THE SPIGOT OF THE WC PAN. THE SOIL PIPE TO BE CONNECTED TO THE CONNECTOR OUTLET SHOULD BE CUT SQUARE AND FREE OF ANY DEBRIS. THE FINNED SEAL SPIGOT OUTLET OF THE WC CONNECTOR MAY BE LUBRICATED WITH SILICONE GREASE TO AID ISTALLATION INTO THE INTERNAL AMETER OF THE SOIL
- Do not over extend or pull flex off inlet and outlet locations. Extend flex by pulling from the middle of the flex and not from the fixture locations.



## FLEXIBLE WC CONNECTORS FOR BACK TO WALL WC PANS Code: WC-CON8F18-BTW 170mm - 250mm\* Code: WC-CON8F-BTW 230mm - 480mm\* Code: WC-F21R Code: WC-CON8F18-S-BTW 140mm - 280mm\* 170mm - 250mm\* Code: WC-CON8F-S-BTW 230mm - 480mm\*

Code: WC-F26RV

Code: WC-F23SV

Code: WC-F26SV

180mm - 380mm

150mm - 280mm

180mm - 380mm



- Do not over tighten the jubilee clip
- Power tools must not be used to tighten the jubilee clip.

- Do not over extend or pull over the recommended length.
- Installations requiring an extended straight length should be supported.
- Ensure all joints are secure before final fix of the WC pan.
- Do not attempt to clear blockages with the use of drain rods.



Effective length

Tests prove conclusively that there is no build-up of sediment

Keep sharp tools and abrasive materials away from flexible pipe.

WHEN INSTALLING THE WC CONNECTOR TO THE WC PAN

OULD BE CUT SQUARE AND FREE OF ANY DEBRIS. THE

NNED SEAL SPIGOT OUTLET OF THE WC CONNECTOR MAY BI JBRICATED WITH SILICONE GREASE TO AID INSTALLATION TO THE INTERNAL DIAMETER OF THE SOIL PIPE.

TALLING THE WO CONNECTOR TO THE WO FAR E RECOMMEND THAT THE INLET SOCKET OF THE OR BE LUBRICATED WITH CLEAN WATER THEN IRMLY ON TO THE SPIGOT OF THE WC PAN. THE SOIL E CONVERTOR TO THE SOLUTION OF THE WC PAN. THE SOIL

Code: WC-F21S

140mm - 280mm\*

- 25mm

Effective length

Tested to BS5627: 1984.

PIGOT WE REC

We would recommend the use of a Flexible Hose Clip Driver as illustrated to tighten the jubilee clip. (Standard 7mm driver for hose clips as shown).

Please note: When these products are used on excessively misshapen pan outlet spigots, the use of silicone sealant can be an advantage to ensure an air and water tight seal is achieved.

# MALPINE Plumbing Products Rigid, Flexible

and MACFIT Connectors

G INSTRUCTIONS z DIMENSIONAL LEAFLE



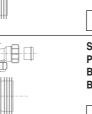
WC-F26PV

Code: WC-CON8FV 220mm - 400mm

170mm - 380mm

Code:

1A

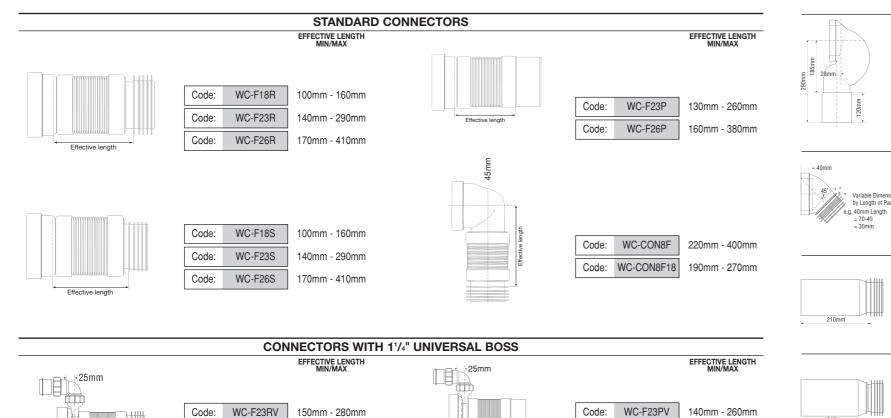




12mm +


節

	St
	A



Code: WC-EXTB 10mm Offset Extension Adiustable Length. 10mm





210mm

# **Rigid WC Connectors**

- Tested to BS5627
- All inlet seals will fit 97-107mm diameter pan spigot.
- All outlet seals will fit inside 4"/110mm diameter pipe except WC-CON2B, WC-CON5B, WC-CON7B, WC-EXTB and WC-EXTD which fit inside 31/2"/90mm diameter pipe.
- Connectors with a plain end have an outside diameter of 110mm.

DIAMETER OF THE SOIL PIPE.

WHEN INSTALLING THE WC CONNECTOR TO THE WC PAN SPIGOT WE RECOMMEND THAT THE INLET SOCKET OF THE CONNECTOR BE LUBRICATED WITH CLEAN WATER THEN PUSHED FIRMLY ON TO THE SPIGOT OF THE WC PAN. THE SOIL PIPE TO BE CONNECTED TO THE CONNECTOR OUTLET SHOULD BE CUT SOUARE AND FREE OF ANY DEBRIS. THE FINNED SEAL SPIGOT OUTLET OF THE WC CONNECTOR MAY BE LUBRICATED WITH SILICONE GREASE TO AID ISTALLATION INTO THE INTERNAL

### Straight.

Code: WC-CON1 Straight. 11/4" Universal

Pipe Boss, including Blanking Cap with 11/2" BSP Thread.

Code: WC-CON1V Straight. Adjustable Length.

Code: WC-CON2

raight Reducer. diustable Length

Code: WC-CON2B

90° Space Saving Bend. Adjustable Length.

Code: WC-CONQP

45° Angle.

Code: WC-CON16

Straight Extension. Adjustable Length.

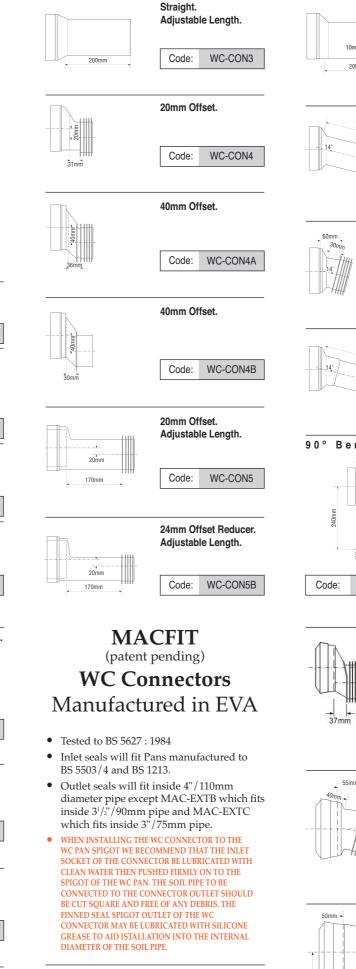
Code: WC-EXTA

Straight Extension Reducer Adjustable Length.

Code: WC-EXTC

10mm Offset Extension Reducer Adjustable Length.





Straight. 4"/110mm Outlet.

Code: MAC-1

31/2"/90mm Outlet.

Code: MAC-3

Code: MAC-4

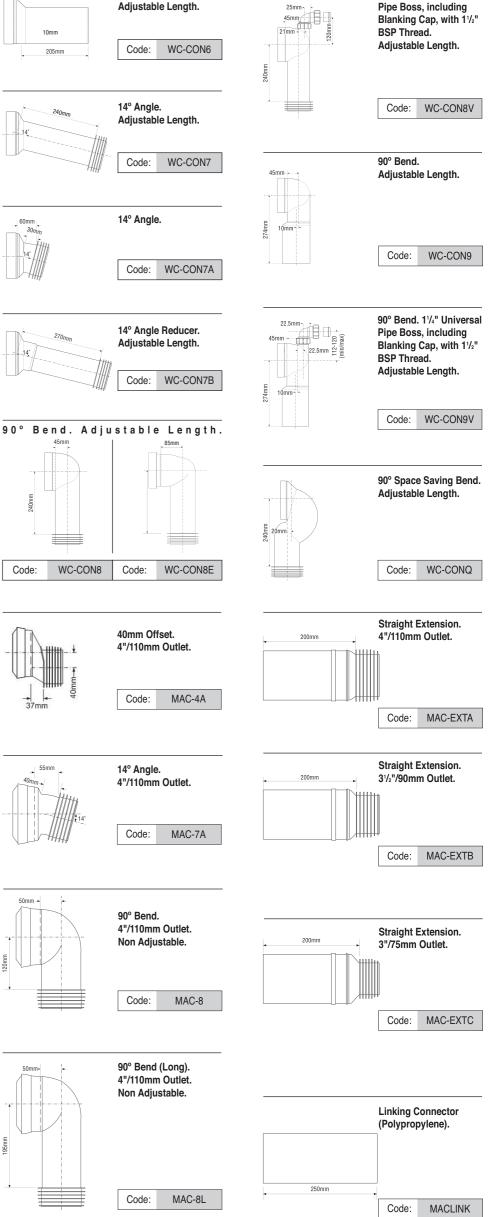
20mm Offset.

4"/110mm Outlet.

Straight.

25mm

→ | → 25mm



10mm Offset.

90° Bend. 11/4" Universal