

Industville Limited are a rapidly expanding company specialising in the manufacture of unique industrial vintage reproduction lighting and furniture.

Industville designs and creates its own range of unique, handcrafted products in addition to working closely with clients to produce bespoke lighting and furniture solutions. These have included a variety of distinguished retail, leisure and hospitality companies such as Jamie Oliver's Restaurants, Waterstones, Costa Coffee, Pizza Express, Ask Italian, Zizzi, Café Nero and Lush in addition to smaller scale interior projects and retail customers.

The strength of our company lies in the fact that, our products are available in large numbers and offer the look and feel of vintage, retro industrial lighting without the cost and time-constraints of searching for originals. Nevertheless, as all our products are hand finished by our skilled craftsmen in our dedicated factory, they retain an authentic and individual quality that holds true to the ethos and feel, unique to vintage industrial lighting and furniture.

Electrical Installation 5 Maintenance & Cleaning 5 Changing The Bulb 7 What You Will Need 9 Parts 11 Rewiring Holder 12 Installing Brackets 15 IP Ratings 17

This Instruction Booklet is designed to help you through each step of owning your new product, from installation to use.

Please read these instructions carefully before assembly to ensure safe and satisfactory operation of this product. Please retain these instructions for future use. Do not modify or alter any product before or after installation. This may render the product unsafe and void the warranty. Carefully unpack and examine the product for any damage. If you think there is a defect, do not use and contact our customer services on: +44(0) 20 7971 7871



Safety Information

- We always recommend installation by a qualified electrician.
- This product is produced in conformity with all relevant safety regulations.
- If in doubt about fitting this product, please always consult a qualified electrician.
- To reduce the risk of fire, electrical shock or personal injury, always turn off and unplug lamp and allow it to cool prior to replacing light bulb.
- Ensure the power is switched off from the mains before cleaning or carrying out any maintenance.
- Check existing wires hanging from junction box for wear or fraying before installing your new light.

- Don't attach your new light fixture wiring to any existing wiring that shows signs of wear and tear, including frays or burn marks as this may be a fire hazard and may also necessitate calling an electrician.
- Unless otherwise stated our products are only suitable for indoor use and must not be installed in areas where they may be subjected to high humidity or water. Please refer to Individual IP rating, further information can be found on the Industville website.
- Maintain a safe distance from lamp holder to surfaces, keeping a minimum 30mm distance from heated light source to shade.



Care Instructions

- Avoid the use of all polishers, cleaners and abrasives, as they will damage the handmade finish of your product.
- To remove dust or fingerprints wipe gently with a soft clean cloth.
- Ensure the power is switched off from the mains and allow to cool before cleaning or carrying out any maintenance on electrical products.
- Glass shades should be only washed in lukewarm water and dried thoroughly before refitting.
- When changing the bulb ensure that the power supply has been disconnected and the bulb has cooled down before replacing.



Assembly

Your Industville product may require a small amount of assembly.

Please refer to **www.industville.co.uk** for individual product assembly instructions.

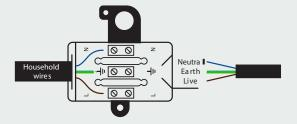
Industville User Manual available as downloadable PDF.



Electrical Installation

- 1. Always disconnect power and allow to cool before servicing or cleaning.
- 2. Ensure the electrical supply is switched off.
- Ensure that the electrical circuit to which this
 fitting is to be connected with has been installed
 and fused in accordance with current IEE wiring
 regulations, BS7671.
- 4. Products must also be installed in accordance with UK Building Regulations where applicable.
- Position the fitting where desired and confirm the method of fixing which will be required: wood screw for wood, or wood screw/wall plug for brick and masonry.
- Carefully identify the location of the mains supply cable and any other cables in the area in which you intend to fix the lamp in order to avoid damage or injury during installation.
- 7. Carefully support the holder during the following wiring/connection procedure.

8. Using the connector block supplied, carefully connect your lamp to the housing wiring as detailed in the following diagram:



- Carefully bind the terminal block and the cable either side with insulation tape (not supplied) ensuring that tape fully covers the cable beyond the point where the outer insulation has been stripped.
- 10. Install the mounting bracket using mounting screws (screws not provided).
- 11. Screw the threaded rod from the ceiling rose to the mounting bracket and secure into place.



Maintenance & Cleaning

Caution - Always disconnect power supply when servicing or cleaning.

- Use a clean dry soft cloth.
- Do not use abrasive cloths or polishes as this may cause damage to the product.
- · Glass shades should be only washed with in
- lukewarm water and dried thoroughly before refitting
- Wipe down any excess moisture with a dry cloth frequently to retain the protective lacquer.





Changing The Bulb


Caution - Always disconnect power supply when servicing or cleaning.

- Turn off the power supply.
- · Allow the bulb to cool down before touching it.
- Ensure you can safely reach the bulb by using a stepladder.
- Remove the existing bulb out of the socket, keep twisting anticlockwise until the bulb comes loose from the socket.
- Insert a replacement E27 bulbs lightly but firmly into the socket. Depending on the type, turn it clockwise until it locks into place or keeps twisting clockwise until it won't go any further.
- · Once the bulb is in, turn the power back on again and switch on the light.
- Safely dispose of the old bulb, taking extra care as the glass is fragile and sharp.
- Remember to check the wattage on the used bulb and replace it with a bulb of the same wattage.
- · Dispose of the bulb out of reach of children.
- · Do not put your finger in an exposed Light Socket.
- Check old wires hanging from junction box for wear and tear or fraying before
 installing your new light. Do not attach your new light fixture wiring to any old wiring
 that shows signs of wear, including frays or burn marks. This may be a hazard and may
 also require calling an electrician.



You Will Need













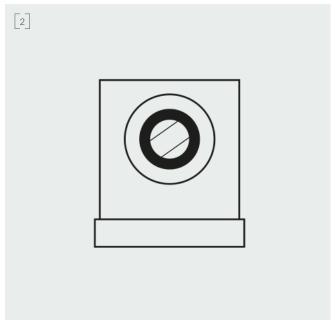
Please find the tools you will need detailed detailed in the table below. If you have any questions regarding this please contact the office on +44(0)20 7971 7871 or email support@industville.co.uk

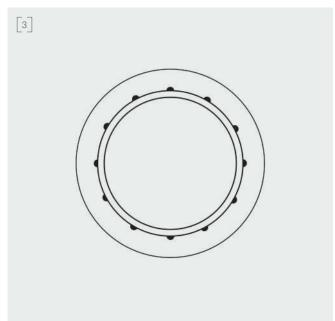
	TOOLS
1	Wire Cutter / Stripper
2	Flat Head Screw Driver
3	Pliers
4	Choc Block
5	Insulation tape
6	Mounting Screws

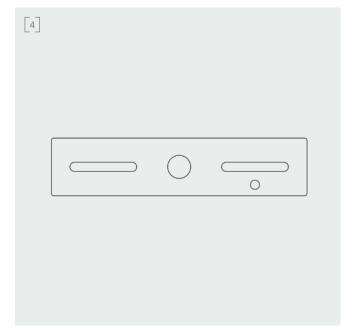


Parts









Listed below are parts that have been referenced throughout this manual. All included with your Industville purchase.

Please note: the designmay vary slightly. If any of the above items are missing or damaged please
contact contact the office on +44(0)20 7971 7871 or email support@industville.co.uk

	SHADE MATERIAL HOLDER OPTIONS			
1	Thread Screw			
2	Cord Grip / Grub Screw			
3	Plastic Ring			
4	Bracket			

Rewiring Holder













Warning! The following steps can only be carried out by a fully qualified electrician.


Important - Class I product MUST be earthed to be used with 3 core Cable Flex. Using a at screwdriver unlock the catch to remove the lamp holder from casing.

	INSTRUCTIONS
1	Your light fitting comes fully assembled to rewire please follow the steps below.
2	Unscrew the little black screw on the black grub screw.
3/4	Remove the black screw cap by unscrewing in an anti-clockwise direction.
5	Using a flat screwdriver unlock the catch to remove the lamp holder from casing.
6	This will release the holder in order for it to be removed, like the image shown.

Rewiring Holder














Warning! The following steps can only be carried out by a fully qualified electrician.

If you have any questions regarding this please contact the office on +44(0)20 7971 7871 or email support@industville.co.uk

	INSTRUCTIONS
7	Now remove the gold casing by unscrewing in anti-clockwise direction.
8/9	Disconnect the remaining wires on the respective ends of the phenolic holder, as shown.
10	Gently pull back the grub screw from the holder.
11	Gently pull through the discounted wires.
12	All the components should now be disassembled, cut the flex cable to its desired length, follow the steps in reverse to reassemble and rewire with your new flex cable.



Installing Brackets









Please follow the steps detailed in the table below. If you have any questions regarding this please contact the office on +44(0)20 7971 7871 or email support@industville.co.uk

STEPS

- 1 Remove side screws from the ceiling bracket using a cross Phillip Screw driver.
- 2 Attach the mounting bracket to the ceiling with mounting screws. (Not provided).
- 3 Make the connections as per the wirings instructions.
- 4 After tucking back, the wiring in the ceiling, Attach the ceiling canopy to mounting bracket with the help of mounting screws.





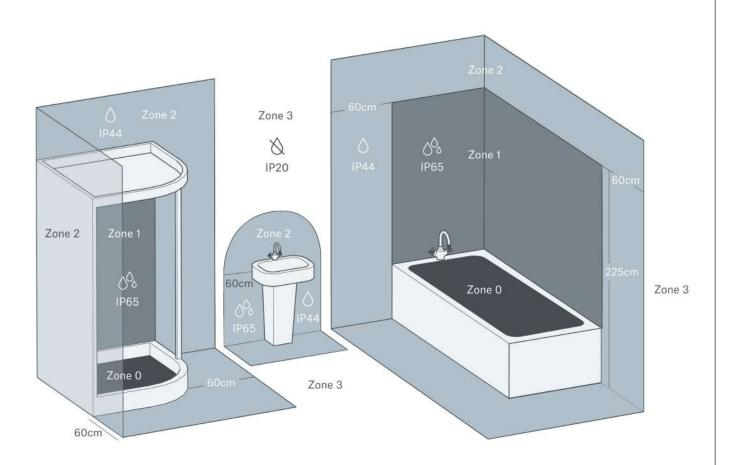
IP Ratings

All lights and fittings are measured on this feature known as an IP rating. Our wide range of lighting have different rating levels, dependant on how effective they are protected against exterior elements such as liquids or solid materials, this will dictate where your lights can be installed and how much moisture or external force it can safely encounter.

IP65 / Zone 1 – suitable for indoor, bathroom and outdoor installation – IP rated as "dust tight" and protected against water projected from a nozzle. Limited Ingress permitted.

IP44 / Zone 2 – suitable for indoor, and in zone 2 bathroom installations - IP rated as protected against solid objects over 1mm (tools, wires, and small wires) and protected against water sprayed from all directions. Limited Ingress permitted.

IP20 / Zone 3 – suitable for indoor and outside zone 2 bathroom installation - IP rated as protected against solid objects over 12mm, e.g. fingers but zero protection against liquids. No water Ingress permitted.



Pendants

Our range of pendant light fittings have been designed to emphasis the sharp lines, exposed hardware and raw sophistication indicative of the industrial style. Nevertheless, Industville endeavour to offer a variety of options to ensure the flexibility of the look to its clients

own individual projects. This can be utilised through our bespoke painting service alongside a variety of different finishes, holders, high quality fabric flex and light-bulbs to enable our customers to create a unique and personal light fitting to suit any space.

Brooklyn Outdoor & Bathroom 60 Bathroom 60 Orlando 74 Handcrafted 78 Retro 84 Bulkhead 92 Old Factory 100 Sleek 112

Specifications

- We meet all UK and EU lighting and safety regulations.
- Edison screw E27 lamp-holders are fitted as standard.
- All pendants are supplied complete with fitting this includes bulb holder, ceiling rose and 1m/39" of high quality black fabric flex (shade only option is available).
- Dimensions include any shades supplied complete with fitting.
- Code explanation to go here about the Holder code option

Please note: all our products are hand finished to ensure an authentic vintage look and therefore the may vary slightly from those shown in the images.

Brooklyn

These ceiling fittings are completely pre-wired and only require a small amount of assembly after connecting to the mains wiring:

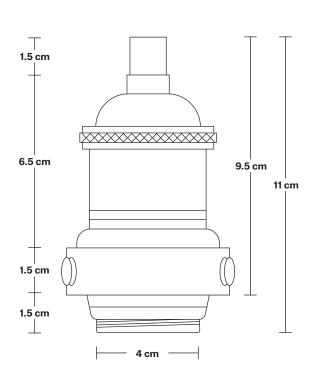
- Once the pendant holder is installed, unscrew the black ring.
- Hold the shade in place.
- Once in place, begin to screw the black ring.
- Once secure, it will hold the shade to the holder, your Brooklyn Pendant is now installed.

Bulb Holder 22 Cordset Holder 23 Chain Holder 24 Dome 25 Cone 30 Flat 32 Umbrella 34 Step 35 Giant Step 37 Giant Hat 38 Giant Bell 39 Giant Bowl 40 Rusty & Wire Cages 41

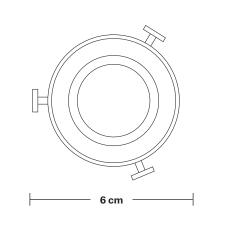
Brooklyn ES E27 Bulb Holder

Product Code: BR-BH

H: 11 cm x W: 6 cm x D: 6 cm





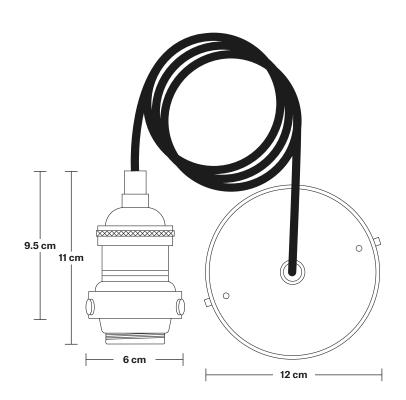


SPECIFICATIONS	INFORMATION	DIMENSIONS
We meet all UK and EU lighting and safety regulations.	Finishes: Brass, Pewter, Copper.	Bulb Holder Height: 11 cm / 4.3"
safety regulations.	Ready to be installed, installation required.	Bulb Holder Depth: 6 cm / 2.4"
Our products are hand finished to ensure an authentic vintage look and therefore the may vary slightly from those shown in the images.		
Bulb required: Standard screw (E27) fitting, max 40W.	_	
Weight: 0.25 kg	_	

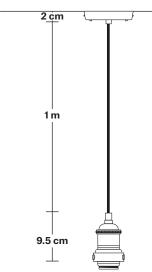
Brooklyn Cord Set ES E27 Bulb Holder

Product Code: BR-CS

H: 113 cm x W: 12 cm x D: 12 cm





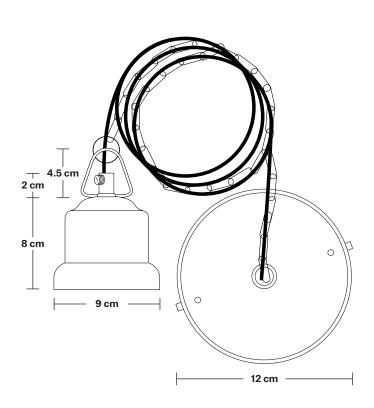


SPECIFICATIONS	INFORMATION	DIMENSIONS
We meet all UK and EU lighting and	Finishes: Brass, Pewter, Copper.	Bulb Holder Diameter: 6 cm / 2.5"
safety regulations.	Ready to be installed, installation required.	Bulb Holder Height: 11 cm / 4.3"
Our products are hand finished to ensure an authentic vintage look and therefore the may	Wall mount screws not included.	Ceiling Rose height: 12 cm / 4.9"
vary slightly from those shown in the images.	- Flex: 1m Black Round Fabric Flex.	Full Drop: 113 cm / 44.5"
Bulb required: Standard screw (E27) fitting, max 40W.	Ceiling rose: Pewter.	
Weight: 0.5 kg		_

Brooklyn Chain Cord Set ES E27 Bulb Holder

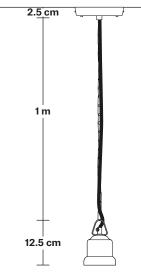
Product Code: BR-CS-CN

H: 115 cm x W: 12 cm x D: 12 cm



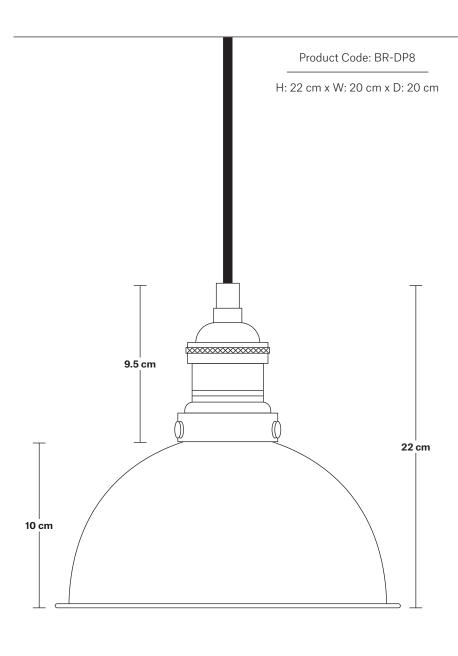
Weight: 0.5 kg



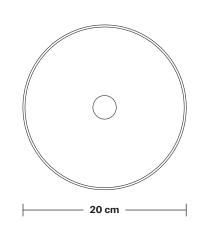


SPECIFICATIONS	INFORMATION	DIMENSIONS
We meet all UK and EU lighting and	Finishes: Pewter, Light Pewter.	Bulb Holder Diameter: 9 cm / 3.5"
safety regulations.	Ready to be installed, installation required.	Bulb Holder Height: 10 cm / 3.9"
Our products are hand finished to ensure an authentic vintage look and therefore the may vary slightly from those shown in the images.	Wall mount screws not included.	Ceiling Rose Diameter: 12 cm / 4.7"
	Flex: 1m Black Round Plastic Flex and 1m Chain.	Ceiling Rose Height: 2.5 cm / 1"
Bulb required: Standard screw (E27) fitting, max 40W.	Ceiling rose: Pewter, Light Pewter.	Full Drop: 115 cm / 45.3"

Brooklyn Dome Pendant - 8 Inch

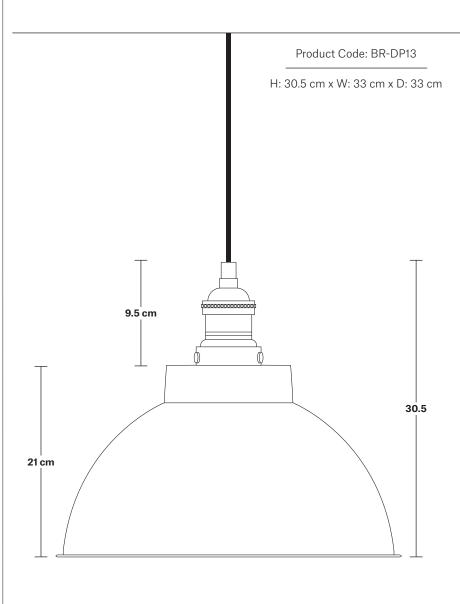




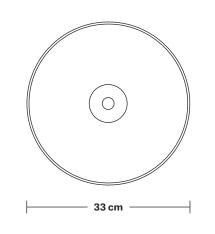


SPECIFICATIONS	INFORMATION	DIMENSIONS	
We meet all UK and EU lighting and safety regulations.	Finishes: Brass, Pewter, Copper, Copper & Pewter. Brass & Pewter.	Shade Diameter: 20 cm / 8"	
Safety regulations.	Pewter, Brass & Pewter.	- Shade Height: 10 cm / 4"	
Our products are hand finished to ensure an	Ready to be installed, installation required.	Lister Discreptor Core / 2.5"	
authentic vintage look and therefore the may vary slightly from those shown in the images.	Wall mount screws not included.	Holder Diameter: 6 cm / 2.5"	
Bulb required: Standard screw (E27) fitting,	Holders available: Brass, Pewter, Copper.	Holder Height: 11 cm / 4.3"	
max 40W.	Flex: 1m Black Round Fabric Flex.	— Ceiling Rose Diameter: 12 cm / 4.9"	
Shade weight: 0.4 kg Holder weight: 0.5 kg		Ceiling Rose Height: 2 cm / 0.8"	
Tiolder Weight: 0.4 kg	Ceiling rose: Pewter.	— Celling Nose Height. 2 Cm / 0.0	
Maximum weight: 0.9kg		_	

Brooklyn Dome Pendant - 13 Inch







SPECIFICATIONS INFORMATION DIMENSIONS

We meet all UK and EU lighting and safety regulations.

Our products are hand finished to ensure an authentic vintage look and therefore the may vary slightly from those shown in the images.

Bulb required: Standard screw (E27) fitting, max 40W.

Shade weight: 1.1kg | Holder weight: 0.5kg

Maximum weight: 1.6kg

Finishes: Brass, Pewter, Light Pewter, Copper, Copper & Pewter, Brass & Pewter.

Ready to be installed, installation required.

Wall mount screws not included.

Holders available: Brass, Pewter, Copper, Pewter Chain Holder, Light Pewter Chain Holder.

Flex: 1m Black Round Fabric Flex.

Ceiling Rose: Pewter.

Shade Diameter: 33 cm / 13"

Shade Height (no holder): 21 cm / 8.3"

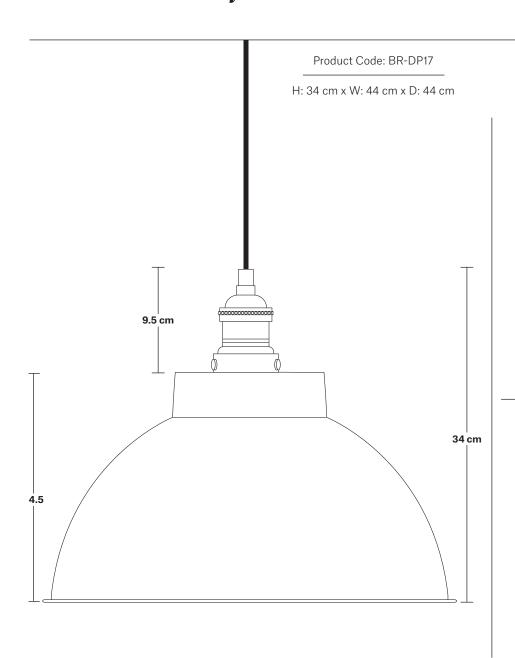
Holder Diameter: 6 cm / 2.5"

Holder Height: 11 cm / 4.3"

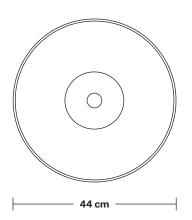
Ceiling Rose Diameter: 12 cm / 4.9"

Ceiling Rose Height: 2 cm / 0.8"

Brooklyn Dome Pendant - 17 Inch







SPECIFICATIONS INFORMATION DIMENSIONS

We meet all UK and EU lighting and safety regulations.

Our products are hand finished to ensure an authentic vintage look and therefore the may vary slightly from those shown in the images.

Bulb required: Standard screw (E27) fitting, max 40W.

Shade weight: 1.3 kg | Holder weight: 0.5 kg

Maximum weight: 1.8 kg

Finishes: Brass, Pewter, Copper & Pewter, Brass & Pewter.

Ready to be installed, installation required.

Wall mount screws not included.

Holders available: Brass, Pewter, Copper, Pewter Chain Holder.

Flex: 1m Black Round Fabric Flex.

Ceiling Rose: Pewter.

Shade Diameter: 44 cm / 17.3"

Shade Height (no holder): 24.5 cm / 9.6"

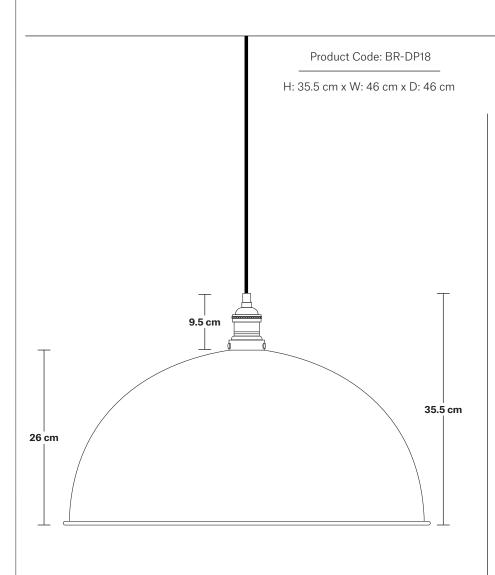
Holder Diameter: 6 cm / 2.5"

Holder Height: 11 cm / 4.3"

Ceiling Rose Diameter: 12 cm / 4.9"

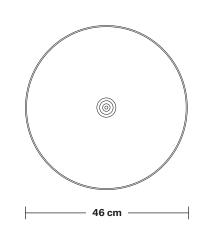
Ceiling Rose Height: $2\ cm\ /\ 0.8"$

Brooklyn Dome Pendant - 18 Inch



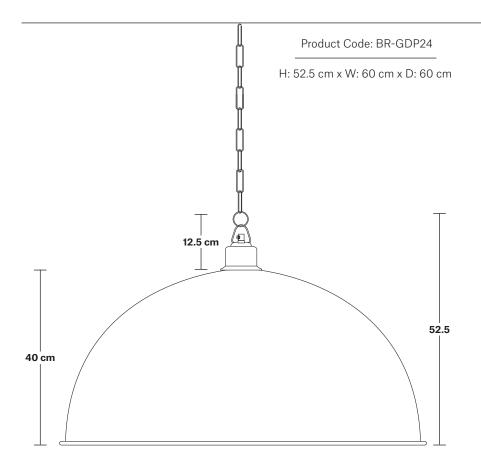
Maximum weight: 1.9 kg



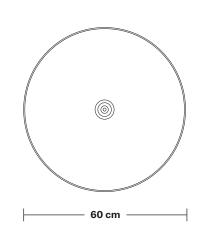


SPECIFICATIONS INFORMATION DIMENSIONS We meet all UK and EU lighting and Finishes: Pewter, Pewter & Copper. Shade Diameter: 46 cm /18" safety regulations. Ready to be installed, installation required. Shade Height (no holder): 26 cm / 10" Our products are hand finished to ensure an authentic vintage look and therefore the may Wall mount screws not included. Holder Diameter: 6 cm / 2.5" vary slightly from those shown in the images. Holders available: Brass, Pewter, Copper, Holder Height: 11 cm / 4.3" Bulb required: Standard screw (E27) fitting, Pewter Chain Holder. Ceiling Rose Diameter: 12 cm / 4.9" max 40W. Flex: 1m Black Round Fabric Flex. Shade weight: 1.4 kg Holder weight: 0.5 kg Ceiling Rose Height: 2 cm / 0.8" Ceiling rose: Pewter.

Brooklyn Dome Pendant - 24 Inch







SPECIFICATIONS INFORMATION DIMENSIONS

We meet all UK and EU lighting and safety regulations.

Our products are hand finished to ensure an authentic vintage look and therefore the may vary slightly from those shown in the images.

Bulb required: Standard screw (E27) fitting, max 40W.

Shade weight: 4.8 kg | Holder weight: 0.6 kg

Maximum weight: 5.4 kg

Finishes: Pewter, Pewter & Copper.

Ready to be installed, installation required.

Wall mount screws not included.

Flex: 1m Black Round Plastic Flex and 1m Chain.

Ceiling rose: Pewter.

Shade Diameter: 60 cm / 23.6"

Shade Height (no holder): 40 cm / 15.9"

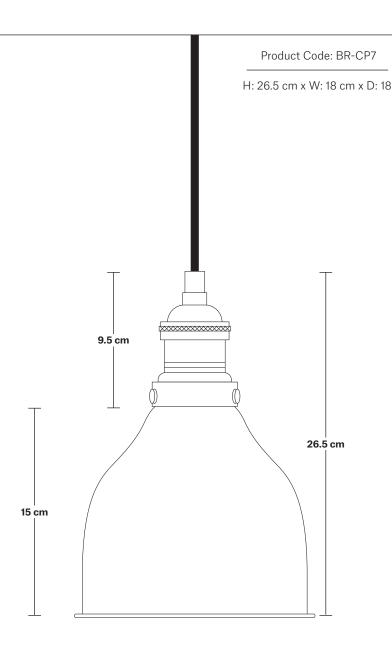
Holder Diameter: 9 cm / 3.6"

Holder Height: 10 cm / 4"

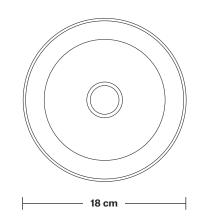
Ceiling Rose Diameter: 12 cm / 4.9"

Ceiling Rose Height: 2.5 cm / 1"

Brooklyn Cone Pendant - 7 Inch

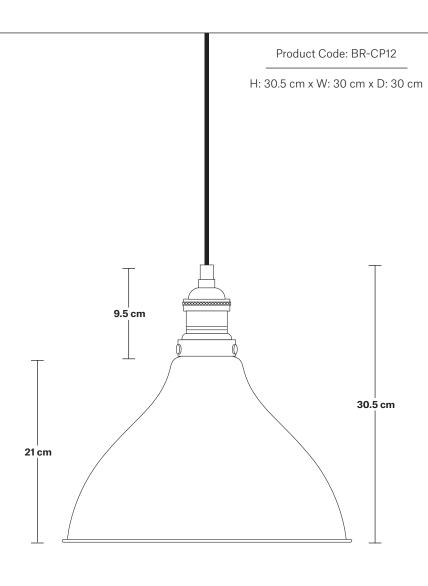




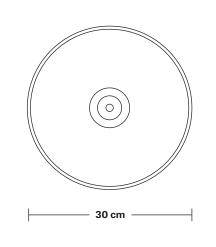


SPECIFICATIONS INFORMATION DIMENSIONS We meet all UK and EU lighting and Finishes: Brass, Pewter, Copper. Shade Diameter: 18 cm / 7" safety regulations. Ready to be installed, installation required. Shade Height (no holder): 15 cm / 6.1" Our products are hand finished to ensure an authentic vintage look and therefore the may Wall mount screws not included. Holder Diameter: 6 cm / 2.5" vary slightly from those shown in the images. Holders available: Brass, Pewter, Copper. Holder Height: 11 cm / 4.3" Bulb required: Standard screw (E27) fitting, Flex: 1m Black Round Fabric Flex. Ceiling Rose Diameter: 12 cm / 4.9" Ceiling Rose Height: 2 cm / 0.8" Shade weight: 0.35 kg | Holder weight: 0.5 kg Ceiling rose: Pewter. Maximum weight: 0.85 kg

Brooklyn Cone Pendant - 12 Inch







SPECIFICATIONS INFORMATION DIMENSIONS

We meet all UK and EU lighting and safety regulations.

Our products are hand finished to ensure an authentic vintage look and therefore the may vary slightly from those shown in the images.

Bulb required: Standard screw (E27) fitting, max 40W.

Shade weight: 0.85 kg | Holder weight: 0.5 kg

Maximum weight: 1.35 kg

Finishes: Brass, Pewter.

Ready to be installed, installation required.

Wall mount screws not included.

Holders available: Brass, Pewter, Pewter Chain

Flex: 1m Black Round Fabric Flex.

Ceiling rose: Pewter.

Chain flex: 1m Black Round plastic and 1m Chain.

Shade Diameter: 30 cm / 12"

Shade Height (no holder): 21 cm / 8.3"

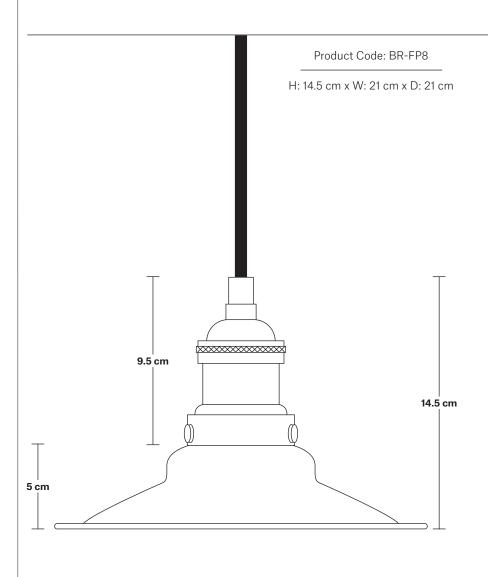
Holder Diameter: 6 cm / 2.5"

Holder Height: 11 cm / 4.3"

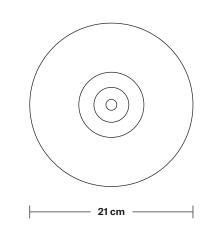
Ceiling Rose Diameter: 12 cm / 4.9"

Ceiling Rose Height: 2 cm / 0.8"

Brooklyn Flat Pendant - 8 Inch

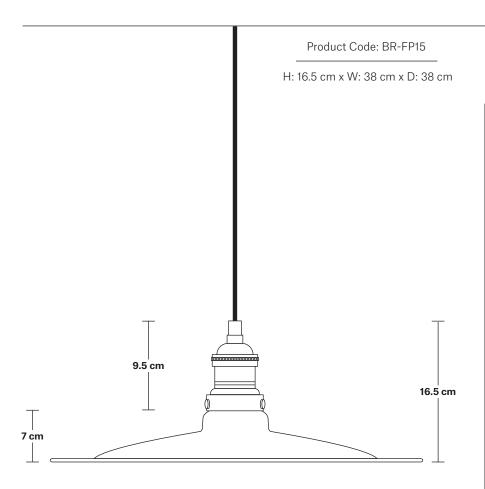




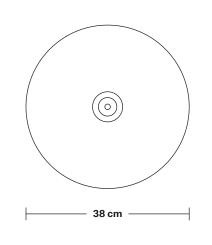


SPECIFICATIONS INFORMATION DIMENSIONS We meet all UK and EU lighting and Finishes: Brass, Pewter, Copper. Shade Diameter: 21 cm / 8.2" safety regulations. Ready to be installed, installation required. Shade Height (no holder): 5 cm / 2" Our products are hand finished to ensure an authentic vintage look and therefore the may Wall mount screws not included. Holder Diameter: 6 cm / 2.5" vary slightly from those shown in the images. Holders available: Brass, Pewter, Copper. Holder Height: 11 cm / 4.3" Bulb required: Standard screw (E27) fitting, Flex: 1m Black Round Fabric Flex. Ceiling Rose Diameter: 12 cm / 4.9" Ceiling Rose Height: 2 cm / 0.8" Shade weight: 0.3 kg | Holder weight: 0.5 kg Ceiling rose: Pewter. Maximum weight: 0.8 kg

Brooklyn Flat Pendant- 15 Inch







SPECIFICATIONS INFORMATION DIMENSIONS

We meet all UK and EU lighting and safety regulations.

Our products are hand finished to ensure an authentic vintage look and therefore the may vary slightly from those shown in the images.

Bulb required: Standard screw (E27) fitting, max 40W.

Shade weight: 0.9 kg | **Holder weight:** 0.5 kg

Maximum weight: 1.4 kg

Finishes: Brass, Pewter, Copper.

Ready to be installed, installation required.

Wall mount screws not included.

Holders available: Brass, Pewter, Copper and Pewter Chain Holder.

Flex: 1m Black Round Fabric Flex.

Chain flex: 1m Black Round plastic and 1m Chain.

Ceiling rose: Pewter.

Shade Diameter: 38 cm / 15"

Shade Height (no holder): 7 cm / 2.8"

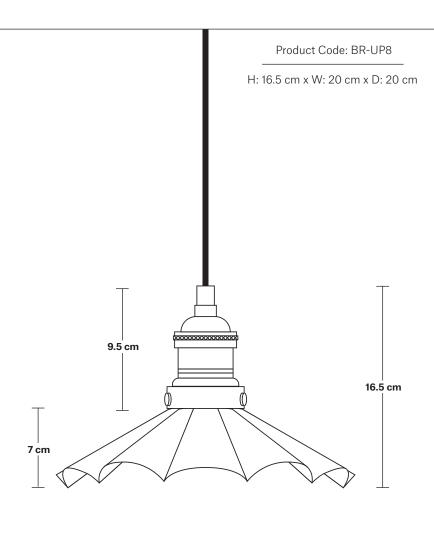
Holder Diameter: 6 cm / 2.5"

Holder Height: 11 cm / 4.3"

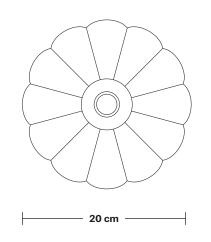
Ceiling Rose Diameter: 12 cm / 4.9"

Ceiling Rose Height: 2 cm / 0.8"

Brooklyn Umbrella Pendant - 8 Inch

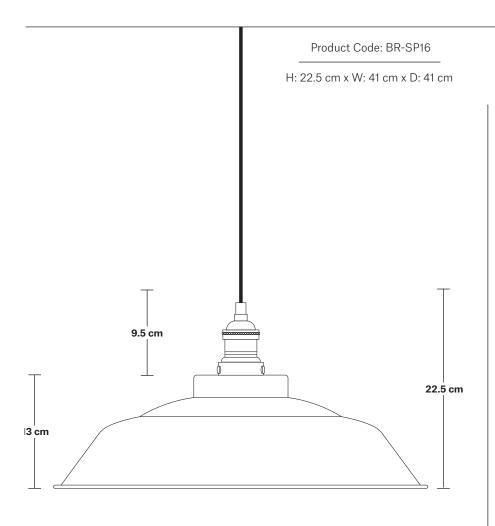




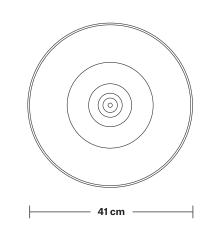


SPECIFICATIONS	INFORMATION	DIMENSIONS
We meet all UK and EU lighting and	Finishes: Brass, Pewter, Copper.	Shade Diameter: 20 cm / 8"
safety regulations.	Ready to be installed, installation required.	Shade Height: (no holder): 7 cm / 2.6"
Our products are hand finished to ensure an authentic vintage look and therefore the may	Wall mount screws not included.	Holder Diameter: 6 cm / 2.5"
vary slightly from those shown in the images.	Holders available: Brass, Pewter, Copper.	Holder Height: 11 cm / 4.3"
Bulb required: Standard screw (E27) fitting, max 40W.	Flex: 1m Black Round Fabric Flex.	Ceiling Rose Diameter: 12 cm / 4.9"
Shade weight: 0.2 kg Holder weight: 0.5 kg	Ceiling rose: Brass, Pewter, Copper.	Ceiling Rose Height: 2 cm / 0.8"
Maximum weight: 0.7 kg	1	

Brooklyn Step Pendant - 16 Inch







SPECIFICATIONS INFORMATION DIMENSIONS

We meet all UK and EU lighting and safety regulations.

Our products are hand finished to ensure an authentic vintage look and therefore the may vary slightly from those shown in the images.

Bulb required: Standard screw (E27) fitting, max 40W.

Shade weight: 1.2 kg | Holder weight: 0.5 kg

Maximum weight: 1.7 kg

Finishes: Brass, Pewter, Light Pewter.

Ready to be installed, installation required.

Wall mount screws not included.

Holders available: Brass, Pewter, Copper, Pewter Chain Holder, Light Pewter Chain Holder.

Flex: 1m Black Round Fabric Flex.

Chain flex: 1m Black Round plastic and 1m Chain.

Ceiling rose: Pewter.

Shade Diameter: 41 cm / 16"

Shade Height (no holder): 13 cm / 5.1"

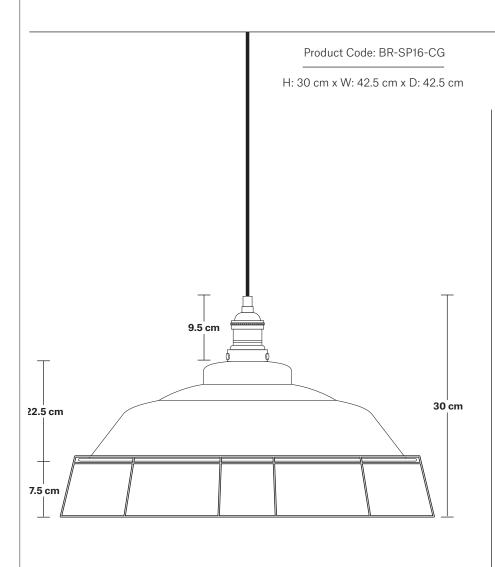
Holder Diameter: 6 cm / 2.5"

Holder Height: 11 cm / 4.3"

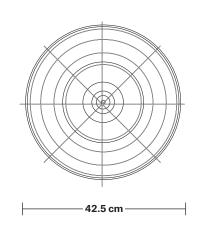
Ceiling Rose Diameter: 12 cm / 4.9"

Ceiling Rose Height: 2 cm / 0.8"

Brooklyn Step Pendant - 16 Inch - With Cage







SPECIFICATIONS INFORMATION DIMENSIONS

We meet all UK and EU lighting and safety regulations.

Our products are hand finished to ensure an authentic vintage look and therefore the may vary slightly from those shown in the images.

Bulb required: Standard screw (E27) fitting, max 40W.

Shade weight: 1.2 kg | Holder weight: 0.5 kg

Cage weight: 0.4 kg Max weight: 2.1 kg

Finishes: Brass, Pewter, Light Pewter.

Ready to be installed, installation required.

Wall mount screws not included.

Holders available: Brass, Pewter, Copper, Pewter Chain Holder, Light Pewter Chain Holder.

Flex: 1m Black Round Fabric Flex.

Chain flex: 1m Black Round plastic and 1m Chain.

Ceiling rose: Pewter.

Shade Diameter: 41 cm / 16"

Shade height (no holder): 13 cm / 5.1"

Holder Diameter: 6 cm / 2.5"

Holder Height: 11 cm / 4.3"

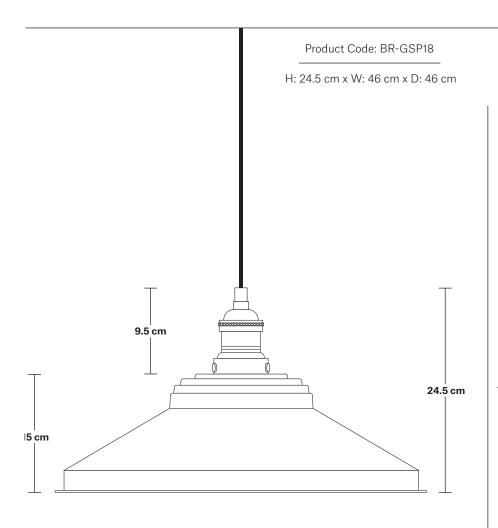
Ceiling Rose Diameter: 12 cm / 4.9"

Ceiling Rose Height: 2 cm / 0.8"

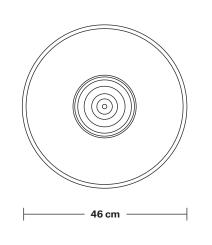
Cage Diameter: 42.5 cm / 16.8"

Cage Height: 7.5 cm / 3"

Brooklyn Giant Step Pendant - 18 Inch







SPECIFICATIONS INFORMATION DIMENSIONS

We meet all UK and EU lighting and safety regulations.

Our products are hand finished to ensure an authentic vintage look and therefore the may vary slightly from those shown in the images.

Bulb required: Standard screw (E27) fitting, max 40W.

Shade weight: 1.4 kg | Holder weight: 0.5 kg

Maximum weight: 1.9 kg

Finishes: Brass, Pewter.

Ready to be installed, installation required.

Wall mount screws not included.

Holders available: Brass, Pewter, Copper, Pewter Chain Holder.

Flex: 1m Black Round Fabric Flex.

Chain flex: 1m Black Round plastic and 1m Chain.

Ceiling rose: Pewter.

Shade Diameter: 46 cm / 18"

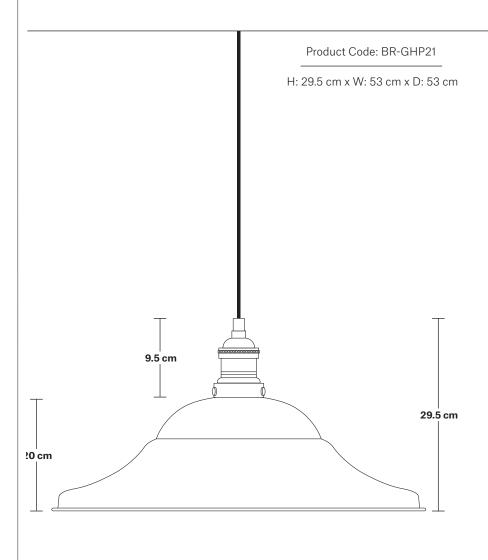
Shade Height (no holder): 15 cm / 6"

Holder Diameter: 6 cm / 2.5"

Holder Height: 11 cm / 4.3"

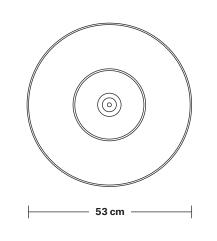
Ceiling Rose Diameter: 12 cm / 4.9"

Brooklyn Giant Hat Pendant - 21 Inch



Maximum weight: 2.3 kg

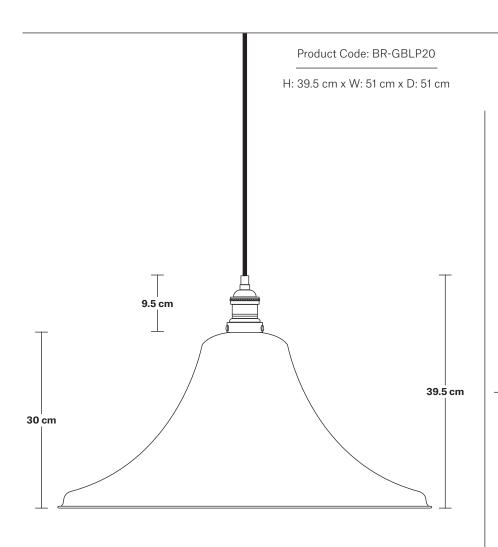




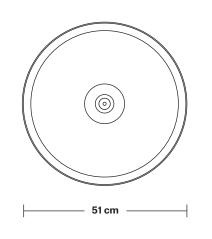
SPECIFICATIONS INFORMATION DIMENSIONS We meet all UK and EU lighting and Finishes: Brass, Pewter. Shade Diameter: 53 cm / 21" safety regulations. Ready to be installed, installation required. Shade Height (no holder): 20 cm / 7.9" Our products are hand finished to ensure an authentic vintage look and therefore the may Wall mount screws not included. Holder Diameter: 6 cm / 2.5" vary slightly from those shown in the images. Holders available: Brass, Pewter, Copper, Holder Height: 11 cm / 4.3" Bulb required: Standard screw (E27) fitting, Pewter Chain Holder Ceiling Rose Diameter: 12 cm / 4.9" max 40W. Flex: 1m Black Round Fabric Flex. Shade weight: 1.8 kg Holder weight: 0.5 kg Ceiling Rose Height: 2 cm / 0.8" Chain flex: 1m Black Round plastic and 1m Chain.

Ceiling rose: Pewter.

Brooklyn Giant Bell Pendant - 20 Inch







SPECIFICATIONS INFORMATION DIMENSIONS

We meet all UK and EU lighting and safety regulations.

Our products are hand finished to ensure an authentic vintage look and therefore the may vary slightly from those shown in the images.

Bulb required: Standard screw (E27) fitting, max 40W.

Shade weight: 1.8kg | Holder weight: 0.5 kg

Maximum weight: 2.3 kg

Finishes: Brass, Pewter.

Ready to be installed, installation required.

Wall mount screws not included.

Holders available: Brass, Pewter, Pewter Chain Holder.

Flex: 1m Black Round Fabric Flex.

Chain flex: 1m Black Round plastic and 1m Chain.

Ceiling rose: Pewter.

Shade Diameter: 51 cm / 20"

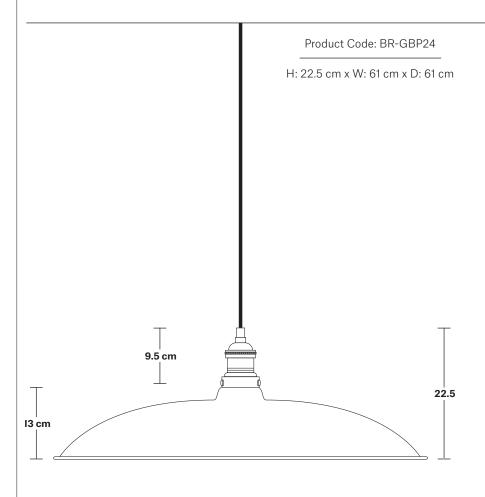
Shade Height (no holder): 30 cm / 11.8"

Holder Diameter: 6 cm / 2.5"

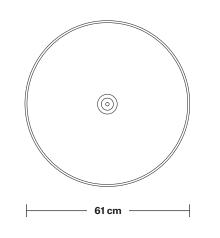
Holder Height: 11 cm / 4.3"

Ceiling Rose Diameter: 12 cm / 4.9"

Brooklyn Giant Bowl Pendant - 24 Inch

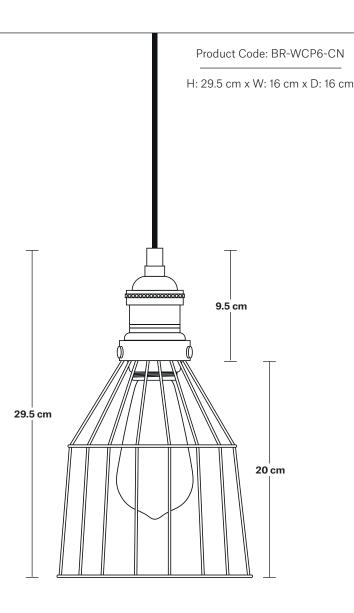




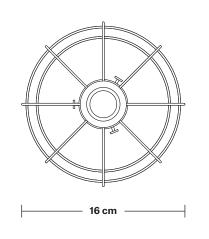


SPECIFICATIONS	INFORMATION	DIMENSIONS
We meet all UK and EU lighting and	Finishes: Pewter.	Shade Diameter: 61 cm / 24"
safety regulations.	Ready to be installed, installation required.	Shade Height (no holder): 13 cm / 5.3"
Our products are hand finished to ensure an authentic vintage look and therefore the may	Wall mount screws not included.	Holder Diameter: 6 cm / 2.5"
vary slightly from those shown in the images. Bulb required: Standard screw (E27) fitting, max 40W.	Holders available: Brass, Pewter, Copper.	Holder Height: 11 cm / 4.3"
	Flex: 1m Black Round Fabric Flex.	Ceiling Rose Diameter: 12 cm / 4.9"
Shade weight: 2 kg Holder weight: 0.5 kg	Chain flex: 1m Black Round plastic and 1m Chain.	Ceiling Rose Height: 2 cm / 0.8"
Maximum weight: 2.5 kg	Ceiling rose: Pewter.	

Brooklyn Cage Pendant - 6 Inch - Cone

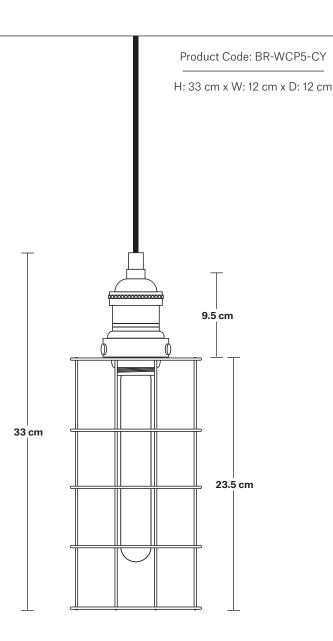




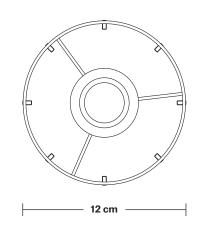


SPECIFICATIONS INFORMATION DIMENSIONS We meet all UK and EU lighting and Finishes: Rusty, Pewter. Shade Diameter: 16 cm / 6.3" safety regulations. Shade Height (no holder): $20 \text{ cm} / 7.8^{\prime\prime}$ Ready to be installed, installation required. Our products are hand finished to ensure an authentic vintage look and therefore the may Wall mount screws not included. Holder Diameter: 6 cm / 2.5" vary slightly from those shown in the images. Holders available: Brass, Pewter, Copper. Holder Height: 11 cm / 4.3" Bulb required: Standard screw (E27) fitting, Flex: 1m Black Round Fabric Flex. Ceiling rose Diameter: 12 cm / 4.9" Ceiling rose Height: 2 cm / 0.8" Shade weight: 0.24 kg | Holder weight: 0.5 kg Ceiling rose: Pewter. Maximum weight: 0.74 kg

Brooklyn Cage Pendant - 5 Inch - Cylinder







SPECIFICATIONS INFORMATION DIMENSIONS

We meet all UK and EU lighting and safety regulations.

Our products are hand finished to ensure an authentic vintage look and therefore the may vary slightly from those shown in the images.

Bulb required: Standard screw (E27) fitting, max 40W.

Shade weight: 0.28 kg | Holder weight: 0.5 kg

Maximum weight: 0.78 kg

Finishes: Rusty, Pewter.

Ready to be installed, installation required.

Wall mount screws not included.

Holders available: Brass, Pewter, Copper.

Flex: 1m Black Round Fabric Flex.

Ceiling rose: Pewter.

Shade Diameter: 12 cm / 5"

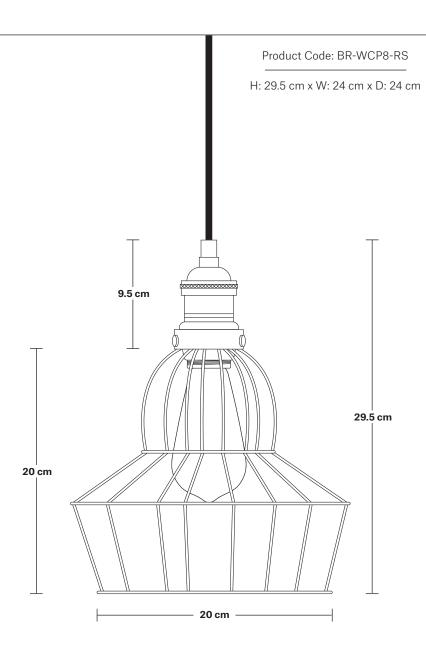
Shade Height (no holder): $23.5 \ \text{cm} \ / \ 9"$

Holder Diameter: 6 cm / 2.5"

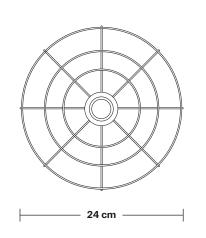
Holder Height: 11 cm / 4.3"

Ceiling Rose Diameter: 12 cm / 4.9"

Brooklyn Cage Pendant - 8 Inch - Rose







SPECIFICATIONS INFORMATION DIMENSIONS

We meet all UK and EU lighting and safety regulations.

Our products are hand finished to ensure an authentic vintage look and therefore the may vary slightly from those shown in the images.

Bulb required: Standard screw (E27) fitting, max 40W.

Shade weight: 0.17 kg | Holder weight: 0.5 kg

Maximum weight: 0.67 kg

Finishes: Rusty, Pewter.

Ready to be installed, installation required.

Wall mount screws not included.

Holders available: Brass, Pewter, Copper.

Flex: 1m Black Round Fabric Flex.

Ceiling rose: Pewter.

Shade Diameter: 24 cm / 9.5"

Shade Height (no holder): 20 cm / 7.8"

Holder Diameter: 6 cm / 2.5"

Holder Height: 11 cm / 4.3"

Ceiling Rose Diameter: 12 cm / 4.9"

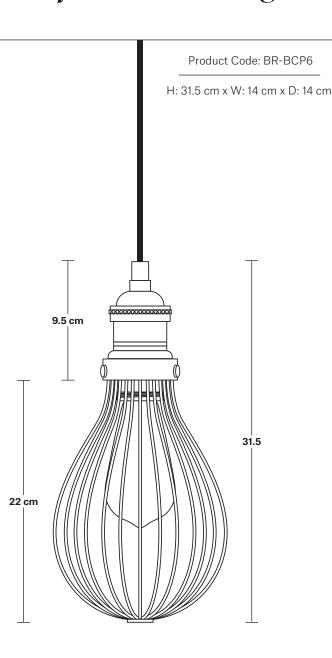
Brooklyn

These ceiling fittings are completely pre-wired and only require a small amount of assembly after connecting to the mains wiring:

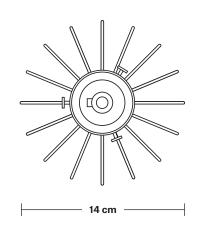
- Once the pendant/ wall holder is installed, unscrew the three small screws on the holder.
- Install the bulb.
- Hold the cage shade in place onto the holder and begin to re-screw the three small screws.
- Once secure it will hold the shade to the holder, your Orlando Balloon Cage is now installed.

Balloon 46

Brooklyn Balloon Cage Pendant - 6 Inch







Ceiling Rose Diameter: 12 cm / 4.9"

Ceiling Rose Height: 2 cm / 0.8"

SPECIFICATIONS INFORMATION DIMENSIONS Finishes: Pewter, Copper. We meet all UK and EU lighting and Shade Diameter: 14 cm / 5.5" safety regulations. Ready to be installed, installation required. Shade Height (no holder): 22 cm / 8.6" Our products are hand finished to ensure an authentic vintage look and therefore the may Wall mount screws not included. Holder Diameter: 6 cm / 2.5" vary slightly from those shown in the images. Holders available: Brass, Pewter, Copper. Holder Height: 11 cm / 4.3" Bulb required: Standard screw (E27) fitting,

Flex: 1m Black Round Fabric Flex.

Ceiling rose: Pewter.

Shade weight: 0.25 kg | Holder weight: 0.5 kg

Maximum weight: 0.75 kg



Brooklyn

These ceiling fittings are completely pre-wired and only require a small amount of assembly after connecting to the mains wiring:

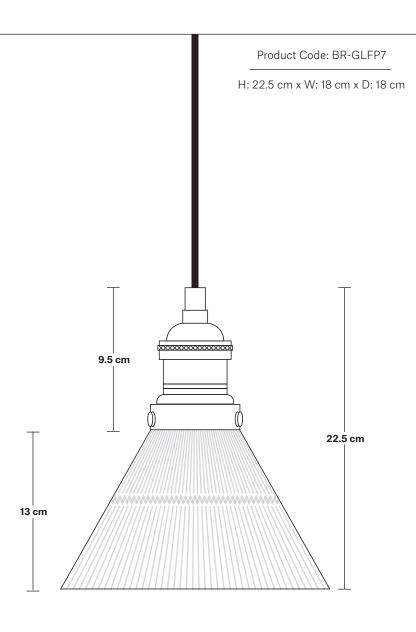
Caution - Fragile item, extra care needed when installing.

- Once the holder is installed, unscrew the screws from the holder.

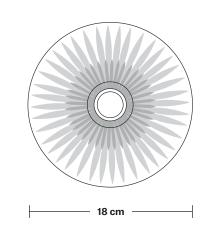
- Hold the glass shade into place.
- Once in place begin to screw the screws back into the holder just enough to hold the shade, taking extra care not to screw too tightly into the glass.
- Once secure, it will hold the shade to the holder, your Brooklyn Glass Pendant is now installed.

Glass Funnel – 7 Inch 50 Glass Dome – 8 Inch 51

Brooklyn Glass Funnel Pendant - 7 Inch



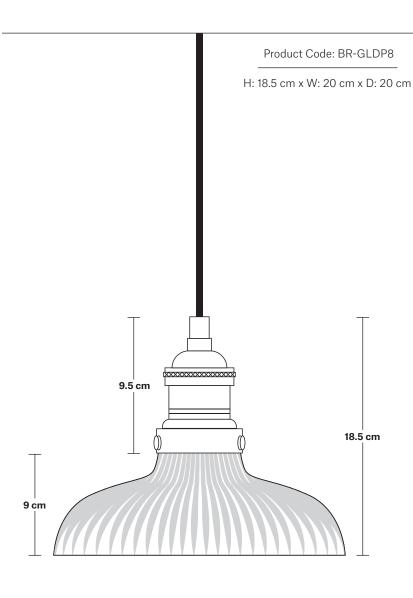




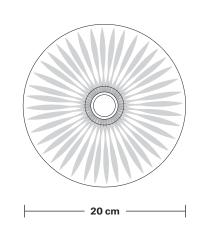
SPECIFICATIONS INFORMATION DIMENSIONS meet all UK and EU lighting and Shade Diameter: 18 cm / 7" Finishes: Glass. ty regulations. Ready to be installed, installation required. Shade Height (no holder): 13 cm / 5.3" products are hand finished to ensure an nentic vintage look and therefore the may Wall mount screws not included. Holder Diameter: 6 cm / 2.5" slightly from those shown in the images. Holders available: Brass, Pewter, Copper. Holder Height: 11 cm / 4.3" b required: Standard screw (E27) fitting, Flex: 1m Black Round Fabric Flex. Ceiling Rose Diameter: 12 cm / 4.9" Ceiling Rose Height: 2 cm / 0.8" ide weight: 0.6 kg Holder weight: 0.5 kg Ceiling rose: Pewter.

cimum weight: 1.1 kg

Brooklyn Glass Dome Pendant - 8 Inch







SPECIFICATIONS	INFORMATION	DIMENSIONS
meet all UK and EU lighting and	Finishes: Glass.	Shade Diameter: 20 cm / 8"
ety regulations.	Ready to be installed, installation required.	Shade Height (no holder): 9 cm / 3.5"
r products are hand finished to ensure an hentic vintage look and therefore the may	Wall mount screws not included.	Holder Diameter: 6 cm / 2.5"
y slightly from those shown in the images. Ilb required: Standard screw (E27) fitting, x 40W.	Holders available: Brass, Pewter, Copper.	Holder Height: 11 cm / 4.3"
	Flex: 1m Black Round Fabric Flex.	Ceiling Rose Diameter: 12 cm / 4.9"
ade weight: 0.8 kg Holder weight: 0.58 kg	Ceiling rose: Pewter.	Ceiling Rose Height: 2 cm / 0.8"

51

Brooklyn

These ceiling fittings are completely pre-wired and only require a small amount of assembly after connecting to the mains wiring:

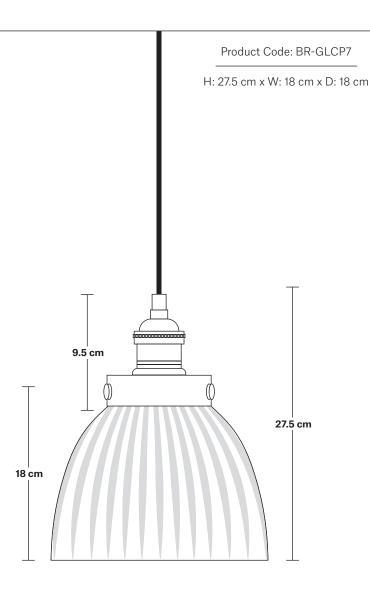
Caution - Fragile item, extra care needed when installing.

- Once the holder is installed, unscrew the screws from the holder.

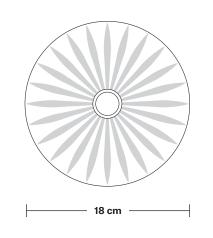
- Hold the glass shade into place.
- Once in place begin to screw the screws back into the holder just enough to hold the shade, taking extra care not to screw too tightly into the glass.
- Once secure, it will hold the shade to the holder, your Brooklyn Glass Pendant is now installed.

Glass Cone - 7 Inch 54
Glass Dome - 12 Inch 55

Brooklyn Glass Cone Pendant - 7 Inch

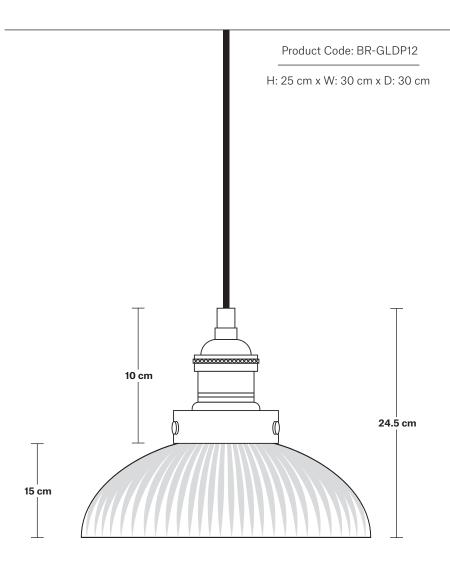




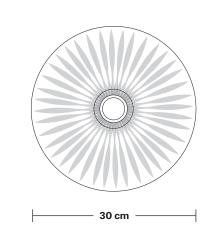


SPECIFICATIONS	INFORMATION	DIMENSIONS
We meet all UK and EU lighting and	Finishes: Glass.	Shade Diameter: 18 cm / 7"
Our products are hand finished to ensure an authentic vintage look and therefore the may	Ready to be installed, installation required.	Shade Height (no holder): 18 cm / 7"
	Wall mount screws not included.	Holder Diameter: 7 cm / 2.7"
vary slightly from those shown in the images. Bulb required: Standard screw (E27) fitting, max 40W.	Holders available: Brass, Pewter, Copper.	Holder Height: 10 cm / 3.9"
	Flex: 1m Black Round Fabric Flex.	Ceiling Rose Diameter: 12 cm / 4.9"
Shade weight: 0.8 kg Holder weight: 0.58 kg	Ceiling rose: Pewter.	Ceiling Rose Height: 2 cm / 0.8"
Maximum weight: 1.38 kg	1 -	<u> </u>

Brooklyn Glass Dome Pendant - 12 Inch







SPECIFICATIONS INFORMATION DIMENSIONS We meet all UK and EU lighting and Finishes: Glass. Shade Diameter: 30 cm / 11.7" safety regulations.

Our products are hand finished to ensure an authentic vintage look and therefore the may vary slightly from those shown in the images.

Bulb required: Standard screw (E27) fitting,

Shade weight: 0.65 kg | Holder weight: 0.5 kg

Maximum weight: 1.15 kg

Ready to be installed, installation required.

Wall mount screws not included.

Holders available: Brass, Pewter, Copper.

Flex: 1m Black Round Fabric Flex.

Ceiling rose: Pewter.

Shade Height (no holder): 15 cm / 5.9"

Holder Diameter: 7 cm / 2.9"

Holder Height: 10 cm / 4.1"

Ceiling Rose Diameter: 12 cm / 4.9"

Brooklyn

These ceiling fittings are completely pre-wired and only require a small amount of assembly after connecting to the mains wiring:

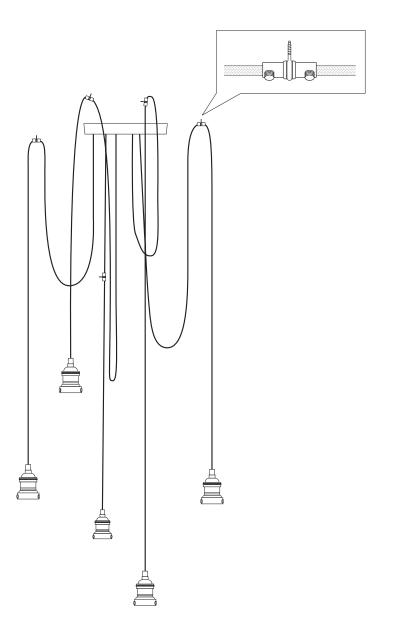
- Clearly mark out the location of each arm of the pendant.
- Attach a ribbed anchor (not provided) to each hook on the pendant light.
- Once attached, hammer these hooks and anchors into the desired location, taking extra care not to use too much force.

- Once secure, install the bulbs. Your 5 Wire Pendant is now installed.
- Please Note: Take extra care when installing on plasterboard, the thickness of the plasterboard and weight of the products being installed need to be considered. You will need to use a support backing/wooden support frame behind the plasterboard. We always advise consulting a qualified electrician/contractor when installing our fittings.

5 Wire 58 5 Wire - Inc Shades 59

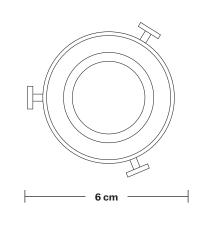
Brooklyn 5 Wire Pendant

Product Code: BR-5WP



Weight: 2.5 kg

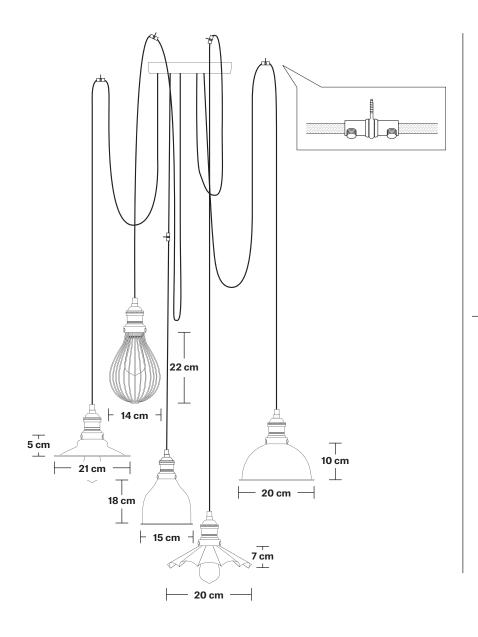




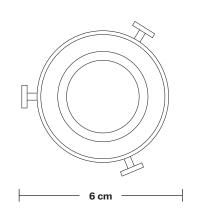
SPECIFICATIONS INFORMATION DIMENSIONS We meet all UK and EU lighting and Finishes: Brass, Pewter, Copper. Holder Diameter: 6 cm / 2.5" safety regulations. Holder Height: 11 cm / 4.3" Ready to be installed, installation required. Our products are hand finished to ensure an authentic vintage look and therefore the may Wall mount screws not included. Ceiling Rose Diameter: 12 cm / 4.9" vary slightly from those shown in the images. Holders available: Brass, Pewter, Copper. Ceiling Rose Height: 2 cm / 0.8" Bulb required: Standard screw (E27) fitting, max 40W. Ceiling rose: Pewter.

Brooklyn 5 Wire Pendant - Including Shades

Product Code: BR-5WP-MSO







DIMENSIONS SPECIFICATIONS INFORMATION We meet all UK and EU lighting and Finishes: Brass, Pewter, Copper. Holder Diameter: 6 cm / 2.4" safety regulations.

Our products are hand finished to ensure an authentic vintage look and therefore the may vary slightly from those shown in the images.

Bulb required: Standard screw (E27) fitting, max 40W.

Weight: 4 kg

Ready to be installed, installation required.

Wall mount screws not included.

Holders available: Brass, Pewter, Copper

Ceiling rose: Pewter.

Holder Height: 11 cm / 4.3"

Ceiling Rose Diameter: 20.5 cm / 8.1"

Brooklyn Outdoor & Bathroom

These ceiling fittings are completely pre-wired and only require a small amount of assembly after connecting to the mains wiring:

Once the pendant holder is installed, unscrew the black ring.

- Hold the shade in place onto the holder.
- After holding the shade in its place, place the threaded metal ring beneath the shade (if you don't want to have a shade, simply screw the threaded metal ring directly on the holder).

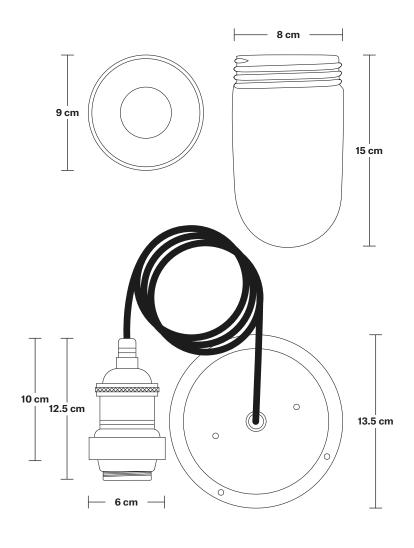
- Once in place, begin to screw the black ring.
- Once secure, it will hold the shade and the threaded metal ring to the holder.
- Once in place, install the bulb.
- After installing the bulb, screw in the glass cover.
- Ensure the rubber seal is intact and firmly attached to the glass.
- Once secure, your Brooklyn Outdoor Pendant is now installed.

Cordset - Tube 62
Cordset - Globe 63
Tube Glass 64
Globe Glass 65
Dome 66
Step 70
Giant Step 71
Giant Hat 72
Giant Bell 73

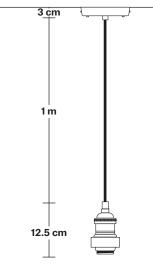
Brooklyn Outdoor & Bathroom Cord Set ES E27 Bulb Holder - Tube Glass

Product Code: BR-IP65-CS

H: 115.5 cm x W: 13.5 cm x D: 13.5 cm





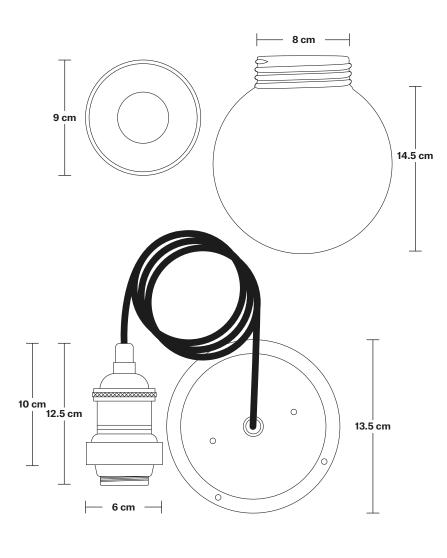


SPECIFICATIONS	INFORMATION	DIMENSIONS
We meet all UK and EU lighting and	Finishes: Brass, Pewter, Copper.	Bulb Holder Diameter: 6 cm / 2.5"
safety regulations.	Ready to be installed, installation required.	Bulb Holder Height: 12.5 cm / 4.3"
Dur products are hand finished to ensure an outhentic vintage look and therefore the may	Wall mount screws not included.	Ceiling Rose Diameter: 13.5 cm / 5.3"
vary slightly from those shown in the images.	- IP rating: IP65 with Tube glass.	Ceiling Rose Height: 3 cm / 1.2"
Bulb required: Standard screw (E27) fitting, nax 40W.		Full Drop: 115.5 cm / 45.5"
Weiaht: 0.8 ka	-	

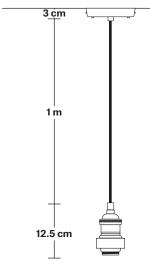
Brooklyn Outdoor & Bathroom Cord Set ES E27 Bulb Holder - Globe Glass

Product Code: BR-IP65-CS

H: 115.5 cm x W: 15 cm x D: 15 cm





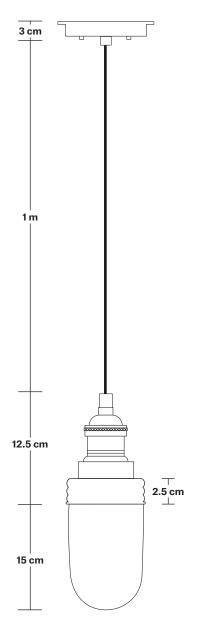


SPECIFICATIONS	INFORMATION	DIMENSIONS
We meet all UK and EU lighting and	Finishes: Brass, Pewter, Copper.	Bulb Holder Diameter: 6 cm / 2.5"
safety regulations.	Ready to be installed, installation required.	Bulb Holder Height: 12.5 cm / 4.3"
Our products are hand finished to ensure an authentic vintage look and therefore the may vary slightly from those shown in the images. Bulb required: Standard screw (E27) fitting, max 40W.	Wall mount screws not included.	Ceiling Rose Diameter: 13.5 cm / 5.3"
	- IP rating: IP65 with Globe glass.	Ceiling Rose Height: 3 cm / 1.2"
		Full Drop: 115.5 cm / 45.5"
Weight: 0.8 kg	_	

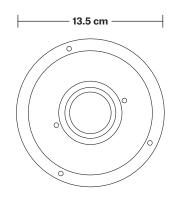
Brooklyn Outdoor & Bathroom Pendant - Tube Glass

Product Code: BR-IP65-P

H: 130 cm x W: 13.5 cm x D: 13.5 cm







SPECIFICATIONS INFORMATION DIMENSIONS

We meet all UK and EU lighting and safety regulations.

Our products are hand finished to ensure an authentic vintage look and therefore the may vary slightly from those shown in the images.

Bulb required: Standard screw (E27) fitting, max 40W.

Weight: 1.04 kg

Finishes: Brass, Pewter, Copper.

Ready to be installed, installation required.

Wall mount screws not included.

IP rating: IP65 with Tube glass.

Bulb Holder Diameter: 6 cm / 2.5"

Bulb Holder Height: 12.5 cm / 4.3"

Ceiling Rose Diameter: 13.5 cm / 5.3"

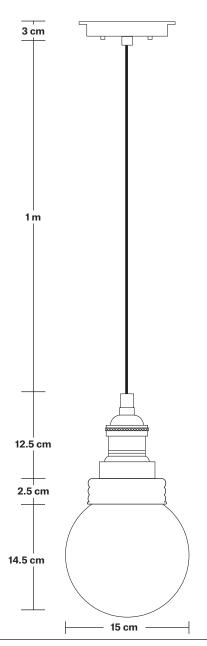
Ceiling Rose Height: 3 cm / 1.2"

Full Drop: 130 cm / 51"

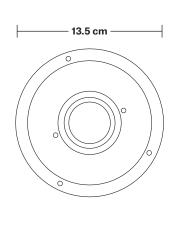
Brooklyn Outdoor & Bathroom Pendant -Globe Glass

Product Code: BR-IP65-P-GLG

H: 130 cm x W: 15 cm x D: 15 cm







SPECIFICATIONS INFORMATION DIMENSIONS

We meet all UK and EU lighting and safety regulations.

Our products are hand finished to ensure an authentic vintage look and therefore the may vary slightly from those shown in the images.

Bulb required: Standard screw (E27) fitting, max 40W.

Weight: 1.04 kg

Finishes: Brass, Pewter, Copper.

Ready to be installed, installation required.

Wall mount screws not included.

IP rating: IP65 with Globe glass.

Bulb Holder Diameter: 6 cm / 2.5"

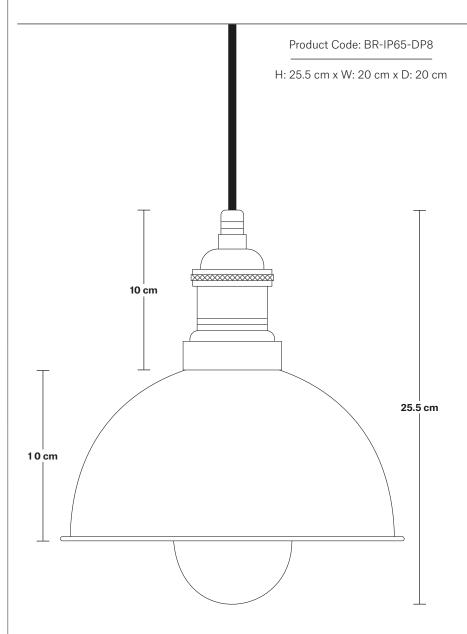
Bulb Holder Height: 12.5 cm / 4.3"

Ceiling Rose Diameter: 13.5 cm / 5.3"

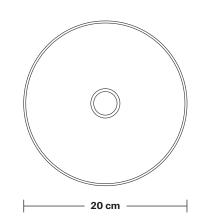
Ceiling Rose Height: 3 cm / 1.2"

Full Drop: 130 cm / 51"

Brooklyn Outdoor & Bathroom Dome Pendant - 8 Inch - Tube Glass

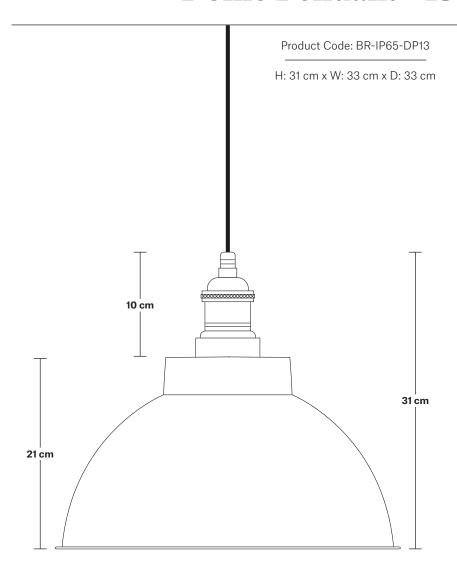




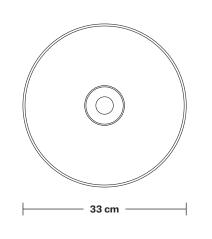


SPECIFICATIONS	INFORMATION	DIMENSIONS
We meet all UK and EU lighting and safety regulations.	Finishes: Brass, Copper, Pewter & Copper,	Shade Diameter: 20 cm / 8"
Our products are hand finished to ensure an authentic vintage look and therefore the may vary slightly from those shown in the images.		— Shade Height: 10 cm / 4"
	Ready to be installed, installation required.	Holder Diameter: 6 cm / 2.5"
	Wall mount screws not included.	· · · · · · · · · · · · · · · · · · ·
Bulb required: Standard screw (E27) fitting, max 40W.	Holders available: Brass, Pewter, Copper.	Holder Height: 12.5 cm / 4.3"
	Flex: 1m Black Round Plastic Flex.	Ceiling Rose Diameter: 13.5 cm / 5.3"
Shade weight: 0.4 kg Holder weight: 0.8 kg		— Ceiling Rose Height: 3 cm / 1.2"
Maximum weight: 1.2 kg	Ceiling rose: Pewter.	_
	IP rating: IP65 with Tube glass.	

Brooklyn Outdoor & Bathroom Dome Pendant - 13 Inch







SPECIFICATIONS INFORMATION DIMENSIONS

We meet all UK and EU lighting and safety regulations.

Our products are hand finished to ensure an authentic vintage look and therefore the may vary slightly from those shown in the images.

Bulb required: Standard screw (E27) fitting, max 40W.

Shade weight: 1.1 kg | Holder weight: 0.8 kg

Maximum weight: 1.9kg

Finishes: Brass, Copper, Copper & Pewter, Brass & Pewter.

Ready to be installed, installation required.

Wall mount screws not included.

Holders available: Brass, Pewter, Copper.

Flex: 1m Black Round Plastic Flex.

Ceiling Rose: Pewter.

IP rating: IP65 with glass (Tube, Globe).

Shade Diameter: 33 cm / 13"

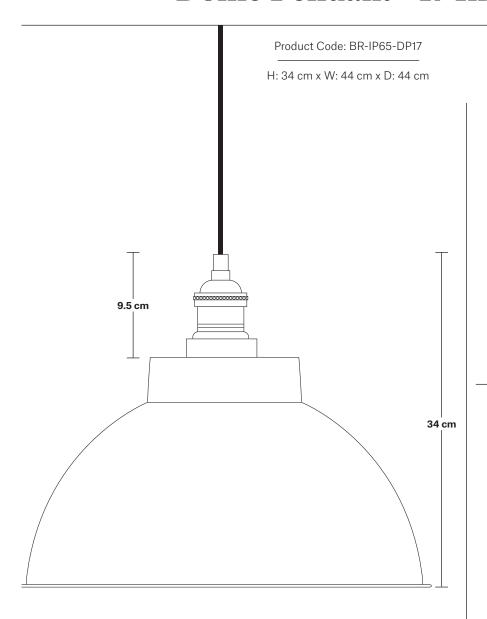
Shade Height (no holder): 21 cm / 8.3"

Holder Diameter: 6 cm / 2.5"

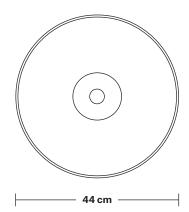
Holder Height: 12.5 cm / 4.3"

Ceiling Rose Diameter: 13.5 cm / 5.3"

Brooklyn Outdoor & Bathroom Dome Pendant - 17 Inch







SPECIFICATIONS INFORMATION DIMENSIONS

meet all UK and EU lighting and ty regulations.

products are hand finished to ensure an nentic vintage look and therefore the may slightly from those shown in the images.

b required: Standard screw (E27) fitting, c 40W.

ide weight: 1.3kg | Holder weight: 0.5kg

cimum weight: 1.8 kg

Finishes: Brass, Pewter, Copper & Pewter, Brass & Pewter.

Ready to be installed, installation required.

Wall mount screws not included.

Holders available: Brass, Pewter, Copper, Pewter Chain Holder.

Flex: 1m Black Round Fabric Flex.

Ceiling Rose: Pewter.

IP rating: IP65 with glass (Tube, Globe)

Shade Diameter: 44 cm / 17.3"

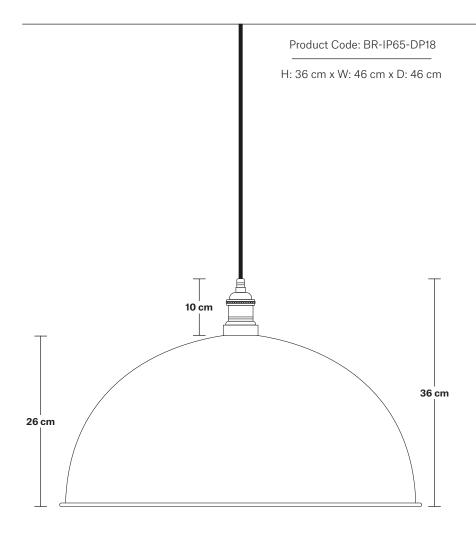
Shade Height (no holder): 24.5 cm / 9.6"

Holder Diameter: 6 cm / 2.5"

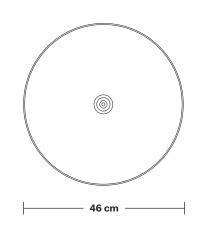
Holder Height: 11 cm / 4.3"

Ceiling Rose Diameter: 12 cm / 4.9"

Brooklyn Outdoor & Bathroom Dome Pendant - 18 Inch







SPECIFICATIONS INFORMATION DIMENSIONS

We meet all UK and EU lighting and safety regulations.

Our products are hand finished to ensure an authentic vintage look and therefore the may vary slightly from those shown in the images.

Bulb required: Standard screw (E27) fitting, max 40W.

Shade weight: 2.1 kg | Holder weight: 0.8 kg

Maximum weight: 2.9 kg

Finishes: Pewter & Copper.

Ready to be installed, installation required.

Wall mount screws not included.

Holders available: Brass, Pewter, Copper.

Flex: 1m Black Round Plastic Flex.

Ceiling rose: Pewter.

IP rating: IP65 with glass (Tube, Globe).

Shade Diameter: 46 cm /18"

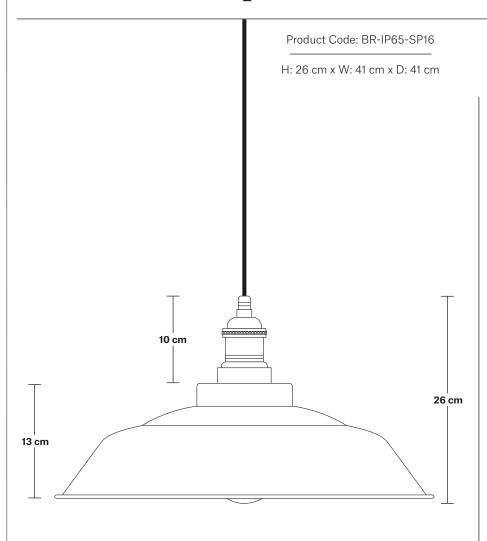
Shade Height (no holder): 26 cm / 10"

Holder Diameter: 6 cm / 2.5"

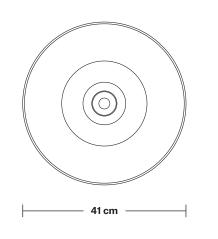
Holder Height: 12.5 cm / 4.3"

Ceiling Rose Diameter: 13.5 cm / 5.3"

Brooklyn Outdoor & Bathroom Step Pendant - 16 Inch



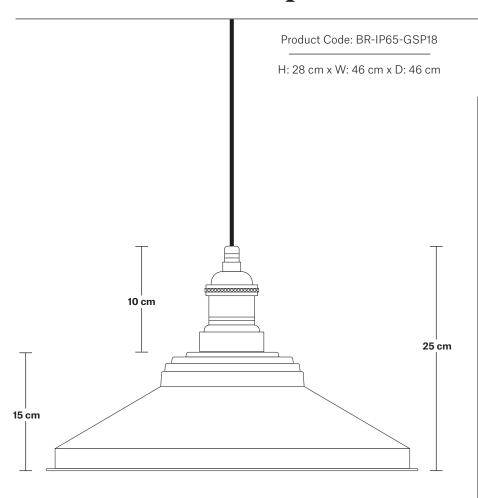




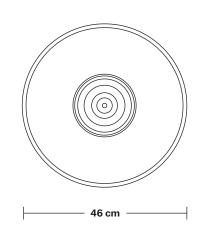
SPECIFICATIONS INFORMATION DIMENSIONS We meet all UK and EU lighting and Shade Diameter: 41 cm / 16" Finishes: Brass. safety regulations. Ready to be installed, installation required. Shade Height (no holder): 13 cm / 5.1" Our products are hand finished to ensure an Wall mount screws not included. Holder Diameter: 6 cm / 2.5" authentic vintage look and therefore the may vary slightly from those shown in the images. Holders available: Brass, Pewter. Holder Height: 12.5 cm / 4.3" Bulb required: Standard screw (E27) fitting, Ceiling Rose: Pewter. Ceiling Rose Diameter: 13.5 cm / 5.3" Shade weight: 1.2 kg Holder weight: 0.8 kg IP rating: IP65 with glass (Tube, Globe). Ceiling Rose Height: 3 cm / 1.2"

Maximum weight: 2 kg

Brooklyn Outdoor & Bathroom Giant Step Pendant - 18 Inch

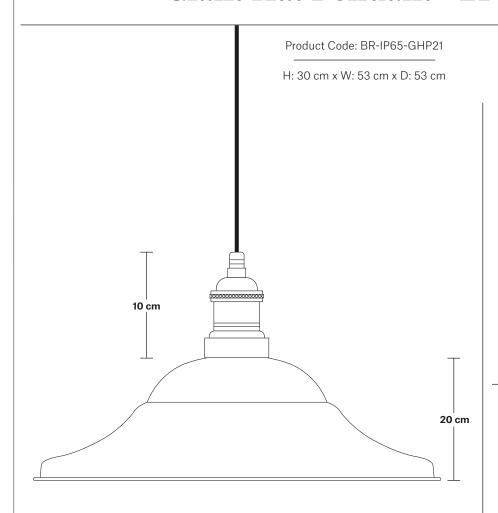




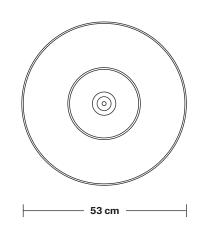


SPECIFICATIONS	INFORMATION	DIMENSIONS
We meet all UK and EU lighting and	Finishes: Brass.	Shade Diameter: 46 cm / 18"
safety regulations.	Ready to be installed, installation required.	Shade Height (no holder): 15 cm / 6"
Our products are hand finished to ensure an authentic vintage look and therefore the may vary slightly from those shown in the images. Bulb required: Standard screw (E27) fitting, max 40W.	Wall mount screws not included.	Holder Diameter: 6 cm / 2.5"
	Holders available: Brass, Pewter.	Holder Height: 12.5 cm / 4.3"
	Flex: 1m Black Round Plastic Flex.	Ceiling Rose Diameter: 13.5 cm / 5.3"
Shade weight: 1.4 kg Holder weight: 0.8 kg	Ceiling Rose: Pewter.	Ceiling Rose Height: 3 cm / 1.2"
Maximum weight: 2.2 kg	IP rating: IP65 with glass (Tube, Globe).	

Brooklyn Outdoor & Bathroom Giant Hat Pendant - 21 Inch

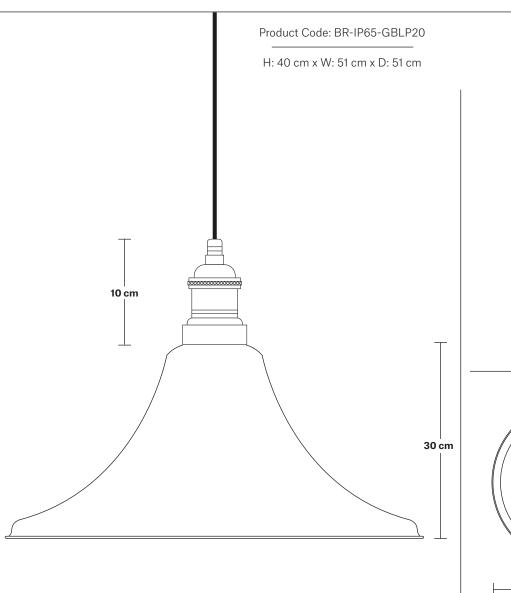


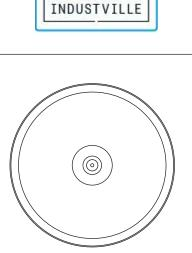




SPECIFICATIONS INFORMATION DIMENSIONS We meet all UK and EU lighting and Finishes: Brass. Shade Diameter: 53 cm / 21" safety regulations. Ready to be installed, installation required. Shade Height (no holder): 20 cm / 7.9" Our products are hand finished to ensure an authentic vintage look and therefore the may Wall mount screws not included. Holder Diameter: 6 cm / 2.5" vary slightly from those shown in the images. Holder Height: 12.5 cm / 4.3" Holders available: Brass, Pewter. Bulb required: Standard screw (E27) fitting, max 40W. Flex: 1m Black Round Plastic Flex. Ceiling Rose Diameter: 13.5 cm / 5.3" Shade weight: 1.8 kg Holder weight: 0.8 kg Ceiling Rose Height: 3 cm / 1.2" Ceiling Rose: Pewter. Maximum weight: 2.6 kg IP rating: IP65 with glass (Tube, Globe).

Brooklyn Outdoor & Bathroom Giant Bell Pendant - 20 Inch





– 51 cm –

874/2012

This luminaire is compatible with bulbs of the energy classes ;

SPECIFICATIONS INFORMATION DIMENSIONS We meet all UK and EU lighting and Finishes: Brass. Shade Diameter: 51 cm / 20" safety regulations. Ready to be installed, installation required. Shade Height (no holder): 30 cm / 11.8" Our products are hand finished to ensure an authentic vintage look and therefore the may Wall mount screws not included. Holder Diameter: 6 cm / 2.5" vary slightly from those shown in the images. Holders available: Brass, Pewter. Holder Height: 12.5 cm / 4.3" Bulb required: Standard screw (E27) fitting, max 40W. Flex: 1m Black Round Plastic Flex. Ceiling Rose Diameter: 13.5 cm / 5.3" Shade weight: 1.8 kg Holder weight: 0.8 kg Ceiling Rose Height: 3 cm / 1.2" Ceiling Rose: Pewter. Maximum weight: 2.6 kg IP rating: IP65 with glass (Tube, Globe).

Orlando

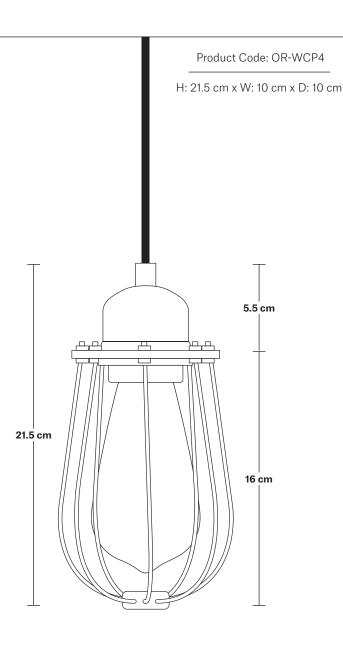
These ceiling fittings are completely pre-wired and only require a small amount of assembly after connecting to the mains wiring:

- Unscrew the nut/screw at the bottom of the cage; this will release the cage opening.
- Unscrew the two small nuts from the top of the cage opening.
- Hold the cage in place and begin to screw the black ring.

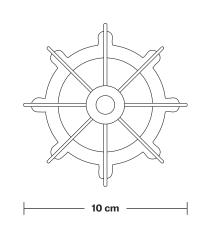
- Install the bulb through the cage opening.
- Screw back the two small nuts on top of the cage and then the nut/ screw at the bottom of the cage.
- Once secure, it will hold the Cage to the holder, your Orlando Pendant is now installed.

Wire Cage 76 Cylinder 77

Orlando Wire Cage Pendant - 4 Inch








SPECIFICATIONS INFORMATION DIMENSIONS We meet all UK and EU lighting and Finishes: Brass, Pewter. Shade Diameter: 10 cm / 4" safety regulations. Ready to be installed, installation required. Shade Height (no holder): 16 cm / 6.3" Our products are hand finished to ensure an authentic vintage look and therefore the may Wall mount screws not included. Holder Diameter: 7 cm / 2.8" vary slightly from those shown in the images. Holders available: Brass, Pewter. Holder Height: 6 cm / 2.4" Bulb required: Standard screw (E27) fitting, Flex: 1m Black Round Fabric Flex. Ceiling Rose Diameter: 12 cm / 4.9" Ceiling Rose Height: 4 cm / 1.6" Shade weight: 0.19 kg | Holder weight: 0.3 kg Ceiling rose: Brass, Pewter. Maximum weight: 0.49 kg

Orlando Cylinder Pendant - 3 Inch

Product Code: OR-CYP3 H: 32 cm x W: 8 cm x D: 8 cm 5.5 cm 32 cm 26 cm





SPECIFICATIONS INFORMATION DIMENSIONS We meet all UK and EU lighting and Finishes: Brass, Pewter. Shade Diameter: 8 cm / 3.1" safety regulations. Shade Height (no holder): 26 cm / 10.4" Ready to be installed, installation required. Our products are hand finished to ensure an authentic vintage look and therefore the may Wall mount screws not included. Holder Diameter: 7 cm / 2.8" vary slightly from those shown in the images. Holders available: Brass, Pewter. Holder Height: 6 cm / 2.4" Bulb required: Standard screw (E27) fitting, Flex: 1m Black Round Fabric Flex. Ceiling Rose Diameter: 12 cm / 4.9" Ceiling Rose Height: 4 cm / 1.6" Shade weight: 0.3 kg | Holder weight: 0.2 kg Ceiling rose: Brass, Pewter. Maximum weight: 0.5 kg

Handcrafted

These ceiling fittings are completely pre-wired and only require a small amount of assembly after connecting to the mains wiring:

- Once the pendant holder is installed, unscrew the black ring.
- Hold the shade in place onto the holder.

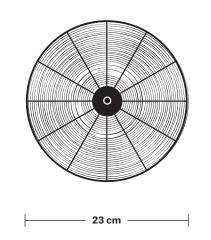
- Once in place, begin to screw the black ring.
- Once secure, it will hold the shade to the holder, your Handcrafted Pendant is now installed.

Cone 80 Round 81 Drop 82

Handcrafted Wire Cage Pendant - Cone

Product Code: HC-WCP9-CN
H: 27 cm x W: 23 cm x D: 23 cm





SPECIFICATIONS INFORMATION DIMENSIONS t all UK and EU lighting and Finishes: Pewter. Shade Diameter: 23 cm / 9"

We meet all UK and EU lighting and safety regulations.

Our products are hand finished to ensure an authentic vintage look and therefore the may vary slightly from those shown in the images.

Bulb required: Standard screw (E27) fitting, max 40W.

Shade weight: 1.1 kg | Holder weight: 0.28 kg

Maximum weight: 1.38 kg

Ready to be installed, installation required.

Wall mount screws not included.

Holders available: Pewter.

Flex: 1m Black Round Fabric Flex.

Ceiling rose: Pewter.

Shade Height (no holder): 27 cm / 10.6"

Holder Diameter: 6 cm / 2.8"

Holder Height: 7 cm / 4.3"

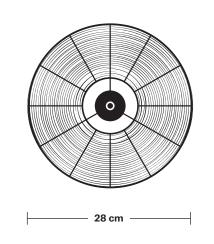
Ceiling Rose Diameter: 12 cm / 4.9"

Ceiling Rose Height: 2 cm / 0.8"

Handcrafted Wire Cage Pendant - Round

Product Code: HC-WCP11-RD
H: 24 cm x W: 28 cm x D: 28 cm





SPECIFICATIONS INFORMATION DIMENSIONS

We meet all UK and EU lighting and safety regulations.

Our products are hand finished to ensure an authentic vintage look and therefore the may vary slightly from those shown in the images.

Bulb required: Standard screw (E27) fitting, max 40W.

Shade weight: 1.4 kg | Holder weight: 0.28 kg

Maximum weight: 1.68 kg

Finishes: Pewter.

Ready to be installed, installation required.

Wall mount screws not included.

Holders available: Pewter.

Flex: 1m Black Round Fabric Flex.

Ceiling rose: Pewter.

Shade Diameter: 28 cm / 11"

Shade Height (no holder): 24 cm / 9.3"

Holder Diameter: 6 cm / 2.8"

Holder Height: 7 cm / 4.3"

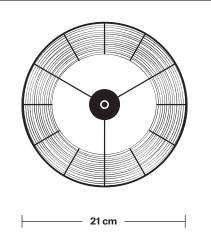
Ceiling Rose Diameter: 12 cm / 4.9"

Ceiling Rose Height: 2 cm / 0.8

Handcrafted Wire Cage Pendant - Drop

Product Code: HC-WCP8-DR
H: 29 cm x W: 21 cm x D: 21 cm





Ceiling Rose Diameter: 12 cm / 4.9"

Ceiling Rose Height: 2 cm / 0.8

SPECIFICATIONS	INFORMATION	DIMENSIONS
We meet all UK and EU lighting and safety regulations.	Finishes: Pewter.	Shade Diameter: 21 cm / 8.3"
	Ready to be installed, installation required.	Shade Height (no holder): 29 cm / 11.6"
Our products are hand finished to ensure an authentic vintage look and therefore the may vary slightly from those shown in the images.	Wall mount screws not included.	Holder Diameter: 6 cm / 2.8"
vary slightly from those shown in the images.	Holders available: Pewter.	Holder Height: 7 cm / 4.3"

Flex: 1m Black Round Fabric Flex.

Ceiling rose: Pewter.

Bulb required: Standard screw (E27) fitting, max 40W.

Shade weight: 1.1 kg | Holder weight: 0.28 kg

Maximum weight: 1.38 kg



Retro

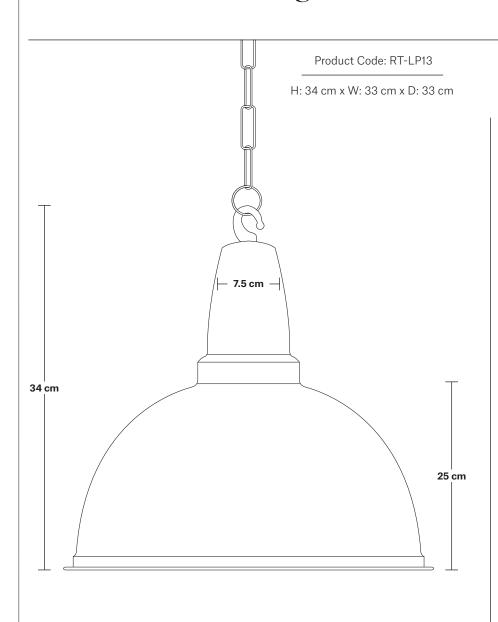
These ceiling fittings are completely pre-wired and only require a small amount of assembly after connecting to the mains wiring:

- Remove the hook from the threaded holder.
- Thread the holder through the shade.

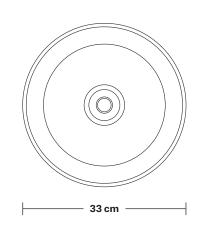
- Re-thread the hook-on top of the shade to hold the holder in place on the shade.
- Holding the shade carefully, begin the electrical installation.
- Install the bulb, your Large Retro Pendant is now installed.

Large Retro 86

Retro Large Pendant - 13 Inch







SPECIFICATIONS INFORMATION DIMENSIONS

We meet all UK and EU lighting and safety regulations.

Our products are hand finished to ensure an authentic vintage look and therefore the may vary slightly from those shown in the images.

Bulb required: Standard screw (E27) fitting, max 40W.

Shade weight: 0.54 kg | Holder weight: 0.6 kg

Maximum weight: 1.14 kg

Finishes: Pewter.

Ready to be installed, installation required.

Wall mount screws not included.

Holders available: Pewter.

Flex: 1m Black Round Plastic Flex and 1m Chain.

Ceiling rose: Pewter.

Shade Diameter: 33 cm / 13"

Shade Height (no holder): 34 cm / 13.4"

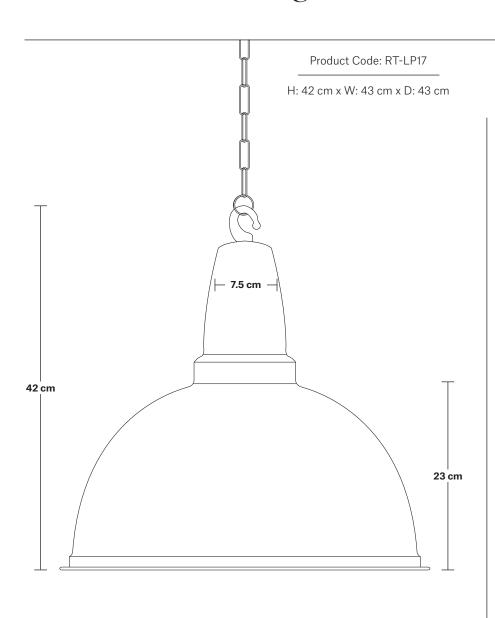
Holder Diameter: 5 cm / 2"

Holder Height: 6 cm / 2.4"

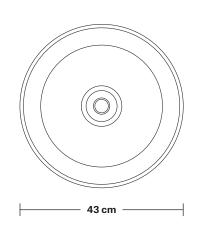
Ceiling Rose Diameter: 13 cm / 5.1"

Ceiling Rose Height: 7 cm / 2.8"

Retro Large Pendant - 17 Inch







SPECIFICATIONS INFORMATION DIMENSIONS

We meet all UK and EU lighting and safety regulations.

Our products are hand finished to ensure an authentic vintage look and therefore the may vary slightly from those shown in the images.

Bulb required: Standard screw (E27) fitting,

Shade weight: 1.7 kg Holder weight: 0.6 kg

Finishes: Brass, Pewter, Black.

Ready to be installed, installation required.

Wall mount screws not included.

Holders available: Chrome, Pewter.

Flex: 1m Black Round Plastic Flex and 1m Chain.

Ceiling rose: Chrome, Pewter.

Shade Diameter: 43 cm / 17"

Shade Height (no holder): 42 cm / 16.5"

Holder Diameter: 5 cm / 2"

Holder Height: 6 cm / 2.4"

Ceiling Rose Diameter: 13 cm / 5.1"

Ceiling Rose Height: 7 cm / 2.8"

Maximum weight: 2.3 kg

Retro

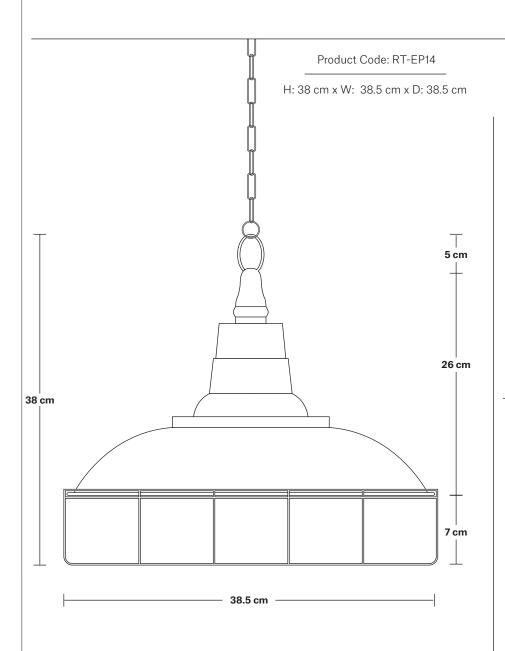
These ceiling fittings are completely pre-wired and only require a small amount of assembly after connecting to the mains wiring:

- Once the pendant holder is installed, unscrew the nuts and bolts.
- Hold the shade in place onto the holder lining up the holes from the holder to the shade.

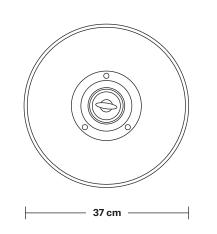
- Once in place, begin to screw the nuts and bolts.
- Once secure it will hold the shade to the holder, your Retro Enamel Pendant is now installed.
- You can now install the bulb and attach the cage (optional).

Retro Enamel 90

Retro Enamel Pendant - 14 Inch







SPECIFICATIONS INFORMATION DIMENSIONS

We meet all UK and EU lighting and safety regulations.

Our products are hand finished to ensure an authentic vintage look and therefore the may vary slightly from those shown in the images.

Bulb required: Standard screw (E27) fitting,

Shade weight: 0.5 kg Holder weight: 1 kg

Cage Weight: 0.3 kg Max weight: 1.8 kg

Finishes: Pewter, Orange, Light Grey.

Ready to be installed, installation required.

Wall mount screws not included.

Holders available: Chrome.

Flex: 1m Black Round Plastic Flex and 1m Chain.

Ceiling rose: Chrome.

Shade Diameter: 37 cm / 14.6"

Shade Height (no holder): 5 cm / 2"

Holder Diameter: 14 cm / 15.5"

Holder Height: 6 cm / 2.4"

Ceiling Rose Diameter: 13 cm / 5"

Ceiling Rose Height: 7 cm / 2.8"

Cage Diameter: 38.5 cm / 15.2"



Bulkhead

These ceiling fittings are completely pre-wired and only require a small amount of assembly after connecting to the mains wiring:

Caution - Fragile item, extra care needed when installing.

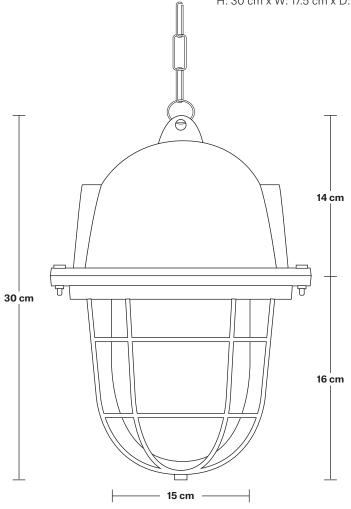
- The front guard is secured by two nuts either side of the bulkhead, unscrew these nuts in order to install the bulb.
- Once installed, screw in the glass cover, taking extra care not to screw too tightly and not using too much force.
- Holding the front guard back into place, screw back the two nuts taking extra care when handling the glass.
- Once secure, your Bulkhead Pendant is now installed.

Cage 94

Bulkhead Cage Pendant - 11 Inch

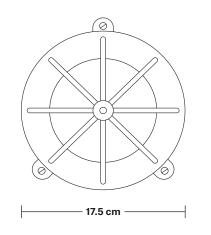
Product Code: BK-CGP11

H: 30 cm x W: 17.5 cm x D: 17.5 cm



Glass weight: 0.33 kg | Shade weight: 1.48 kg





SPECIFICATIONS	INFORMATION	DIMENSIONS
We meet all UK and EU lighting and	Finishes: Gunmetal. Shade Diameter: 17.5 cm / 6.9"	Shade Diameter: 17.5 cm / 6.9"
rafety regulations.	Ready to be installed, installation required.	Shade Height (no holder): 30 cm / 11.8"
Our products are hand finished to ensure an authentic vintage look and therefore the may	look and therefore the may Wall mount screws not included. Ceiling Rose Diameter: 13 of	Ceiling Rose Diameter: 13 cm / 5"
vary slightly from those shown in the images.	- Flex: 1m Black Round Plastic Flex and 1m Chain.	Ceiling Rose Height: 2 cm / 0.8"
Bulb required: Standard screw (E27) fitting, max 40W.		



Bulkhead

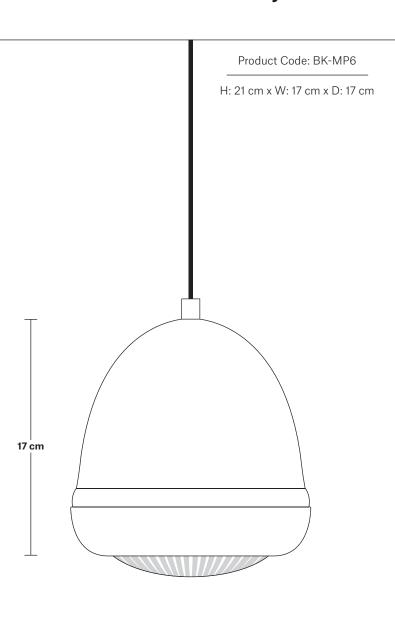
These ceiling fittings are completely pre-wired and only require nstallation of the bulb.

- Ensure that the power supply has been disconnected.
- Remove the glass cover by unscrewing the two screws either sides of the fitting.

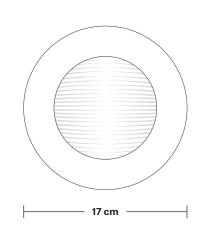
- Screw the bulb into place.
- Hold the glass cover back into place.
- Once in place, begin to screw back the two side screws.
- Once secure your Motorcycle Pendant is now installed.

Motorcycle 98

Bulkhead Motorcycle Pendant - 6 Inch







SPECIFICATIONS	INFORMATION	DIMENSIONS
We meet all UK and EU lighting and	Finishes: Gunmetal.	Shade Diameter: 17 cm / 6.7"
safety regulations.	Ready to be installed, installation required.	Shade Height (no holder): 17 cm / 6.7"
Our products are hand finished to ensure an authentic vintage look and therefore the may	Wall mount screws not included.	Height incl shade: 21 cm / 8.3"
vary slightly from those shown in the images. Bulb required: Standard screw (E27) fitting, max 40W.	Flex: 1m Red Round Fabric Flex.	Ceiling Rose Diameter: 13 cm / 5"
		Ceiling Rose Height: 2 cm / 0.8"
Glass weight: 0.12 kg Shade weight: 1.6 kg	•	
Maximum weight: 1.72 kg	-	I



Old Factory

These ceiling fittings are completely pre-wired and only require a small amount of assembly after connecting to the mains wiring:

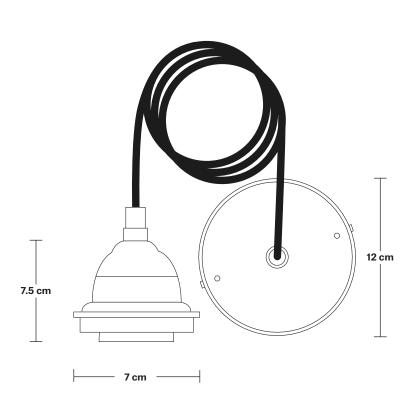
- Once the pendant holder is installed, unscrew the metal silver ring.
- Hold the shade in place onto the holder.
- Once in place, begin to screw the silver ring.
- Once secure, it will hold the shade to the holder, your Old Factory Pendant is now installed.

Heat Cord Set 102 Pendant - 12 Inch 103 Slotted - 15 Inch 104

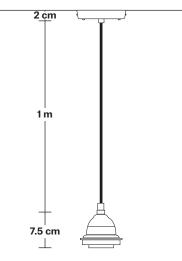
Old Factory Cord Set ES E27 Bulb Holder

Product Code: OF-CS

H: 109.5 cm x W: 12 cm x D: 12 cm

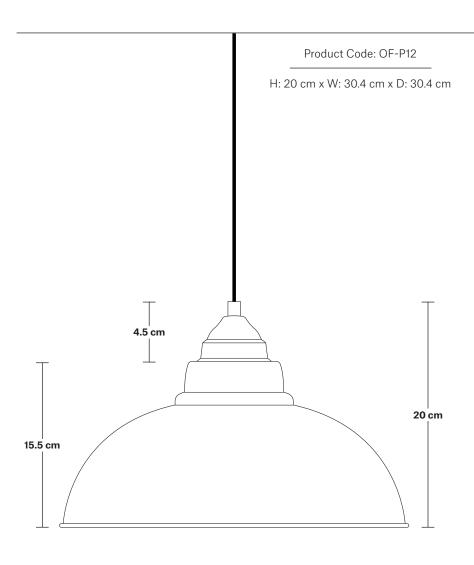




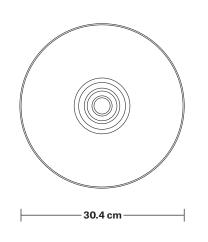


SPECIFICATIONS	INFORMATION	DIMENSIONS
We meet all UK and EU lighting and safety regulations. Our products are hand finished to ensure an authentic vintage look and therefore the may vary slightly from those shown in the images.	Finishes: Aluminium.	Bulb Holder Diameter: 7 cm / 2.7"
	Ready to be installed, installation required.	Bulb Holder Height: 7.5 cm / 2.9"
	Wall mount screws not included.	Ceiling Rose Diameter: 12 cm / 4.7"
	Ceiling rose: Aluminium.	Ceiling Rose Height: 2 cm / 0.8"
Bulb required: Standard screw (E27) fitting, max 40W.	Flex: 1m Brown, Grey or Black Round Fabric	Full Drop: 109.5 cm / 43.1"
Weight: 0.5 kg	- Flex.	_

Old Factory Pendant - 12 Inch







SPECIFICATIONS INFORMATION DIMENSIONS

We meet all UK and EU lighting and safety regulations.

Our products are hand finished to ensure an authentic vintage look and therefore the may vary slightly from those shown in the images.

Bulb required: Standard screw (E27) fitting, max 40W.

Shade weight: 0.9 kg | Holder weight: 0.5 kg

Maximum weight: 1.4 kg

Finishes: Brass, Pewter, Light Pewter, Copper, Copper & Pewter, Brass & Pewter.

Ready to be installed, installation required.

Wall mount screws not included.

Holders available: Aluminium.

Flex: 1m Brown, Grey or Black Round Fabric Flex.

Ceiling rose: Aluminium.

Shade Diameter: 30.4 cm / 12"

Shade Height (no holder): 15.5 cm / 6"

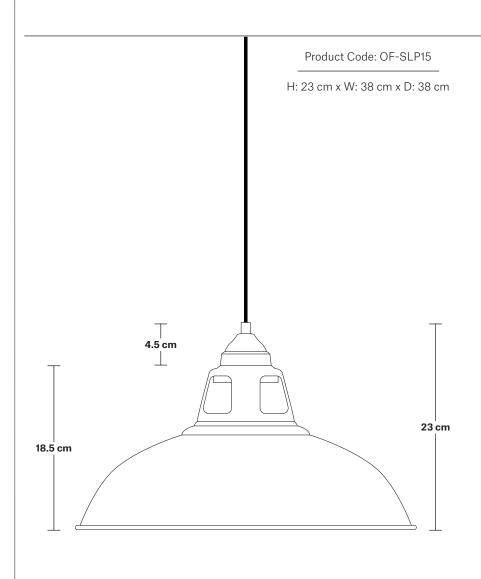
Holder Diameter: 8 cm / 3.1"

Holder Height: 8 cm / 3.1"

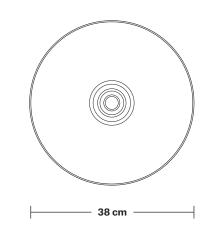
Ceiling Rose Diameter: 12 cm / 4.7"

Ceiling Rose Height: 7 cm / 2.8"

Old Factory Slotted Pendant - 15 Inch







SPECIFICATIONS INFORMATION DIMENSIONS We meet all UK and EU lighting and Finishes: Pewter, Copper, Copper & Pewter. Shade Diameter: 38 cm / 15" safety regulations. Ready to be installed, installation required. Shade Height (no holder): 18.5 cm / 7.3" Our products are hand finished to ensure an authentic vintage look and therefore the may Wall mount screws not included. Holder Diameter: 8 cm / 3.2" vary slightly from those shown in the images. Holders available: Aluminium. Holder Height: 8 cm / 3.2" Bulb required: Standard screw (E27) fitting, Flex: 1m Brown, Grey or Black Round Fabric Flex. Ceiling Rose Diameter: 12 cm / 4." Ceiling Rose Height: 2 cm / 0.8" Shade weight: 1 kg Holder weight: 0.5 kg Ceiling rose: Aluminium.

Max weight: 2 kg



Old Factory Heat

These ceiling fittings are completely pre-wired and only require a small amount of assembly after connecting to the mains wiring:

Caution - VERY HOT. Fitting should ALWAYS be away from arms length.

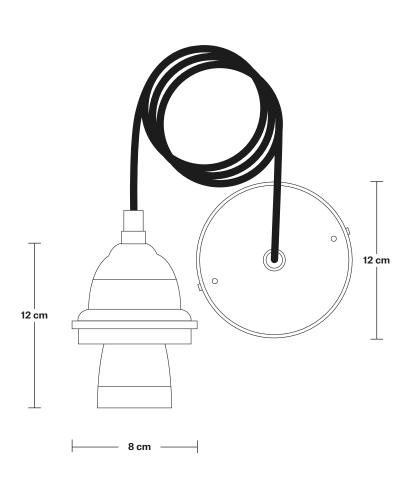
- Once the pendant holder is installed, unscrew the black ring.
- Hold the shade in place.
- Once in place, begin to screw the black ring.

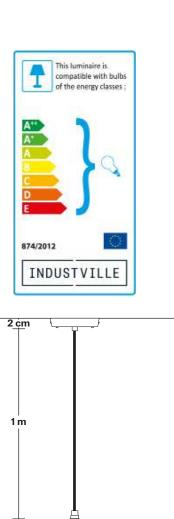
Heat Cord Set 108 Pendant - 12 Inch 109 Slotted - 15 Inch 110

Old Factory Heat Cord Set ES E27 Bulb Holder

Product Code: OF-HCS-BK-LP

H: 114 cm x W: 12 cm x D: 12 cm

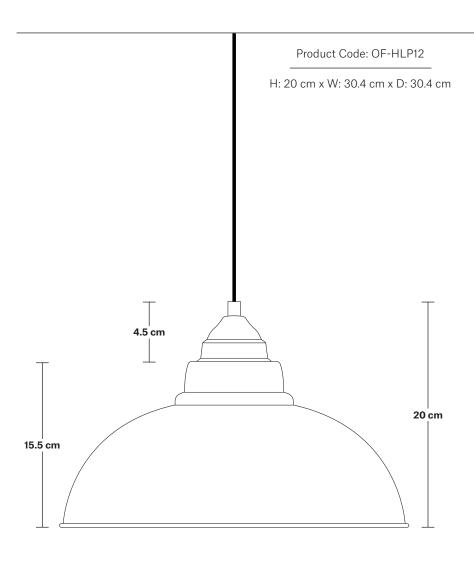




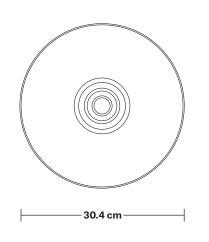
12 cm

SPECIFICATIONS	INFORMATION	DIMENSIONS
We meet all UK and EU lighting and	Finishes: Aluminium.	Bulb Holder Diameter: 8 cm / 3.1"
safety regulations.	Ready to be installed, installation required.	Bulb Holder Height: 12 cm / 4.7"
Our products are hand finished to ensure an authentic vintage look and therefore the may vary slightly from those shown in the images. Bulb required: Standard screw (E27) fitting, max 250W.	Wall mount screws not included.	Ceiling Rose Diameter: 12 cm / 4.7"
	Ceiling rose: Aluminium.	Ceiling Rose Height: 2 cm / 0.8"
	Flex: 1m Black Round Plastic Flex.	Full Drop: 114 cm / 44.8"
Weight: 0.5 kg		

Old Factory Heat Pendant - 12 Inch







SPECIFICATIONS INFORMATION DIMENSIONS

We meet all UK and EU lighting and safety regulations.

Our products are hand finished to ensure an authentic vintage look and therefore the may vary slightly from those shown in the images.

Bulb required: Standard screw (E27) fitting, max 250W.

Shade weight: 0.9 kg | Holder weight: 0.5 kg

Heat Bulb: 0.5 kg

Max weight: 1.9 kg

Finishes: Brass, Pewter, Light Pewter, Copper, Copper & Pewter, Brass & Pewter.

Ready to be installed, installation required.

Wall mount screws not included.

Holders available: Aluminium.

Flex: 1m Black Round Plastic Flex.

Ceiling rose: Aluminium.

Shade Diameter: 30.4 cm / 12"

Shade Height (no holder): 15.5 cm / 6"

Holder Diameter: 8 cm / 3.1"

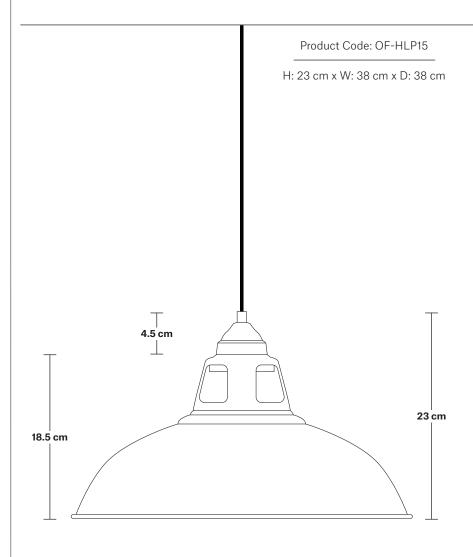
Holder Height: 8 cm / 3.1"

Ceiling Rose Diameter: 12 cm / 4.7"

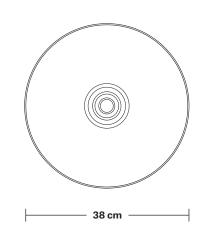
Ceiling Rose Height: 7 cm / 2.8"

109

Old Factory Slotted Heat Lamp Pendant - 15 Inch







SPECIFICATIONS	INFORMATION	DIMENSIONS
We meet all UK and EU lighting and	Finishes: Pewter, Copper, Copper & Pewter.	Shade Diameter: 38 cm / 15"
safety regulations.	Ready to be installed, installation required.	Shade Height (no holder): 18.5 cm / 7.3"
Our products are hand finished to ensure an authentic vintage look and therefore the may	Wall mount screws not included.	Holder Diameter: 8 cm / 3.2"
vary slightly from those shown in the images.	Holders available: Aluminium.	Holder Height: 8 cm / 3.2"
Bulb required: Standard screw (E27) fitting, max 250W.	Flex: 1m Black Round Plastic Flex.	Ceiling Rose Diameter: 12 cm / 4."
Shade weight: 1 kg Holder weight: 0.5 kg	Ceiling rose: Aluminium.	Ceiling Rose Height: 2 cm / 0.8"
Heat Bulb: 0.5 kg Max weight: 2 kg		- 1



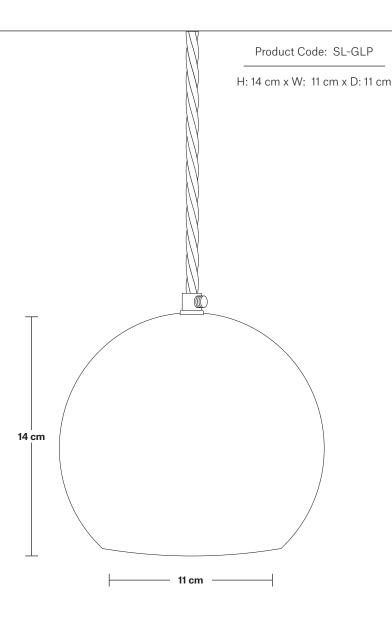
Sleek

These ceiling fittings are completely pre-wired and only require a small amount of assembly after connecting to the mains wiring:

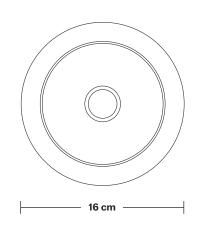
- Remove the threaded chord grip from on top of the shade.
- Thread the holder through the globe.
- Re-thread the chord grip on top of the globe to hold the holder in place on the globe.
- Holding the globe carefully, begin the electrical installation.
- Install the bulb, your Globe Pendant is now installed.

Globe 114

The Globe Collection Pendant Light







INFORMATION	DIMENSIONS
Finishes: Brass, Pewter, Copper.	Shade Diameter: 16 cm / 6.3"
Ready to be installed, installation required.	Opening Diameter: 11 cm / 4.3"
Wall mount screws not included.	Height (no holder): 14 cm /5.5"
- Available in 1, 3, 5, 7 wire.	
Flex: 2m Black Twisted Fabric Flex (per pendant).	
Ceiling rose: Brass, Pewter, Copper.	
	Ready to be installed, installation required. Wall mount screws not included. Available in 1, 3, 5, 7 wire. Flex: 2m Black Twisted Fabric Flex (per pendant).



Sleek

These fittings are completely prewired and only require installation of the bulb after connection to the mains wiring.

Caution - Always disconnect the power supply when changing the bulb.

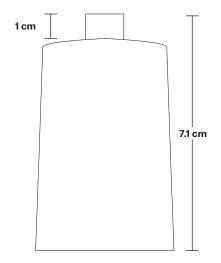
- Ensure that the power supply has been disconnected.
- Insert an E27 bulb lightly, but firmly into the socket, turn it clockwise until it locks into place or keeps gently twisting clockwise until it won't go any further.
- Once the bulb is in, turn the power back on again and switch on the light, your Sleek Pendant is now installed.

Bulb Holder 118 Large Bulb Holder 119 Cordset Bulb Holder 120 Large Cordset Bulb Holder 121 Cordset Holder - Shades 122 Dome 123 Cone 126 Flat 128 Umbrella 130 Step 132 Giant Step 134 Giant Hat 135 Giant Bell 136

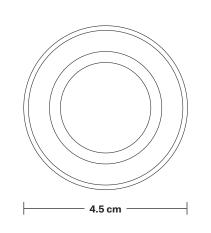
Sleek Edision ES E27 Bulb Holder

Product Code: SL-BH

H: 7.1 cm x W: 4.5 cm x D: 4.5 cm





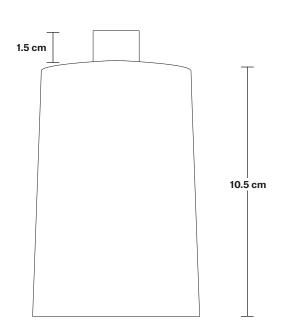


SPECIFICATIONS	INFORMATION	DIMENSIONS
We meet all UK and EU lighting and safety regulations.	Finishes: Brass, Pewter, Copper.	Bulb Holder Height: 7.1 cm / 2.8"
Safety regulations.	Ready to be installed, installation required.	Bulb Holder Depth: 4.5 cm / 1.8"
Our products are hand finished to ensure an authentic vintage look and therefore the may vary slightly from those shown in the images.		_
Bulb required: Standard screw (E27) fitting, max 25W.	-	
Weight: 0.1 kg	-	

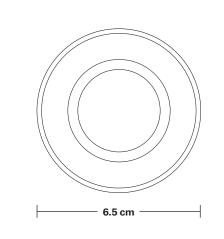
Sleek Edison ES E27 Large Bulb Holder

Product Code: SL-LBH

H: 10.5 cm x W: 6.5 cm x D: 6.5 cm

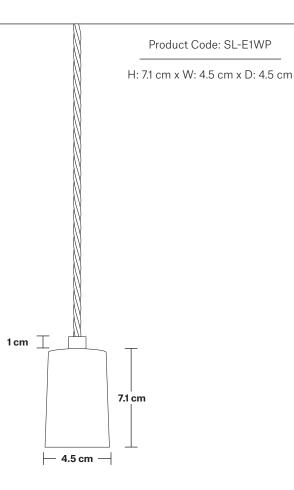




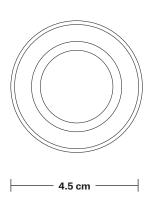


SPECIFICATIONS	INFORMATION	DIMENSIONS
We meet all UK and EU lighting and safety regulations.	Finishes: Brass, Pewter, Copper.	Bulb Holder Height: 10.5 cm / 4.1
safety regulations.	Ready to be installed, installation required.	Bulb Holder Depth: 6.5 cm / 2.5"
Our products are hand finished to ensure an authentic vintage look and therefore the may vary slightly from those shown in the images.		
Bulb required: Standard screw (E27) fitting, max 40W.	-	
Weight: 0.1 kg	-	

Sleek Edison Pendant - 1 Wire

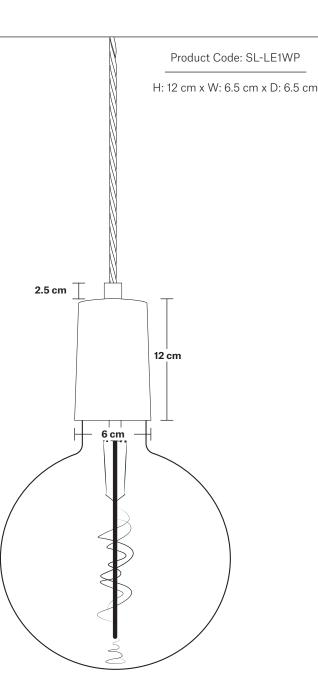




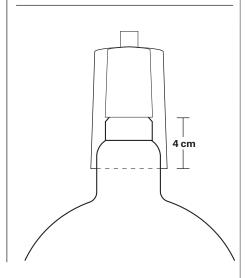


SPECIFICATIONS	INFORMATION	DIMENSIONS
We meet all UK and EU lighting and	Finishes: Brass, Pewter, Copper.	Holder Diameter: 4 cm / 1.6"
safety regulations.	Ready to be installed, installation required.	Holder Height: 10 cm / 3.9"
Our products are hand finished to ensure an authentic vintage look and therefore the may	Wall mount screws not included.	Ceiling Rose Diameter: 8 cm / 3.2
vary slightly from those shown in the images.	- Flex: 1m Black Twisted Fabric Flex.	Ceiling Rose Height: 2 cm / 0.8"
Bulb required: Standard screw (E27) fitting, max 25W.	Ceiling rose: Brass, Pewter, Copper.	
Weight: 0.1 kg		_

Sleek Large Edison Pendant - 1 Wire

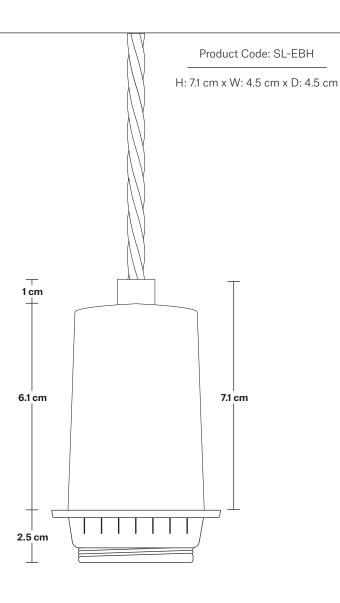




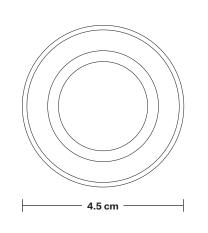


SPECIFICATIONS DIMENSIONS INFORMATION We meet all UK and EU lighting and Finishes: Brass, Pewter, Copper. Holder Diameter: 6 cm / 2.3" safety regulations. Holder Height: 12 cm / 4.7" Ready to be installed, installation required. Our products are hand finished to ensure an authentic vintage look and therefore the may Wall mount screws not included. Ceiling Rose Diameter: 12 cm / 4.7" vary slightly from those shown in the images. Flex: 1m Black Twisted Fabric Flex. Ceiling Rose Height: 2.5 cm / 0.9" Bulb required: Standard screw (E27) fitting, max 40W. Ceiling rose: Brass, Pewter, Copper. Weight: 0.3 kg

Sleek Edision Cord Set ES E27 Bulb Holder

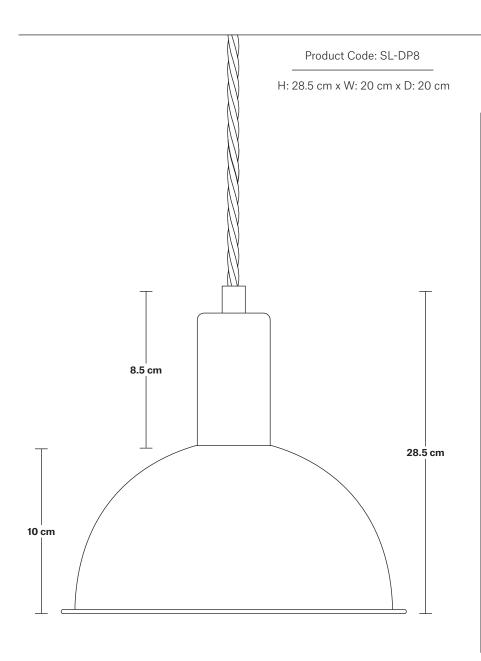




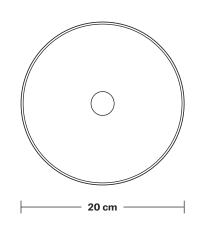


SPECIFICATIONS	INFORMATION	DIMENSIONS
meet all UK and EU lighting and	Finishes: Brass, Pewter, Copper.	Bulb Holder Height: 9.6 cm / 3.8
ety regulations.	Ready to be installed, installation required.	Bulb Holder Depth: 4.5 cm / 1.8"
r products are hand finished to ensure an hentic vintage look and therefore the may y slightly from those shown in the images.	Wall mount screws not included.	_
Ib required: Standard screw (E27) fitting, x 25W.	-	
eight: 0.1 kg	-	

Sleek Dome Pendant - 8 Inch

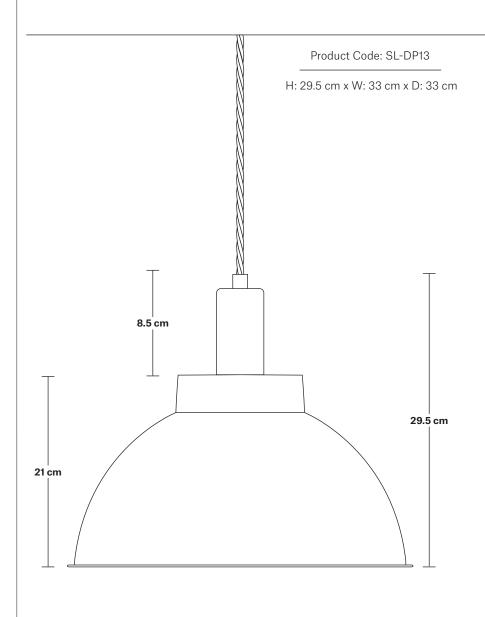




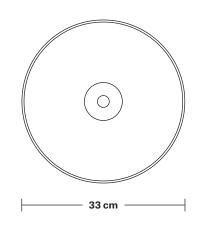


SPECIFICATIONS	INFORMATION	DIMENSIONS
We meet all UK and EU lighting and safety regulations.	Finishes: Brass, Pewter, Copper, Copper & Pewter, Brass & Pewter.	Shade Diameter: 20 cm / 8"
		— Shade Height (no holder): 10 cm / 4"
Our products are hand finished to ensure an authentic vintage look and therefore the may	Ready to be installed, installation required.	Holder Diameter: 4 cm / 1.6"
vary slightly from those shown in the images.	Wall mount screws not included.	— Holder Height: 10 cm / 4.1"
Bulb required: Standard screw (E27) fitting,	Holders available: Brass, Pewter, Copper.	
max 25W.	Flex: 1m Black Twisted Fabric Flex.	Ceiling Rose Diameter: 8 cm / 3"
Shade weight: 0.4 kg Holder weight: 0.2 kg	- III Black (Wisted Labite Liex.	Ceiling Rose Height: 2 cm / 0.8"
Maximum weight: 0.6 kg	Ceiling Rose: Brass, Pewter and Copper.	_
maximum weight old ng		

Sleek Dome Pendant - 13 Inch





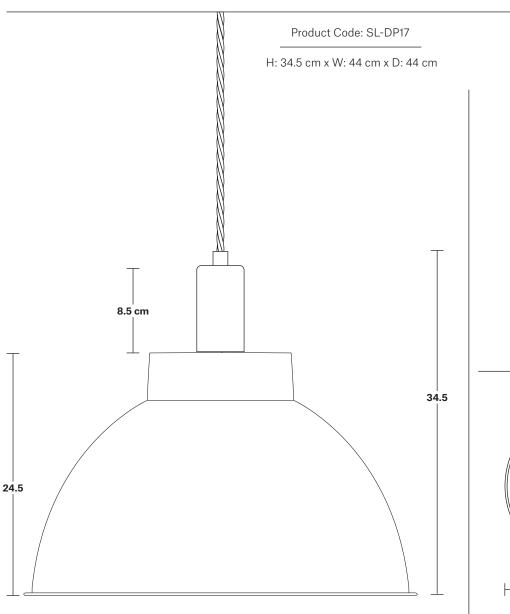


SPECIFICATIONS INFORMATION DIMENSIONS We meet all UK and EU lighting and Finishes: Brass, Pewter, Light Pewter, Copper, Shade Diameter: 33 cm / 13" safety regulations. Copper & Pewter, Brass & Pewter. Shade Height (no holder): 21 cm / 8.3" Our products are hand finished to ensure an Ready to be installed, installation required. authentic vintage look and therefore the may Holder Diameter: 4 cm / 1.6" vary slightly from those shown in the images. Wall mount screws not included. Holder Height: 10 cm / 4.1" Bulb required: Standard screw (E27) fitting, Holders available: Brass, Pewter, Copper. Ceiling Rose Diameter: 8 cm / 3" Flex: 1m Black Twisted Fabric Flex. Ceiling Rose Height: 2 cm / 0.8" Shade weight: 1.1 kg Holder weight: 0.2 kg Ceiling rose: Brass, Pewter and Copper.

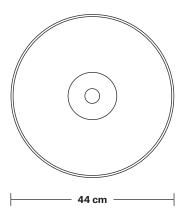
____ 124 -

Maximum weight: 1.3 kg

Sleek Dome Pendant - 17 Inch







SPECIFICATIONS INFORMATION DIMENSIONS

We meet all UK and EU lighting and safety regulations.

Our products are hand finished to ensure an authentic vintage look and therefore the may vary slightly from those shown in the images.

Bulb required: Standard screw (E27) fitting, max 25W.

Shade weight: 2.1 kg | Holder weight: 0.2 kg

Maximum weight: 2.3 kg

Finishes: Brass, Pewter, Copper, Copper & Pewter, Brass & Pewter.

Ready to be installed, installation required.

Wall mount screws not included.

Holders available: Brass, Pewter, Copper.

Flex: 1m Black Twisted Fabric Flex.

Ceiling rose: Brass, Pewter and Copper.

Shade Diameter: 44 cm / 17.3"

Shade Height (no holder): $24.5\ cm\ /\ 9.6''$

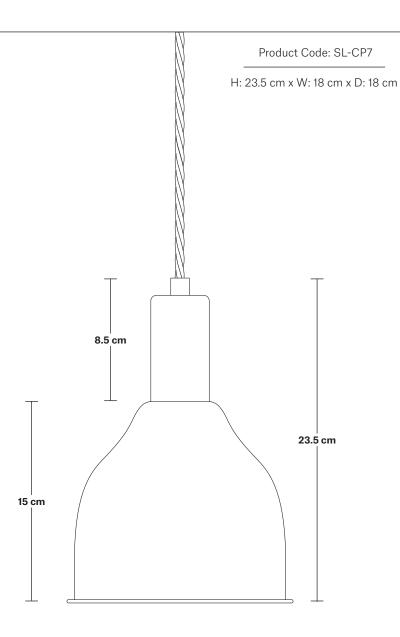
Holder Diameter: 4 cm / 1.6"

Holder Height: 10 cm / 4.1"

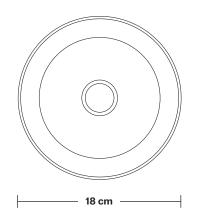
Ceiling Rose Diameter: 8 cm / 3"

Ceiling Rose Height: 2 cm / 0.8"

Sleek Cone Pendant - 7 Inch

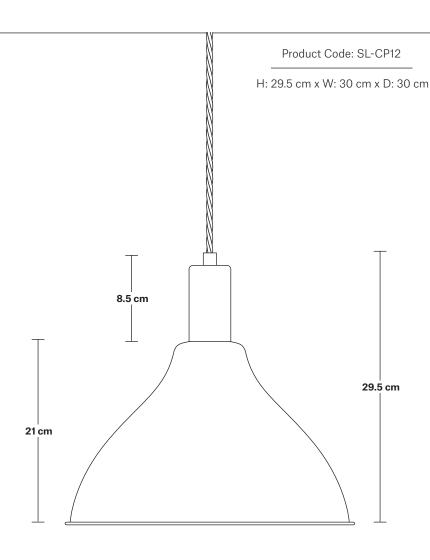




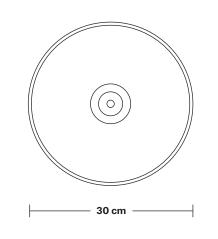


SPECIFICATIONS	INFORMATION	DIMENSIONS
We meet all UK and EU lighting and	Finishes: Brass, Pewter, Copper.	Shade Diameter: 18 cm / 7"
safety regulations.	Ready to be installed, installation required.	Shade Height (no holder): 15 cm / 6.1"
Our products are hand finished to ensure an authentic vintage look and therefore the may	Wall mount screws not included.	Holder Diameter: 4 cm / 1.6"
vary slightly from those shown in the images.	Holders available: Brass, Pewter, Copper.	Holder Height: 10 cm / 4.1"
Bulb required: Standard screw (E27) fitting, max 25W.	Flex: 1m Black Twisted Fabric Flex.	Ceiling Rose Diameter: 8 cm / 3"
Shade weight: 0.35 kg Holder weight: 0.2 kg	Ceiling rose: Brass, Pewter, Copper.	Ceiling Rose Height: 2 cm / 0.8"
Maximum weight: 0.55 kg		_

Sleek Cone Pendant - 12 Inch







Ceiling Rose Diameter: 8 cm / 3"

Ceiling Rose Height: 2 cm / 0.8"

SPECIFICATIONS INFORMATION DIMENSIONS We meet all UK and EU lighting and Finishes: Brass, Pewter. Shade Diameter: 30 cm / 12" safety regulations. Shade Height (no holder): 21 $\,$ cm / 8.3" Ready to be installed, installation required. Our products are hand finished to ensure an authentic vintage look and therefore the may Wall mount screws not included. Holder Diameter: 4 cm / 1.6" vary slightly from those shown in the images. Holders available: Brass, Pewter. Holder Height: 10 cm / 4.1"

Flex: 1m Black Twisted Fabric Flex.

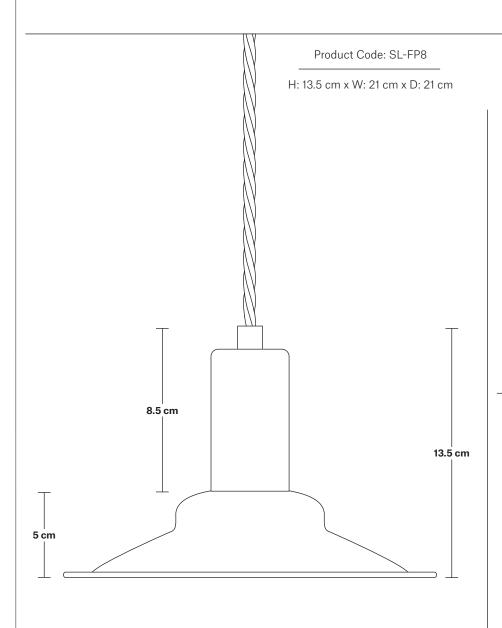
Ceiling rose: Brass, Pewter.

Bulb required: Standard screw (E27) fitting, max 25W.

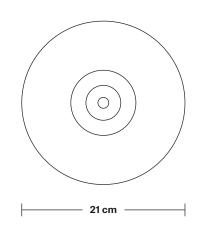
Shade weight: $0.85~\mathrm{kg}$ | Holder weight: $0.2~\mathrm{kg}$

Maximum weight: 1.05 kg

Sleek Flat Pendant - 8 Inch







SPECIFICATIONS INFORMATION DIMENSIONS

We meet all UK and EU lighting and safety regulations.

Our products are hand finished to ensure an authentic vintage look and therefore the may vary slightly from those shown in the images.

Bulb required: Standard screw (E27) fitting, max 25W.

Shade weight: 0.3 kg | Holder weight: 0.2 kg

Maximum weight: 0.5 kg

Finishes: Brass, Pewter, Copper.

Ready to be installed, installation required.

Wall mount screws not included.

Holders available: Brass, Pewter and Copper.

Flex: 1m Black Twisted Fabric Flex.

Ceiling rose: Brass, Pewter, Copper.

Shade Diameter: 21 cm / 8.2"

Shade Height (no holder): 5~cm / 2"

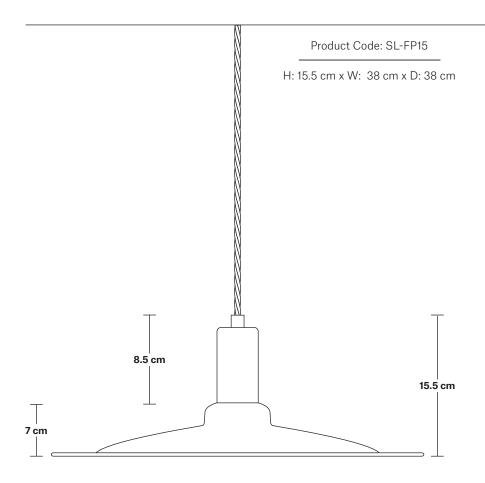
Holder Diameter: 4 cm / 1.6"

Holder Height: 10 cm / 4.1"

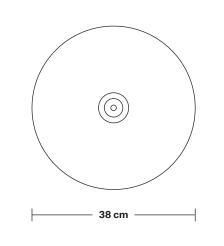
Ceiling Rose Diameter: 8 cm / 3"

Ceiling Rose Height: 2 cm / 0.8"

Sleek Flat Pendant - 15 Inch







Ceiling Rose Height: 2 cm / 0.8"

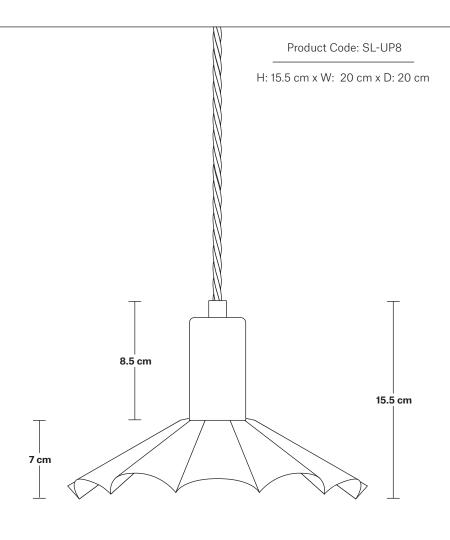
SPECIFICATIONS DIMENSIONS INFORMATION We meet all UK and EU lighting and Finishes: Brass, Pewter, Copper. Shade Diameter: 38 cm / 15" safety regulations. Shade Height (no holder): 7 cm / 2.8" Ready to be installed, installation required. Our products are hand finished to ensure an authentic vintage look and therefore the may Wall mount screws not included. Holder Diameter: 4 cm / 1.6" vary slightly from those shown in the images. Holders available: Brass, Pewter, Copper. Holder Height: 10 cm / 4.1" Bulb required: Standard screw (E27) fitting, Flex: 1m Black Twisted Fabric Flex. Ceiling Rose Diameter: 8 cm / 3"

Maximum weight: 1.1 kg

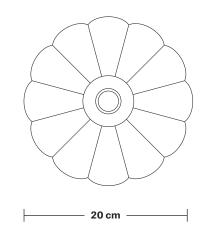
Shade weight: 0.9 kg | Holder weight: 0.2 kg

Ceiling rose: Brass, Pewter, Copper.

Sleek Umbrella Pendant - 8 Inch





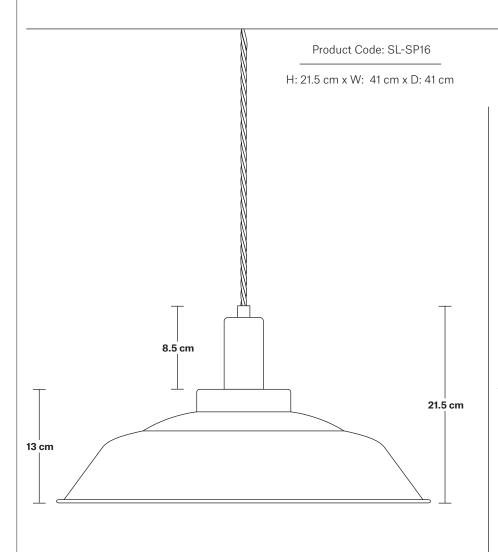


SPECIFICATIONS	INFORMATION	DIMENSIONS
We meet all UK and EU lighting and	Finishes: Brass, Pewter, Copper.	Shade Diameter: 20 cm / 8"
safety regulations.	Ready to be installed, installation required.	Shade Height (no holder): 7 cm / 2.6"
Our products are hand finished to ensure an authentic vintage look and therefore the may	Wall mount screws not included.	Holder Height: 10 cm / 4.1"
vary slightly from those shown in the images.	Holders available: Brass, Pewter, Copper.	Holder Diameter: 4 cm / 1.6"
Bulb required: Standard screw (E27) fitting, max 25W.	Flex: 1m Black Twisted Fabric Flex.	Ceiling Rose Diameter: 8 cm / 3"
Shade weight: 0.2 kg Holder weight: 0.2 kg	Ceiling rose: Brass, Pewter, Copper.	Ceiling Rose Height: 2 cm / 0.8"

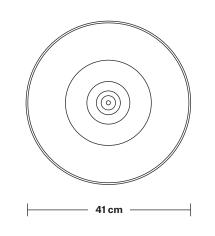
Maximum weight: 0.4 kg



Sleek Step Pendant - 16 Inch







SPECIFICATIONS INFORMATION DIMENSIONS We meet all UK and EU lighting and Finishes: Brass, Pewter, Light Pewter. Shade Diameter: 41 cm / 16"

safety regulations.

Our products are hand finished to ensure an authentic vintage look and therefore the may vary slightly from those shown in the images.

Bulb required: Standard screw (E27) fitting,

Shade weight: 1.2 kg Holder weight: 0.2 kg

Maximum weight: 1.4 kg

Ready to be installed, installation required.

Wall mount screws not included.

Holders available: Brass, Pewter, Copper.

Flex: 1m Black Twisted Fabric Flex.

Ceiling rose: Brass, Pewter, Copper.

Shade Height (no holder): 13 cm / 5.1"

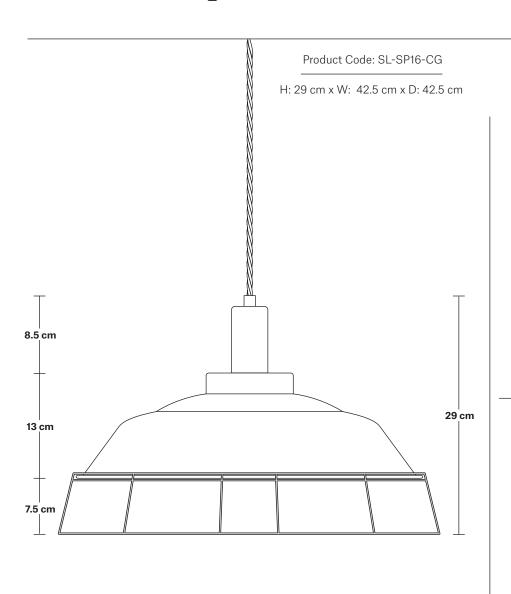
Holder Diameter: 4 cm / 1.6"

Holder Height: 10 cm / 4.1"

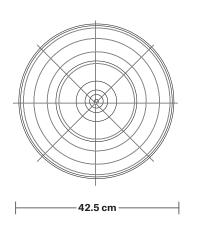
Ceiling Rose Diameter: 8 cm / 3"

Ceiling Rose Height: 2 cm / 0.8"

Sleek Step Pendant - 16 Inch - With Cage

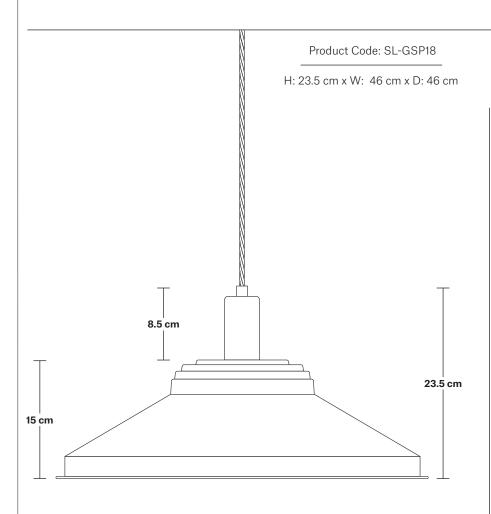




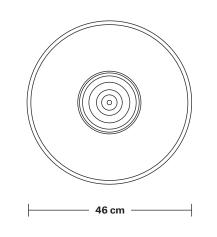


SPECIFICATIONS	INFORMATION	DIMENSIONS
We meet all UK and EU lighting and	Finishes: Brass, Pewter, Light Pewter.	Shade Diameter: 41 cm / 16"
safety regulations.	Ready to be installed, installation required.	Shade Height: (no holder): 13 cm / 5.1"
Our products are hand finished to ensure an authentic vintage look and therefore the may	Wall mount screws not included.	Holder Diameter: 4 cm / 1.6"
vary slightly from those shown in the images.	Holders available: Brass, Pewter, Copper.	Holder Height: 10 cm / 4.1"
Bulb required: Standard screw (E27) fitting, max 25W.	Flex: 1m Black Twisted Fabric Flex.	Ceiling Rose Diameter: 8 cm / 3"
Shade weight: 1.2 kg Holder weight: 0.2 kg	Ceiling rose: Brass, Pewter, Copper.	Ceiling Rose Height: 2 cm / 0.8"
Cage weight: 0.4 kg Max weight: 1.8 kg		Cage Diameter: 42.5 cm / 16.8"

Sleek Giant Step Pendant - 18 Inch



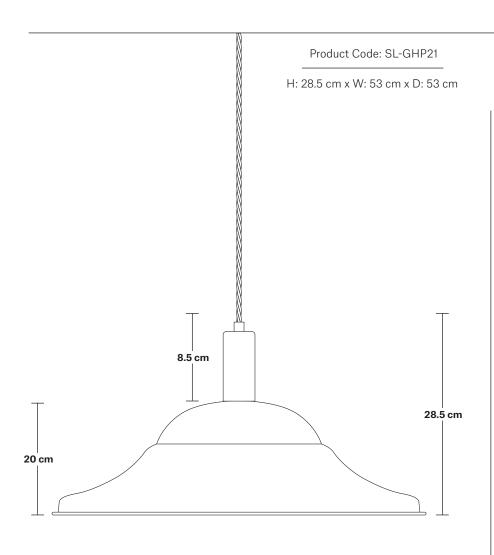




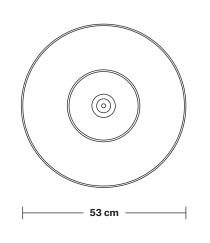
SPECIFICATIONS INFORMATION DIMENSIONS We meet all UK and EU lighting and Finishes: Brass, Pewter. Shade Diameter: 46 cm / 18" safety regulations. Ready to be installed, installation required. Shade Height (no holder): 15 cm / 6" Our products are hand finished to ensure an authentic vintage look and therefore the may Wall mount screws not included. Holder Diameter: 4 cm / 1.6" vary slightly from those shown in the images. Holders available: Brass, Pewter, Copper. Holder Height: 10 cm / 4.1" Bulb required: Standard screw (E27) fitting, Flex: 1m Black Twisted Fabric Flex. Ceiling Rose Diameter: 8 cm / 3" Ceiling Rose Height: 2 cm / 0.8" Shade weight: 1.4 kg Holder weight: 0.2 kg Ceiling rose: Brass, Pewter, Copper.

Maximum weight: 1.6 kg

Sleek Giant Hat Pendant - 21 Inch

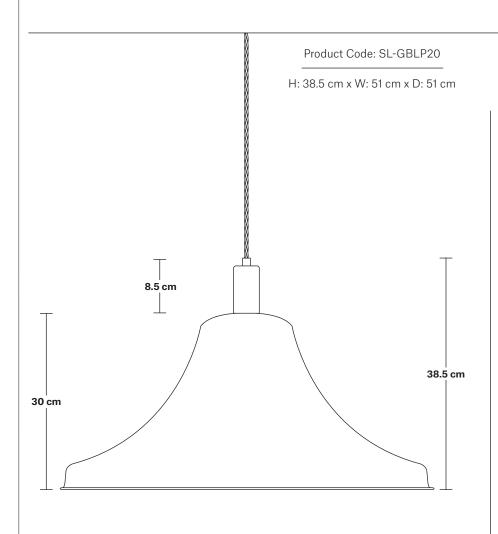




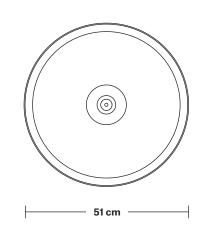


SPECIFICATIONS	INFORMATION	DIMENSIONS
We meet all UK and EU lighting and safety regulations.	Finishes: Brass, Pewter.	Shade Diameter: 53 cm / 21"
	Ready to be installed, installation required.	Shade Height (no holder): 20 cm / 7.9"
Our products are hand finished to ensure an authentic vintage look and therefore the may vary slightly from those shown in the images.	Wall mount screws not included.	Holder Diameter: 4 cm / 1.6"
	Holders available: Brass, Pewter, Copper.	Holder Height: 10 cm / 4.1"
Bulb required: Standard screw (E27) fitting, max 25W.	Flex: 1m Black Twisted Fabric Flex.	Ceiling Rose Diameter: 8 cm / 3"
Shade weight: 1.8 kg Holder weight: 0.2 kg	Ceiling rose: Brass, Pewter, Copper.	Ceiling Rose Height: 2 cm / 0.8"
Maximum weight: 2 kg		_

Sleek Giant Bell Pendant - 20 Inch







SPECIFICATIONS INFORMATION DIMENSIONS

We meet all UK and EU lighting and safety regulations.

Our products are hand finished to ensure an authentic vintage look and therefore the may vary slightly from those shown in the images.

Bulb required: Standard screw (E27) fitting, max 25W.

Shade weight: 1.8 kg | Holder weight: 0.2 kg

Maximum weight: 2.0 kg

Finishes: Brass, Pewter.

Ready to be installed, installation required.

Wall mount screws not included.

Holders available: Brass, Pewter, Copper.

Flex: 1m Black Twiste Fabric Flex.

Chain flex: 1m Black Round plastic and 1m Chain.

Ceiling rose: Brass Pewter, Copper.

Shade Diameter: 51 cm / 20"

Shade Height (no holder): 30 cm / 11.8"

Holder Diameter: 4 cm / 1.6"

Holder Height: 10 cm / 4.1"

Ceiling Rose Diameter: 8 cm / 3"

Ceiling Rose Height: 2 cm / 0.8"



Flush Mounts

Our range of pendant light fittings have been designed to emphasis the sharp lines, exposed hardware and raw sophistication indicative of the industrial style. Nevertheless, Industville endeavour to offer a variety of options to ensure the flexibility of the look to its clients

own individual projects. This can be utilised through our bespoke painting service alongside a variety of different finishes, holders, high quality fabric flex and light-bulbs to enable our customers to create a unique and personal light fitting to suit any space.

Brooklyn Outdoor & Bathroom 160 Barn 174 Swivel 186 Harbour Outdoor & Bathroom 190 Harbour Outdoor & Bathroom 194 Bulkhead 198

Specifications

- We meet all UK and EU lighting and safety regulations.
- Edison screw E27 lamp-holders are fitted as standard.
- All pendants are supplied complete with fitting this includes bulb holder, ceiling rose and 1m/39" of high quality black fabric flex (shade only option is available).
- Dimensions include any shades supplied complete with fitting.
- Code explanation to go here about the Holder code option

Please note: all our products are hand finished to ensure an authentic vintage look and therefore the may vary slightly from those shown in the images.

Brooklyn

These ceiling fittings are completely pre-wired and only require a small amount of assembly after connecting to the mains wiring:

- Once the wall holder is installed, unscrew the black ring.
- Hold the shade in place onto the

holder

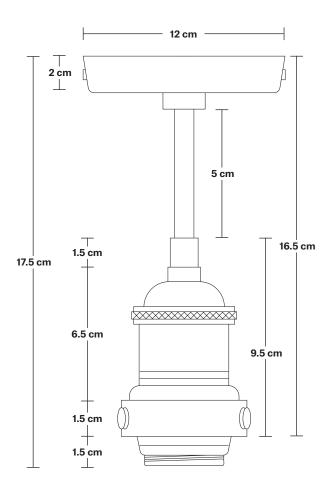
- Once in place, begin to screw the black ring.
- Once secure, it will hold the shade to the holder, your Flush Mount is now installed.

Flush Mount Holder 142 Dome 143 Cone 146 Flat 148 Umbrella 150 Step 151 Giant Step 153 Giant Hat 154 Giant Bell 155 Glass Funnel 156 Glass Dome 157 Balloon 158

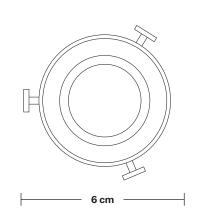
Brooklyn Flush Mount Holder

Product Code: BR-FM

H: 17.5 cm x W: 12 cm x D: 12 cm





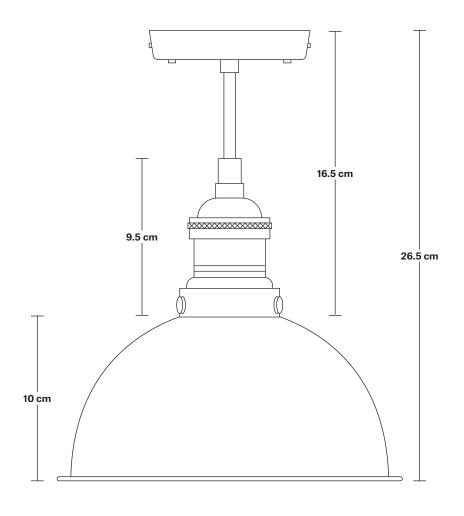


SPECIFICATIONS	INFORMATION	DIMENSIONS
We meet all UK and EU lighting and	Finishes: Brass, Pewter, Copper.	Holder Diameter: 12 cm / 4.7"
safety regulations.	Ready to be installed, installation required.	Holder Height: 17.5 cm / 6.9"
Our products are hand finished to ensure an authentic vintage look and therefore the may	Wall mount screws not included.	Ceiling Rose Diameter: 12 cm / 4.7"
vary slightly from those shown in the images.	Ceiling rose: Pewter.	Ceiling Rose Depth: 2 cm / 0.8"
Bulb required: Standard screw (E27) fitting, max 40W.		_
Weight: 0.5 kg	_	

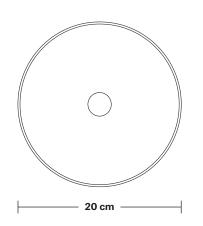
Brooklyn Dome Flush Mount - 8 Inch

Product Code: BR-DFM8

H: 26.5 cm x W: 20 cm x D: 20 cm







SPECIFICATIONS INFORMATION DIMENSIONS We meet all UK and EU lighting and Finishes: Brass, Pewter, Copper, Copper & Shade Diameter: 20 cm / 8" safety regulations. Pewter, Brass & Pewter. Shade Height (no holder): 10 cm / 4"

Our products are hand finished to ensure an authentic vintage look and therefore the may vary slightly from those shown in the images.

Bulb required: Standard screw (E27) fitting,

Shade weight: 0.4 kg Holder weight: 0.5 kg

Maximum weight: 0.9 kg

Ready to be installed, installation required.

Wall mount screws not included.

Holders available: Brass, Pewter, Copper.

Holder Diameter: 6 cm / 2.5"

Holder Height: 18 cm / 7.1"

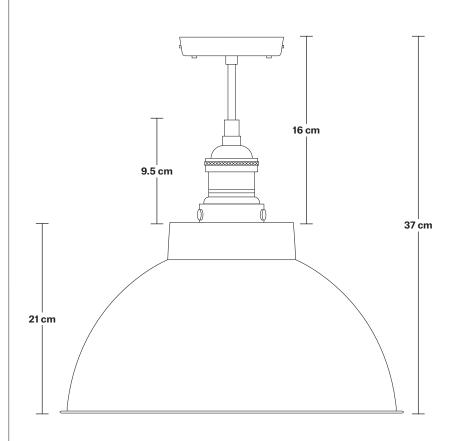
Ceiling Rose Diameter: 12 cm / 4.9"

Ceiling Rose Height: 2 cm / 0.8"

Brooklyn Dome Flush Mount - 13 Inch

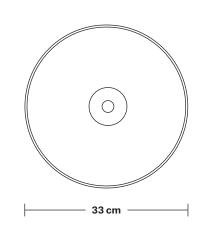
Product Code: BR-DFM13

H: 37 cm x W: 33 cm x D: 33 cm



Maximum weight: 1.6kg



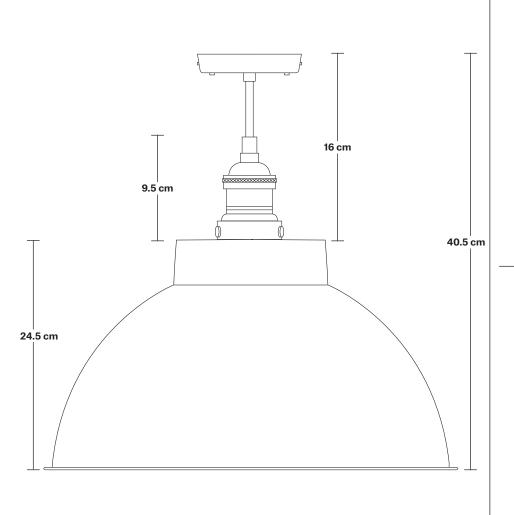


SPECIFICATIONS INFORMATION DIMENSIONS We meet all UK and EU lighting and Finishes: Brass, Pewter, Copper, Copper & Shade Diameter: 33 cm / 13" safety regulations. Pewter, Brass & Pewter. Shade Height (no holder): 21 cm / 8.3" Our products are hand finished to ensure an Ready to be installed, installation required. authentic vintage look and therefore the may Holder Diameter: 6 cm / 2.5" vary slightly from those shown in the images. Wall mount screws not included. Holder Height: 18 cm / 7.1" Bulb required: Standard screw (E27) fitting, Holders available: Brass, Pewter, Copper. Ceiling Rose Diameter: 12 cm / 4.9" Ceiling Rose Height: 2 cm / 0.8" Shade weight: 1.1kg Holder weight: 0.5 kg

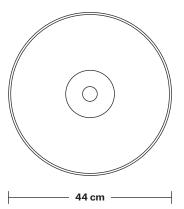
Brooklyn Dome Flush Mount - 17 Inch

Product Code: BR-DFM17

H: 40.5 cm x W: 44 cm x D: 44 cm







SPECIFICATIONS INFORMATION DIMENSIONS

We meet all UK and EU lighting and safety regulations.

Our products are hand finished to ensure an authentic vintage look and therefore the may vary slightly from those shown in the images.

Bulb required: Standard screw (E27) fitting, max 40W.

Shade weight: 1.3 kg | Holder weight: 0.5 kg

Maximum weight: 1.8 kg

Finishes: Brass, Pewter, Copper & Pewter, Brass & Pewter.

Ready to be installed, installation required.

Wall mount screws not included.

Holders available: Brass, Pewter, Copper.

Ceiling Rose: Pewter.

Shade Diameter: 44 cm / 17.3"

Shade Height (no holder): $24.5 \text{ cm} / 9.6^{\prime\prime}$

Holder Diameter: 6 cm / 2.5"

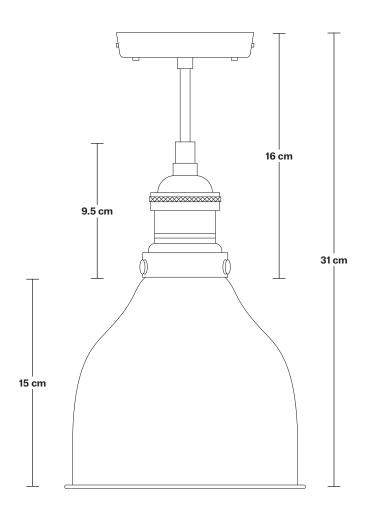
Holder Height: 18 cm / 7.1"

Ceiling Rose Diameter: 12 cm / 4.9"

Brooklyn Cone Flush Mount - 7 Inch

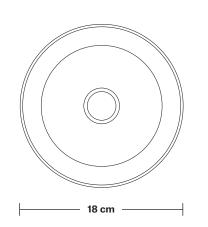
Product Code: BR-CFM7

H: 31 cm x W: 18 cm x D: 18 cm



Maximum weight: 0.85kg



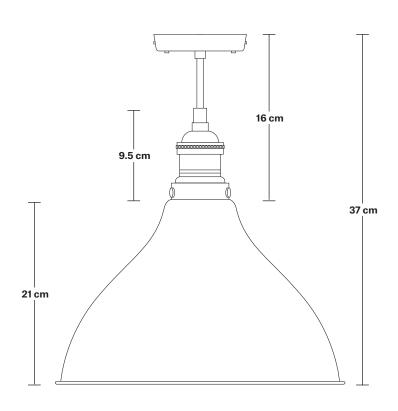


SPECIFICATIONS INFORMATION DIMENSIONS We meet all UK and EU lighting and Finishes: Brass, Pewter, Copper. Shade Diameter: 18 cm / 7" safety regulations. Shade Height (no holder): 15 cm / 6.1" Ready to be installed, installation required. Our products are hand finished to ensure an Holder Diameter: 6 cm / 2.5" authentic vintage look and therefore the may Wall mount screws not included. vary slightly from those shown in the images. Holders available: Brass, Pewter, Copper. Holder Height: 18 cm / 7.1" Bulb required: Standard screw (E27) fitting, Ceiling Rose Diameter: 12 cm / 4.9" Ceiling Rose Height: 2 cm / 0.8" Shade weight: 0.35 kg | Holder weight: 0.5 kg

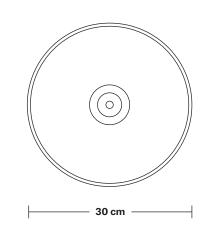
Brooklyn Cone Flush Mount - 12 Inch

Product Code: BR-CFM12

H: 30.5 cm x W: 30 cm x D: 30 cm





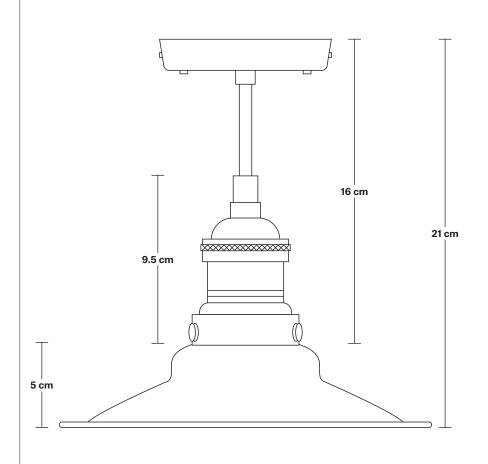


INFORMATION DIMENSIONS SPECIFICATIONS We meet all UK and EU lighting and Finishes: Brass, Pewter. Shade Diameter: 30 cm / 12" safety regulations. Shade Height (no holder): 21 cm / 8.3" Ready to be installed, installation required. Our products are hand finished to ensure an authentic vintage look and therefore the may Wall mount screws not included. Holder Diameter: 6 cm / 2.5" vary slightly from those shown in the images. Holders available: Brass, Pewter. Holder Height: 18 cm / 7.1" Bulb required: Standard screw (E27) fitting, Ceiling Rose Diameter: 12 cm / 4.9" Ceiling Rose Height: 2 cm / 0.8" Shade weight: 0.85 kg | Holder weight: 0.5 kg Maximum weight: 1.35 kg

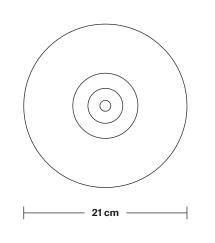
Brooklyn Flat Flush Mount - 8 Inch

Product Code: BR-FFM8

H: 21 cm x W: 21 cm x D: 21 cm







SPECIFICATIONS INFORMATION DIMENSIONS Shade Diameter: 21 cm / 8.2" We meet all UK and EU lighting and Finishes: Brass, Pewter, Copper.

safety regulations.

Our products are hand finished to ensure an authentic vintage look and therefore the may vary slightly from those shown in the images.

Bulb required: Standard screw (E27) fitting,

Shade weight: 0.3 kg | Holder weight: 0.5 kg

Maximum weight: 0.8 kg

Ready to be installed, installation required.

Wall mount screws not included.

Holders available: Brass, Pewter, Copper.

Shade Height (no holder): 5 cm / 2"

Holder Diameter: 6 cm / 2.5"

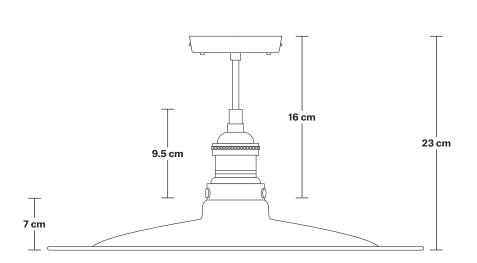
Holder Height: 18 cm / 7.1"

Ceiling Rose Diameter: 12 cm / 4.9"

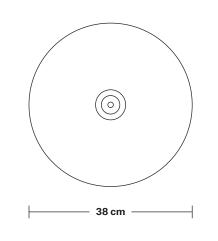
Brooklyn Flat Flush Mount - 15 Inch

Product Code: BR-FFM15

H: 23 cm x W: 38 cm x D: 38 cm







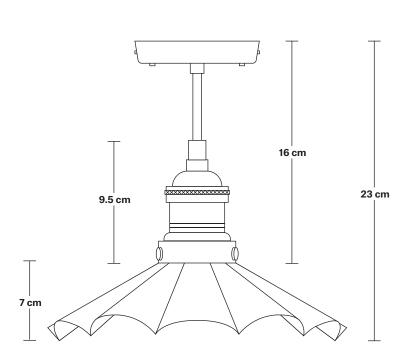
SPECIFICATIONS INFORMATION DIMENSIONS We meet all UK and EU lighting and Shade Diameter: 38 cm / 15" Finishes: Brass, Pewter, Copper. safety regulations. Shade Height (no holder): 7 cm / 2.8" Ready to be installed, installation required. Our products are hand finished to ensure an Holder Diameter: 6 cm / 2.5" authentic vintage look and therefore the may Wall mount screws not included. vary slightly from those shown in the images. Holder Height: 18 cm / 7.1" Holders available: Brass, Pewter, Copper. Bulb required: Standard screw (E27) fitting, Ceiling Rose Diameter: 12 cm / 4.9" Ceiling Rose Height: 2 cm / 0.8" Shade weight: 0.9 kg Holder weight: 0.5 kg

Maximum weight: 1.4 kg

Brooklyn Umbrella Flush Mount - 8 Inch

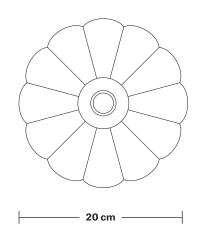
Product Code: BR-UFM8

H: 23 cm x W: 20 cm x D: 20 cm



Maximum weight: 0.7 kg



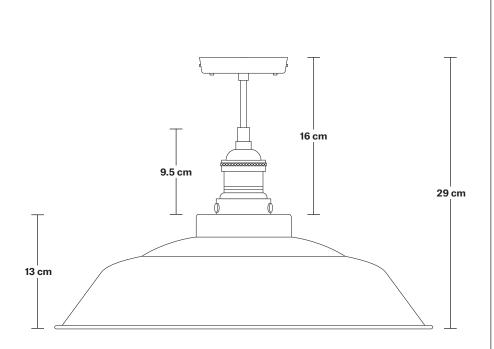


SPECIFICATIONS	INFORMATION	DIMENSIONS
We meet all UK and EU lighting and	Finishes: Brass, Pewter, Copper.	Shade Diameter: 20 cm / 8"
safety regulations.	Ready to be installed, installation required.	Shade Height (no holder): 7 cm / 2.6"
Our products are hand finished to ensure an authentic vintage look and therefore the may	Wall mount screws not included.	Holder Diameter: 6 cm / 2.5"
vary slightly from those shown in the images.	- Holders available: Brass, Pewter, Copper.	Holder Height: 18 cm / 7.1"
Bulb required: Standard screw (E27) fitting, max 40W.		Ceiling Rose Diameter: 12 cm / 4.9"
Shade weight: 0.2 kg Holder weight: 0.5 kg	3	Ceiling Rose Height: 2 cm / 0.8"

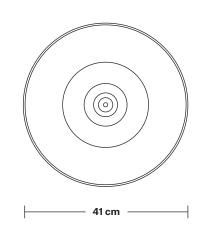
Brooklyn Step Flush Mount - 16 Inch

Product Code: BR-SFM16

H: 29 cm x W: 41 cm x D: 41 cm







SPECIFICATIONS INFORMATION DIMENSIONS

We meet all UK and EU lighting and safety regulations.

Our products are hand finished to ensure an authentic vintage look and therefore the may vary slightly from those shown in the images.

Bulb required: Standard screw (E27) fitting, max 40W.

Shade weight: 1.2 kg | Holder weight: 0.5 kg

Maximum weight: 1.7 kg

Finishes: Brass, Pewter, Light Pewter.

Ready to be installed, installation required.

Wall mount screws not included.

Holders available: Brass, Pewter, Copper.

Shade Diameter: 41 cm / 16"

Shade Height (no holder): 13 cm / 5.1"

Holder Diameter: $6\ cm\ /\ 2.5''$

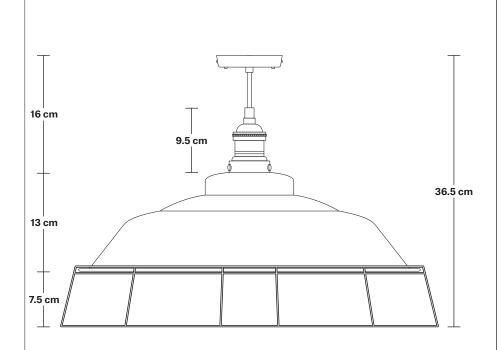
Holder Height: 18 cm / 7.1"

Ceiling Rose Diameter: 12 cm / 4.9"

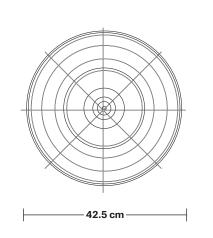
Brooklyn Step Flush Mount - 16 Inch - With Cage

Product Code: BR-SFM16-CG

H: 36.5 cm x W: 41 cm x D: 41 cm





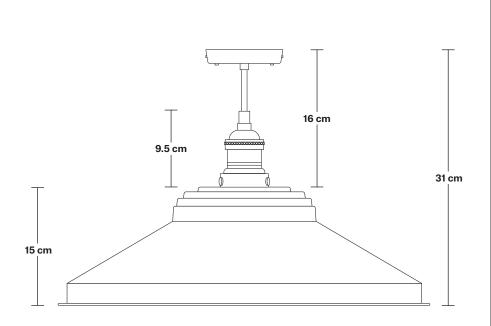


INFORMATION **DIMENSIONS SPECIFICATIONS** We meet all UK and EU lighting and Shade Diameter: 41 cm / 16" Finishes: Brass, Pewter, Light Pewter. safety regulations. Ready to be installed, installation required. Shade Height (no holder): 13 cm / 5.1" Our products are hand finished to ensure an authentic vintage look and therefore the may Wall mount screws not included. Holder Diameter: 6 cm / 2.5" vary slightly from those shown in the images. Holders available: Brass, Pewter, Copper. Holder Height: 18 cm / 7.1" Bulb required: Standard screw (E27) fitting, Ceiling Rose Diameter: 12 cm / 4.9" Shade weight: 1.2 kg Holder weight: 0.5 kg Ceiling Rose Height: 2 cm / 0.8" Cage weight: 0.4 kg Max weight: 2.1 kg Cage Diameter: 42.5 cm / 16.8"

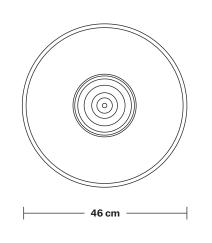
Brooklyn Giant Step Flush Mount - 18 Inch

Product Code: BR-GSFM18

H: 31 cm x W: 46 cm x D: 46 cm





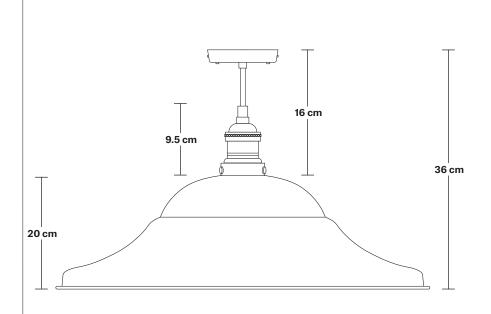


SPECIFICATIONS INFORMATION DIMENSIONS We meet all UK and EU lighting and Finishes: Brass, Pewter. Shade Diameter: 46 cm / 18" safety regulations. Ready to be installed, installation required. Shade Height (no holder): 15 cm / 6" Our products are hand finished to ensure an authentic vintage look and therefore the may Wall mount screws not included. Holder Diameter: 6 cm / 2.5" vary slightly from those shown in the images. Holders available: Brass, Pewter, Copper. Holder Height: 18 cm / 7.1" Bulb required: Standard screw (E27) fitting, Ceiling Rose Diameter: 12 cm / 4.9" Ceiling Rose Height: 2 cm / 0.8" Shade weight: 1.4 kg Holder weight: 0.5 kg Maximum weight: 1.9 kg

Brooklyn Giant Hat Flush Mount - 21 Inch

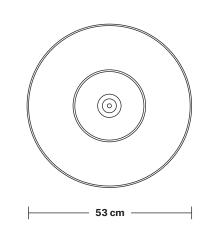
Product Code: BR-GHFM21

H: 36 cm x W: 53 cm x D: 53 cm



Maximum weight: 2.3 kg



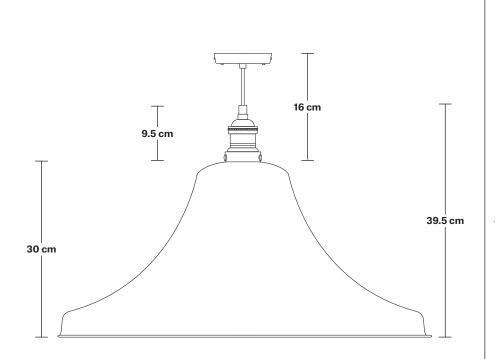


SPECIFICATIONS	INFORMATION	DIMENSIONS
We meet all UK and EU lighting and safety regulations.	Finishes: Brass, Pewter, Copper.	Shade Diameter: 53 cm / 21"
	Ready to be installed, installation required.	Shade Height (no holder): 20 cm / 7.9"
Our products are hand finished to ensure an authentic vintage look and therefore the may vary slightly from those shown in the images. Bulb required: Standard screw (E27) fitting, max 40W.	Wall mount screws not included.	Holder Diameter: 6 cm / 2.5"
	Holders available: Brass, Pewter.	Holder Height: 18 cm / 7.1"
		Ceiling Rose Diameter: 12 cm / 4.9"
Shade weight: 1.8 kg Holder weight: 0.5 kg		Ceiling Rose Height: 2 cm / 0.8"

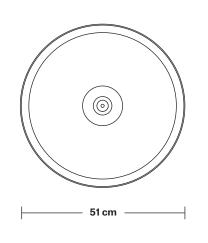
Brooklyn Giant Bell Flush Mount - 20 Inch

Product Code: BR-GBFM20

H: 39.5 cm x W: 51 cm x D: 51 cm







SPECIFICATIONS INFORMATION DIMENSIONS

We meet all UK and EU lighting and safety regulations.

Our products are hand finished to ensure an authentic vintage look and therefore the may vary slightly from those shown in the images.

Bulb required: Standard screw (E27) fitting, max 40W.

Shade weight: 1.8kg | **Holder weight:** 0.5 kg

Maximum weight: 2.3 kg

Finishes: Brass, Pewter.

Ready to be installed, installation required.

Wall mount screws not included.

Holders available: Brass, Pewter, Pewter Chain Holder.

Holder mount: Pewter.

Shade Diameter: 51 cm / 20"

Shade Height (no holder): 30 cm / 11.8"

Holder Diameter: 6 cm / 2.5"

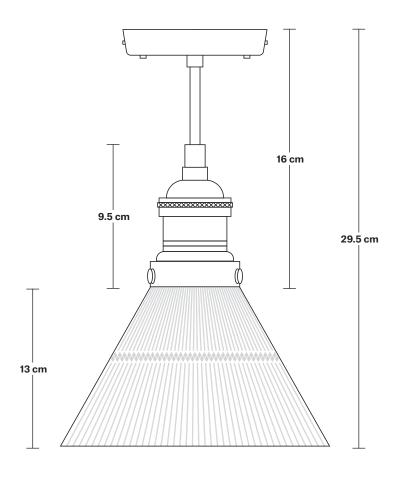
Holder Height: 18 cm / 7.1"

Ceiling Rose Diameter: 12 cm / 4.9"

Brooklyn Glass Funnel Flush Mount - 7 Inch

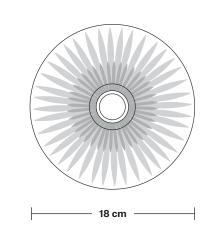
Product Code: BR-GLFFM7

H: 29.5 cm x W: 18 cm x D: 18 cm



Maximum weight: 1.1 kg



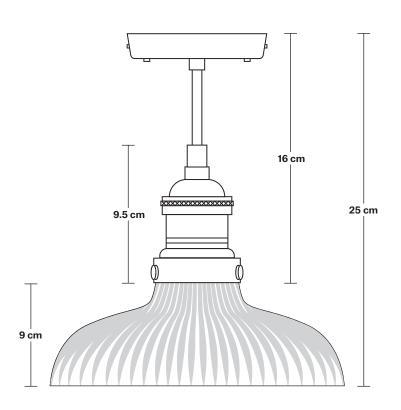


DIMENSIONS SPECIFICATIONS INFORMATION We meet all UK and EU lighting and Finishes: Glass. Shade Diameter: 18 cm / 7" safety regulations. Shade Height (no holder): 13 cm / 5.3" Ready to be installed, installation required. Our products are hand finished to ensure an Holder Diameter: 6 cm / 2.5" authentic vintage look and therefore the may Wall mount screws not included. vary slightly from those shown in the images. Holders available: Brass, Pewter, Copper. Holder Height: 18 cm / 7.1" Bulb required: Standard screw (E27) fitting, Ceiling rose: Pewter. Ceiling Rose Diameter: 12 cm / 4.9" Ceiling Rose Height: 2 cm / 0.8" Shade weight: 0.6 kg Holder weight: 0.5 kg

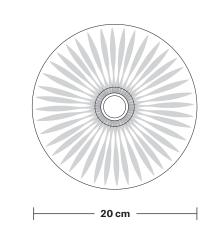
Brooklyn Glass Dome Flush Mount - 8 Inch

Product Code: BR-GLDFM8

H: 25 cm x W: 20 cm x D: 20 cm







SPECIFICATIONS INFORMATION DIMENSIONS We meet all UK and EU lighting and Shade Diameter: 20 cm / 8" Finishes: Glass.

safety regulations.

Our products are hand finished to ensure an authentic vintage look and therefore the may vary slightly from those shown in the images.

Bulb required: Standard screw (E27) fitting,

Shade weight: 0.65 kg | Holder weight: 0.5 kg

Maximum weight: 1.15 kg

Ready to be installed, installation required.

Wall mount screws not included.

Holders available: Brass, Pewter, Copper.

Holder mount: Pewter.

Shade Height (no holder): 9 cm / 3.5"

Holder Diameter: 6 cm / 2.5"

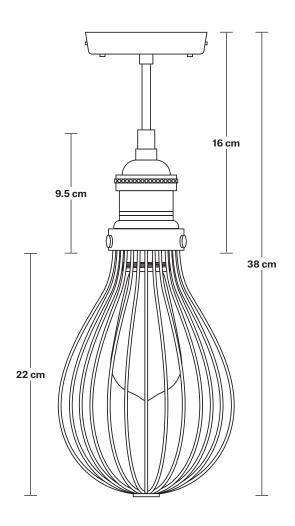
Holder Height: 18 cm / 7.1"

Ceiling Rose Diameter: 12 cm / 4.9"

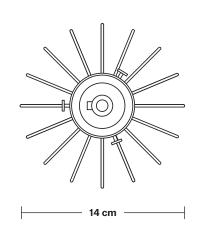
Brooklyn Balloon Cage Flush Mount - 6 Inch

Product Code: BR-BCFM6

H: 38 cm x W: 14 cm x D: 14 cm







SPECIFICATIONS INFORMATION DIMENSIONS

We meet all UK and EU lighting and safety regulations.

Our products are hand finished to ensure an authentic vintage look and therefore the may vary slightly from those shown in the images.

Bulb required: Standard screw (E27) fitting, max 40W.

Shade weight: 0.25 kg | Holder weight: 0.5 kg

Maximum weight: 0.75 kg

Finishes: Pewter, Copper.

Ready to be installed, installation required.

Wall mount screws not included.

Holders available: Brass, Pewter, Copper.

Ceiling rose: Pewter.


Shade Diameter: 14 cm / 5.5"

Shade Height (no holder): 22 cm / 8.6"

Holder Diameter: 6 cm / 2.5"

Holder Height: 18 cm / 7.1"

Ceiling Rose Diameter: 12 cm / 4.9"



Brooklyn Outdoor & Bathroom

These ceiling fittings are completely pre-wired and only require a small amount of assembly after connecting to the mains wiring:

- Once the Flushmount is installed, unscrew the black ring.
- Hold the shade in place onto the holder.
- After holding the shade in its place, place the threaded metal ring beneath the shade (if you don't want to have a shade, simply screw the threaded metal ring directly on the

holder).

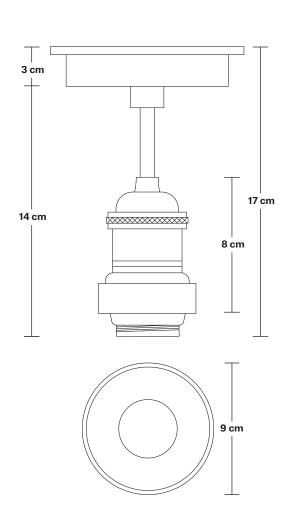
- Once in place, begin to screw the black ring.
- Once secure, it will hold the shade and the threaded metal ring to the holder.
- Once in place, install the bulb.
- After installing the bulb, screw in the glass cover.
- Once secure, your Flush Mount is now installed.

Flush Mount Holder -Tube 162 Flush Mount Holder -Globe 163 Tube Glass 164 Globe Glass 165 Dome 166 Step 169 Giant Step 170 Giant Hat 171 Giant Bell 172

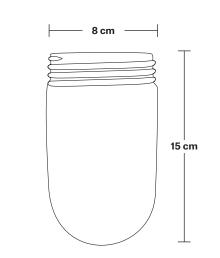
Brooklyn Outdoor & Bathroom Flush Mount Holder - Tube Glass

Product Code: BR-IP65-FMH

H: 17 cm x W: 13.5 cm x D: 13.5 cm





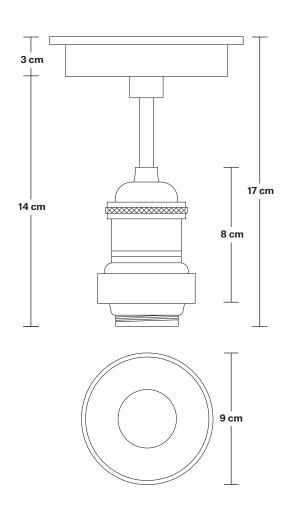


SPECIFICATIONS	INFORMATION	DIMENSIONS
We meet all UK and EU lighting and	Finishes: Brass, Pewter, Copper.	Holder Diameter: 6 cm / 2.5"
safety regulations.	Ready to be installed, installation required.	Holder Height: 17 cm / 6.6"
Our products are hand finished to ensure an authentic vintage look and therefore the may vary slightly from those shown in the images.	Wall mount screws not included.	Ceiling Rose Diameter: 13.5 cm / 5.3"
	Ceiling rose: Pewter.	Ceiling Rose Height: 3 cm / 1.2"
Bulb required: Standard screw (E27) fitting, max 40W.	IP rating: IP65 with Tube glass.	
Holder weight: 0.87 kg Glass weight: 0.3 kg		_

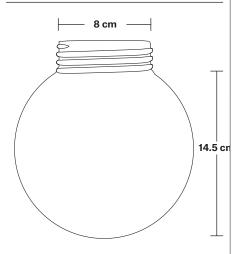
Brooklyn Outdoor & Bathroom Flush Mount Holder - Globe Glass

Product Code: BR-IP65-FMH-GLG

H: 17 cm x W: 13.5 cm x D: 13.5 cm





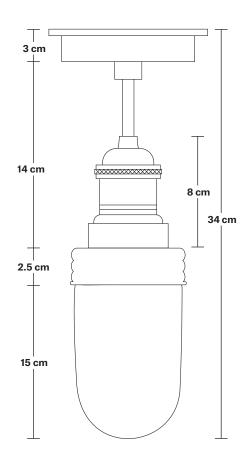


SPECIFICATIONS	INFORMATION	DIMENSIONS
We meet all UK and EU lighting and	Finishes: Brass, Pewter, Copper.	Holder Diameter: 6 cm / 2.5"
Safety regulations. Our products are hand finished to ensure an authentic vintage look and therefore the may vary slightly from those shown in the images. Bulb required: Standard screw (E27) fitting, max 40W.	Ready to be installed, installation required.	Holder Height: 17 cm / 6.6"
	Wall mount screws not included.	Ceiling Rose Diameter: 13.5 cm / 5.3"
	Ceiling rose: Pewter.	Ceiling Rose Height: 3 cm / 1.2"
	IP rating: IP65 with Globe glass.	_
Holder weight: 0.87 kg Glass weight: 0.3 kg		

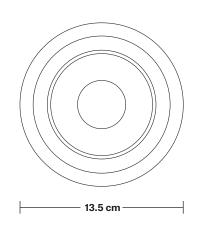
Brooklyn Outdoor & Bathroom Flush Mount

Product Code: BR-IP65-FM

H: 34 cm x W: 13.5 cm x D: 13.5 cm





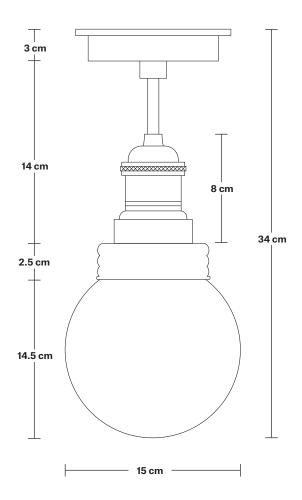


SPECIFICATIONS	INFORMATION	DIMENSIONS
We meet all UK and EU lighting and	Finishes: Brass, Pewter, Copper.	Holder Diameter: 6 cm / 2.5"
safety regulations.	Ready to be installed, installation required.	Holder Height: 17 cm / 6.6"
Our products are hand finished to ensure an authentic vintage look and therefore the may	Wall mount screws not included.	Ceiling Rose Diameter: 13.5 cm / 5.3"
vary slightly from those shown in the images.	Ceiling rose: Pewter.	Ceiling Rose Height: 3 cm / 1.2"
Bulb required: Standard screw (E27) fitting, max 40W.	IP rating: IP65 with glass.	_
Weight: 0.9 kg		_

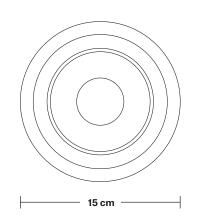
Brooklyn Outdoor & Bathroom Flush Mount -Globe Glass

Product Code: BR-IP65-FM-GLG

H: 34 cm x W: 15 cm x D: 15 cm





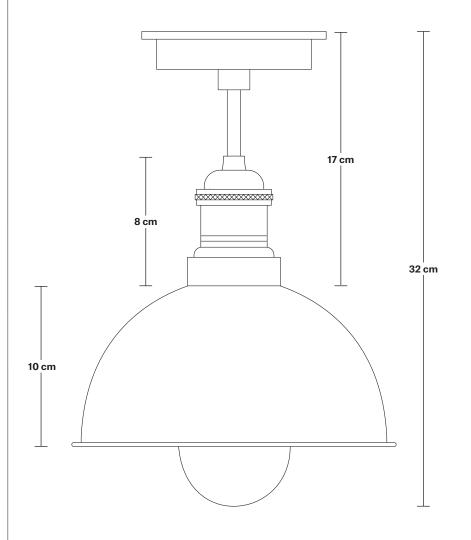


SPECIFICATIONS	INFORMATION	DIMENSIONS
We meet all UK and EU lighting and	Finishes: Brass, Pewter, Copper.	Holder Diameter: 6 cm / 2.5"
safety regulations.	Ready to be installed, installation required.	Holder Height: 17 cm / 6.6"
Our products are hand finished to ensure an authentic vintage look and therefore the may	Wall mount screws not included.	Ceiling Rose Diameter: 13.5 cm / 5.3"
vary slightly from those shown in the images.	Ceiling rose: Pewter.	Ceiling Rose Height: 3 cm / 1.2"
Bulb required: Standard screw (E27) fitting, max 40W.	IP rating: IP65 with Globe glass.	
Weight: 0.9 kg		_

Brooklyn Outdoor & Bathroom Dome Flush Mount - 8 Inch - Tube Glass

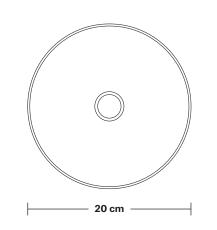
Product Code: BR-IP65-DFM8

H: 32 cm x W: 20 cm x D: 20 cm



Maximum weight: 1.3 kg



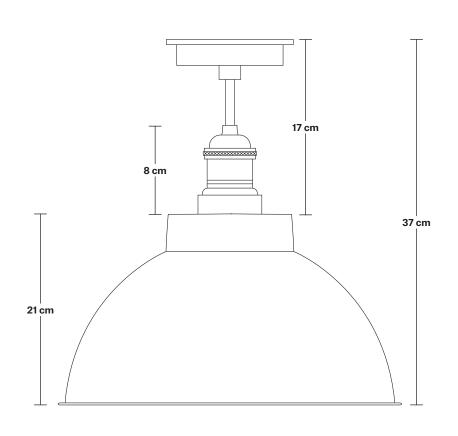


SPECIFICATIONS INFORMATION DIMENSIONS We meet all UK and EU lighting and Finishes: Brass, Copper, Pewter & Copper, Shade Diameter: 20 cm / 8" safety regulations. Pewter & Brass. Shade Height (no holder): 10 cm / 4" Our products are hand finished to ensure an Ready to be installed, installation required. authentic vintage look and therefore the may Holder Diameter: 6 cm / 2.5" vary slightly from those shown in the images. Wall mount screws not included. Holder Height: 17 cm / 6.6" Bulb required: Standard screw (E27) fitting, Holders available: Brass, Pewter, Copper. Ceiling Rose Diameter: 13.5 cm / 5.3" Ceiling rose: Pewter. Holder weight: 0.9 kg Shade weight: 0.4 kg Ceiling Rose Height: 3 cm / 1.2" IP rating: IP65 with Tube glass.

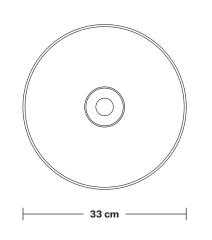
Brooklyn Outdoor & Bathroom Dome Flush Mount - 13 Inch

Product Code: BR-IP65-DFM13

H: 37 cm x W: 33 cm x D: 33 cm







SPECIFICATIONS INFORMATION DIMENSIONS We meet all UK and EU lighting and Finishes: Brass, Copper, Copper & Pewter, Shade Diameter: 33 cm / 13" Brass & Pewter.

safety regulations.

Our products are hand finished to ensure an authentic vintage look and therefore the may vary slightly from those shown in the images.

Bulb required: Standard screw (E27) fitting,

Holder weight: 0.9 kg Shade weight: 1.1 kg

Maximum weight: 2 kg

Ready to be installed, installation required.

Wall mount screws not included.

Holders available: Brass, Pewter, Copper.

Ceiling rose: Pewter.

IP rating: IP65 with glass (Tube, Globe).

Shade Height (no holder): 21 cm / 8.3"

Holder Diameter: 6 cm / 2.5"

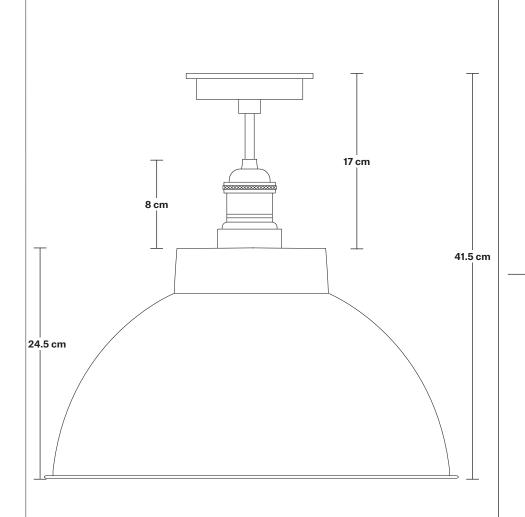
Holder Height: 17 cm / 6.6"

Ceiling Rose Diameter: 13.5 cm / 5.3"

Brooklyn Outdoor & Bathroom Dome Flush Mount - 17 Inch

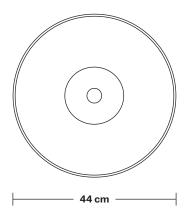
Product Code: BR-IP65-DFM17

H: 41.5 cm x W: 44 cm x D: 44 cm



Maximum weight: 3 kg



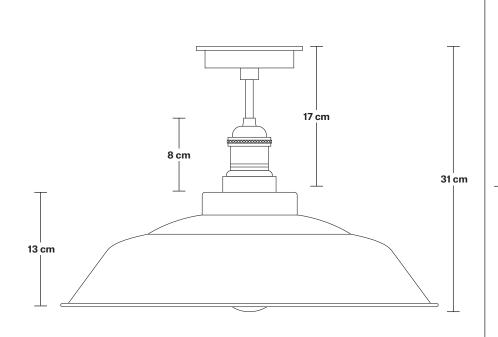


SPECIFICATIONS INFORMATION DIMENSIONS Finishes: Brass, Copper & Pewter, Brass & We meet all UK and EU lighting and Shade Diameter: 44 cm / 17.3" safety regulations. Pewter. Shade Height (no holder): 24.5 cm / 9.6" Our products are hand finished to ensure an Ready to be installed, installation required. authentic vintage look and therefore the may Holder Diameter: 6 cm / 2.5" vary slightly from those shown in the images. Wall mount screws not included. Holder Height: 17 cm / 6.6" Bulb required: Standard screw (E27) fitting, Holders available: Brass, Pewter, Copper. Ceiling Rose Diameter: 13.5 cm / 5.3" Ceiling rose: Pewter. Holder weight: 0.9 kg Shade weight: 2.1 kg Ceiling Rose Height: 3 cm / 1.2" IP rating: IP65 with glass (Tube, Globe).

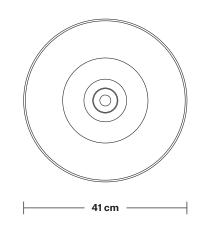
Brooklyn Outdoor & Bathroom Step Flush Mount - 16 Inch

Product Code: BR-IP65-SFM16

H: 31 cm x W: 41 cm x D: 41 cm







SPECIFICATIONS INFORMATION DIMENSIONS

We meet all UK and EU lighting and safety regulations.

Our products are hand finished to ensure an authentic vintage look and therefore the may vary slightly from those shown in the images.

Bulb required: Standard screw (E27) fitting, max 40W.

Shade weight: 1.2 kg | Holder weight: 0.9 kg

Maximum weight: 2.1 kg

Finishes: Brass.

Ready to be installed, installation required.

Wall mount screws not included.

Holders available: Brass, Pewter.

Ceiling rose: Pewter.

IP rating: IP65 with glass (Tube, Globe).

Shade Diameter: 41 cm / 16"

Shade Height (no holder): 13 cm / 5.1"

Holder Diameter: 6 cm / 2.5"

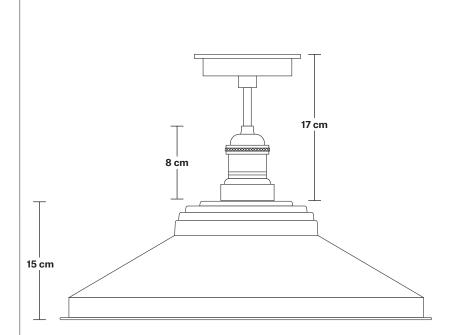
Holder Height: 17 cm / 6.6"

Ceiling Rose Diameter: 13.5 cm / 5.3"

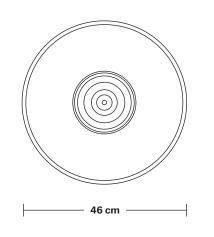
Brooklyn Outdoor & Bathroom Giant Step Flush Mount - 18 Inch

Product Code: BR-IP65-GSFM18

H: 32 cm x W: 46 cm x D: 46 cm







SPECIFICATIONS INFORMATION DIMENSIONS

We meet all UK and EU lighting and safety regulations.

Our products are hand finished to ensure an authentic vintage look and therefore the may vary slightly from those shown in the images.

Bulb required: Standard screw (E27) fitting, max 40W.

Shade weight: 1.4 kg | Holder weight: 0.9 kg

Maximum weight: 2.3 kg

Finishes: Brass.

Ready to be installed, installation required.

Wall mount screws not included.

Holders available: Brass, Pewter.

Ceiling rose: Pewter.

IP rating: IP65 with glass (Tube, Globe).

Shade Diameter: 46 cm / 18"

Shade Height (no holder): 15 cm / 6"

Holder Diameter: 6 cm / 2.5"

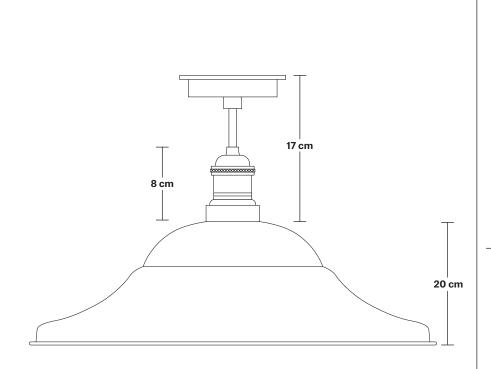
Holder Height: 17 cm / 6.6"

Ceiling Rose Diameter: 13.5 cm / 5.3"

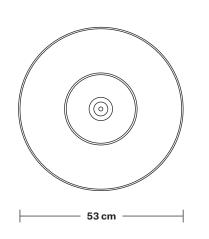
Brooklyn Outdoor & Bathroom Giant Hat Flush Mount - 21 Inch

Product Code: BR-IP65-GHFM21

H: 37 cm x W: 53 cm x D: 53 cm







SPECIFICATIONS INFORMATION DIMENSIONS

We meet all UK and EU lighting and safety regulations.

Our products are hand finished to ensure an authentic vintage look and therefore the may vary slightly from those shown in the images.

Bulb required: Standard screw (E27) fitting, max 40W.

Shade weight: 1.8 kg | Holder weight: 0.9 kg

Maximum weight: 2.7 kg

Finishes: Brass.

Ready to be installed, installation required.

Wall mount screws not included.

Holders available: Brass, Pewter.

Ceiling rose: Pewter.

IP rating: IP65 with glass (Tube, Globe).

Shade Diameter: 53 cm / 21"

Shade Height (no holder): 20 cm / 7.9"

Holder Diameter: 6 cm / 2.5"

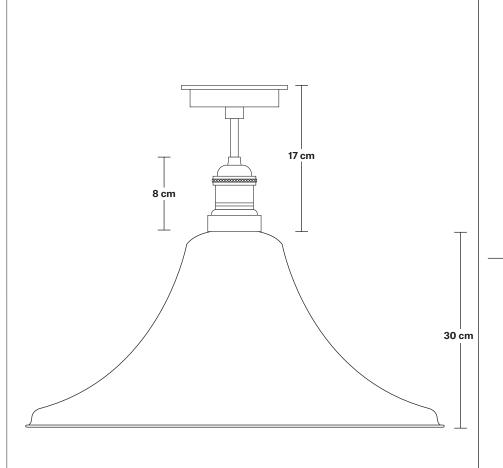
Holder Height: 17 cm / 6.6"

Ceiling Rose Diameter: 13.5 cm / 5.3"

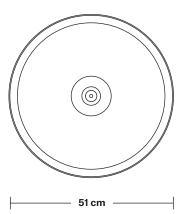
Brooklyn Outdoor & Bathroom Giant Bell Flush Mount - 20 Inch

Product Code: BR-IP65-GBLFM20

H: 47 cm x W: 51 cm x D: 51 cm







SPECIFICATIONS INFORMATION DIMENSIONS

We meet all UK and EU lighting and safety regulations.

Our products are hand finished to ensure an authentic vintage look and therefore the may vary slightly from those shown in the images.

Bulb required: Standard screw (E27) fitting, max 40W.

Shade weight: 1.8 kg Holder weight: 0.9 kg

Finishes: Brass.

Ready to be installed, installation required.

Wall mount screws not included.

Holders available: Brass, Pewter.

Ceiling rose: Pewter.

IP rating: IP65 with glass (Tube, Globe).

Shade Diameter: 51 cm / 20"

Shade Height (no holder): 30 cm / 11.8"

Holder Diameter: 6 cm / 2.5"

Holder Height: 17 cm / 6.6"

Ceiling Rose Diameter: 13.5 cm / 5.3"

Ceiling Rose Height: 3 cm / 1.2"

Maximum weight: 2.7 kg



Barn

These ceiling fittings are completely pre-wired and only require a small amount of assembly after connecting to the mains wiring:

- Remove side screws from the ceiling bracket using a Philips screwdriver.
- Detach the ceiling rose from the bulb holder.
- Thread the bulb holder through the shade.

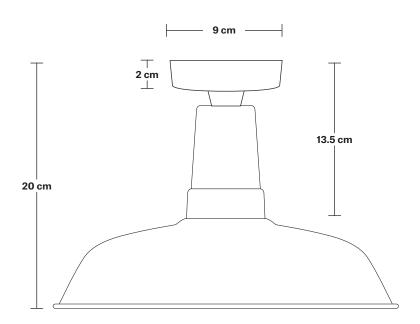
- Attach the mounting bracket to the ceiling with mounting screws (not provided).
- Make the connections as per the wiring instructions.
- After tucking back, the wiring in the ceiling, Attach the ceiling canopy to the mounting bracket with the help of mounting screws (not provided).
- Install the bulb, your Farmhouse Flush Mount is now installed.

Farmhouse 176

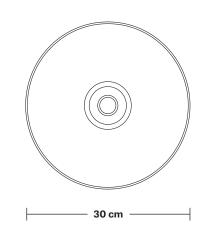
Barn Farmhouse Flush Mount - 12 Inch

Product Code: BN-FHFM12

H: 20 cm x W: 30 cm x D: 30 cm







SPECIFICATIONS	INFORMATION	DIMENSIONS
We meet all UK and EU lighting and	Finishes: Brass, Pewter.	Shade Diameter: 30 cm / 11.8"
safety regulations.	Ready to be installed, installation required.	Shade Height (no holder): 20 cm / 7.9"
Our products are hand finished to ensure an authentic vintage look and therefore the may	Wall mount screws not included.	Ceiling Mount Diameter: 9 cm / 3.6"
vary slightly from those shown in the images. Bulb required: Standard screw (E27) fitting, max 40W.	Holders available: Brass, Pewter.	Holder Diameter: 4 cm / 1.6"
		Holder Height: 11 cm / 4.3"
Shade weight: 0.69 kg Holder weight: 0.2 kg		
Maximum weight: 0.89 kg		1



Barn

These ceiling fittings are completely pre-wired and only require a small amount of assembly after connecting to the mains wiring:

- Remove side screws from the ceiling bracket using a Philips screwdriver.
- Detach the ceiling rose from the bulb holder.
- Thread the bulb holder through the shade.

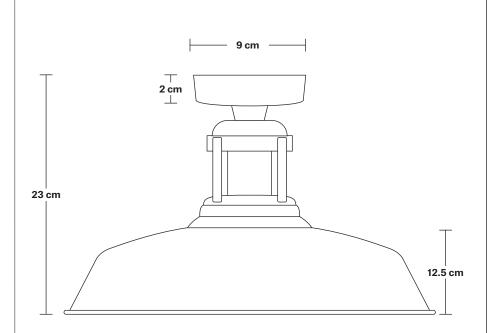
- Attach the mounting bracket to the ceiling with mounting screws (not provided).
- Make the connections as per the wiring's instructions.
- After tucking back, the wiring in the ceiling, Attach the ceiling canopy to the mounting bracket with the help of mounting screws

Slotted 180

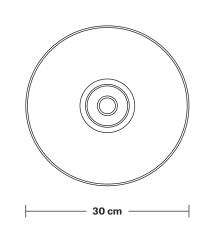
Barn Slotted Flush Mount - 12 Inch

Product Code: BN-SLFM12

H: 23 cm x W: 30 cm x D: 30 cm







SPECIFICATIONS	INFORMATION	DIMENSIONS
We meet all UK and EU lighting and	Finishes: Brass, Pewter.	Shade Diameter: 30 cm / 11.8"
safety regulations.	Ready to be installed, installation required.	Shade Height (no holder): 23 cm / 9"
Our products are hand finished to ensure an authentic vintage look and therefore the may	Wall mount screws not included.	Ceiling Mount Diameter: 9 cm / 3.5"
vary slightly from those shown in the images.	Holders available: Brass, Pewter.	Holder Diameter: 4 cm / 1.6"
Bulb required: Standard screw (E27) fitting, max 40W.		Holder Height: 11 cm / 4.3"
Shade weight: 0.63 kg Holder weight: 0.2 kg		
Maximum weight: 0.83 kg		I



Barn

These ceiling fittings are completely pre-wired and only require a small amount of assembly after connecting to the mains wiring:

- Remove side screws from the ceiling bracket using a Philips screwdriver.
- Make the connections as per the wiring's instructions.
- After tucking back, the wiring in the ceiling, attach the ceiling canopy to the mounting bracket with the help of mounting screws (not provided).

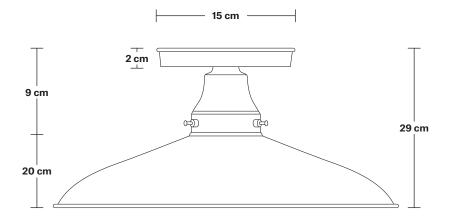
- Once the flush mount holder is installed, unscrew the three copper screws.
- Unscrew the black ring.
- Hold the shade in place.
- Once in place, begin to screw the black ring.
- Screw back the three small screws.
- Once secure it will hold the shade to the holder, your Barn Flush Mount is now installed.

Stem 184

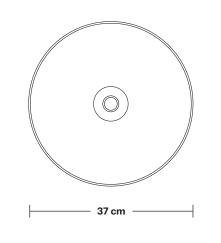
Barn Stem Flush Mount - 15 Inch

Product Code: BN-STFM15

H: 29 cm x W: 37 cm x D: 37 cm







SPECIFICATIONS	INFORMATION	DIMENSIONS
We meet all UK and EU lighting and	Finishes: Pewter	Shade Diameter: 37 cm / 14.6"
safety regulations.	Ready to be installed, installation required.	Shade Height (no holder): 20 cm / 7.9"
Our products are hand finished to ensure an authentic vintage look and therefore the may vary slightly from those shown in the images.	Wall mount screws not included.	Ceiling Mount Diameter: 15 cm / 5.9"
Bulb required: Standard screw (E27) fitting, max 40W.	Holder available: Copper.	_
Shade weight: 0.85 kg Holder weight: 0.25 kg		
Maximum weight: 1.1 kg		





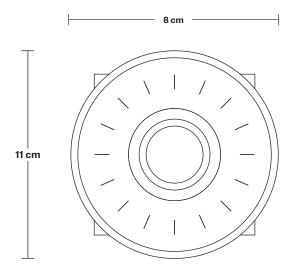
These fittings are completely pre-wired and only require installation of the bulb after connection to the mains wiring.

Single 188
Double 189

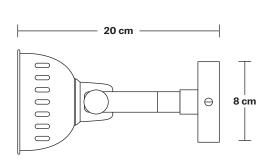
Swivel Spotlight Flush Mount/Wall Light - Single

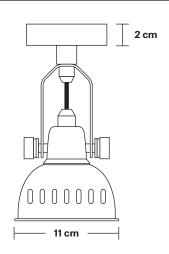
Product Code: SW-SFM-S

H: 20 cm x W: 11 cm x D: 18 cm







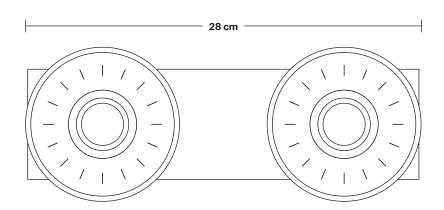


SPECIFICATIONS	INFORMATION	DIMENSIONS
We meet all UK and EU lighting and	Finishes: Pewter.	Shade Diameter: 11 cm / 4.3"
Our products are hand finished to ensure an authentic vintage look and therefore the may vary slightly from those shown in the images.	Ready to be installed, installation required.	Shade Height (no holder): 12 cm / 4.7"
	Wall mount screws not included.	Ceiling Rose Height: 8 cm / 3.1"
	- Wall Mount: Pewter.	Ceiling Rose Width: 8 cm / 3.1"
Bulb required: Standard screw (E27) fitting, max 40W.		Ceiling Rose Diameter: 8 cm / 3.2"
Maximum weight: 0.63 kg	-	

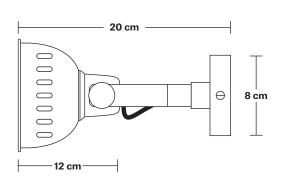
Swivel Spotlight Flush Mount/Wall Light - Double

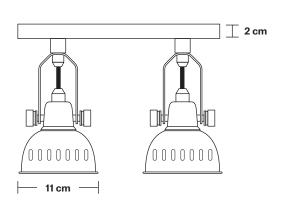
Product Code: SW-SFM-D

H: 20 cm x W: 28 cm x D: 11 cm









SPECIFICATIONS	INFORMATION	DIMENSIONS
We meet all UK and EU lighting and	Finishes: Pewter.	Shade Diameter: 11 cm / 4.3"
safety regulations.	Ready to be installed, installation required.	Shade Height (no holder): 12 cm / 4.7
Our products are hand finished to ensure an authentic vintage look and therefore the may vary slightly from those shown in the images.	Wall mount screws not included.	Ceiling Rose Height: 8 cm / 3.2"
vary slightly from those shown in the images.	- Wall Mount: Pewter.	Ceiling Rose Width: 28 cm / 11"
Bulb required: Standard screw (E27) fitting, max 40W.		_
Maximum weight: 1.3 kg	-	

Harbour

These ceiling fittings are completely pre-wired and only require a small amount of assembly after connecting to the mains wiring:

- Once the wall holder is installed, install the bulb.
- After installing the bulb screw in the glass cover taking extra care not

to screw too tightly and not using too much force.

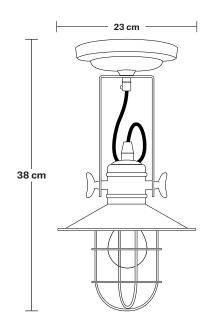
- Affix the cage by twisting it on to the wall holder.
- Once secure, your Wall Light is now installed.

Harbour 192

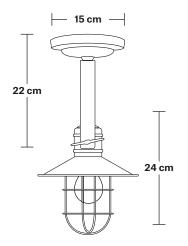
Harbour Flush Mount/Wall Light - 6 Inch

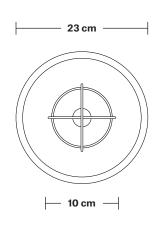
Product Code: HR-WLFM6

H: 38 cm x W: 23 cm x D: 23 cm









SPECIFICATIONS	INFORMATION	DIMENSIONS
We meet all UK and EU lighting and safety regulations. Our products are hand finished to ensure an authentic vintage look and therefore the may vary slightly from those shown in the images.	Finishes: Pewter.	Shade Diameter: 23 cm / 9"
	Ready to be installed, installation required.	Shade Height (no holder): 24 cm / 9.5"
	Wall mount screws not included.	Ceiling Rose Diameter: 12 cm / 4.9"
	Ceiling rose: Pewter.	Holder Diameter: 15 cm / 5.9"
Bulb required: Standard screw (E27) fitting, max 40W.		Holder Height: 22 cm / 8.7"
Maximum weight: 1 kg	-	



Harbour Outdoor & Bathroom

These ceiling fittings are completely pre-wired and only require a small amount of assembly after connecting to the mains wiring:

- Once the wall holder is installed, install the bulb.
- After installing the bulb screw in the glass cover taking extra care not

to screw too tightly and not using too much force.

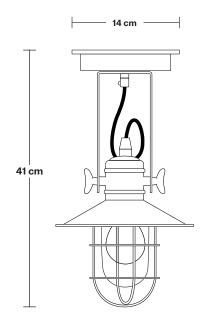
- Affix the cage by twisting it on to the wall holder.
- Once secure, your Wall Light is now installed.

Outdoor & Bathroom 196

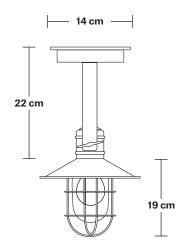
Harbour Outdoor & Bathroom Flush Mount/Wall Light - 6 Inch

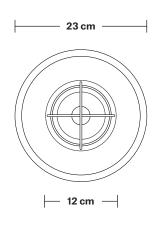
Product Code: HR-IP65-WLFM6-P

H: 41 cm x W: 23 cm x D: 23 cm









SPECIFICATIONS	INFORMATION	DIMENSIONS
We meet all UK and EU lighting and	Finishes: Pewter.	Shade Diameter: 23 cm / 9"
safety regulations.	Ready to be installed, installation required.	Shade Height (no holder): 19 cm / 7.4"
Our products are hand finished to ensure an authentic vintage look and therefore the may	Wall mount screws not included.	Ceiling Rose Diameter: 14 cm / 5.5"
vary slightly from those shown in the images.	- Ceiling rose: Pewter.	Ceiling Rose Height: 3 cm / 1.2"
Bulb required: Standard screw (E27) fitting, max 40W.	IP rating: IP65 with glass.	Holder Diameter: 8.5 cm / 3.3"
Maximum weight: 1.3 kg		Holder Height: 22 cm / 8.7"



Bulkhead

These ceiling fittings are completely pre-wired and only require a small amount of assembly after connecting to the mains wiring:

Caution - Fragile item, extra care needed when installing.

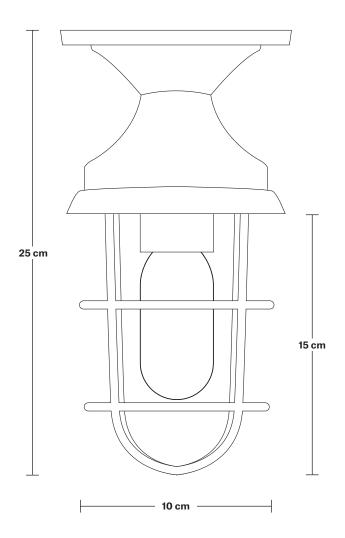
- Unscrew the cage to install the bulb.
- After installing the bulb screw in the glass cover taking extra care not to screw too tightly and not using too much force.
- Screw back the cage
- Once secure, your Marine Light fitting is now installed.

Marine 200

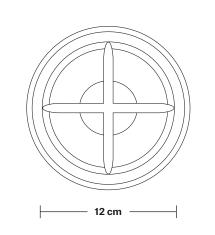
Bulkhead Outdoor & Bathroom Marine Flush Mount - 4 Inch

Product Code: BK-IP65-MFM4

H: 25 cm x W: 12 cm x D: 12 cm







SPECIFICATIONS	INFORMATION	DIMENSIONS
We meet all UK and EU lighting and safety regulations.	Finishes: Gunmetal.	Shade Diameter: 10 cm / 4"
	Ready to be installed, installation required.	Shade Height (no holder): 25 cm / 9.8"
Our products are hand finished to ensure an authentic vintage look and therefore the may	Wall mount screws not included.	Ceiling Rose Diameter: 13 cm / 5"
vary slightly from those shown in the images.	- IP rating: IP65 with glass.	
Bulb required: Standard screw (E27) fitting, max 40W.		_
Maximum weight: 1.2 kg	-	



Wall Lights

Our range of pendant light fittings have been designed to emphasis the sharp lines, exposed hardware and raw sophistication indicative of the industrial style. Nevertheless, Industville endeavour to offer a variety of options to ensure the flexibility of the look to its clients

own individual projects. This can be utilised through our bespoke painting service alongside a variety of different finishes, holders, high quality fabric flex and light-bulbs to enable our customers to create a unique and personal light fitting to suit any space.

Brooklyn 204 **Brooklyn Outdoor &** Bathroom 220 Orlando 228 Bulkhead 232 Sleek 244 Swan Neck 250 Swan Neck Outdoor & Bathroom 268 Swivel 284 Harbour 288 Harbour Outdoor & Bathroom 292 Long Arm 296

Brooklyn

These ceiling fittings are completely pre-wired and only require a small amount of assembly after connecting to the mains wiring:

- Once the wall holder is installed, unscrew the black ring.
- Hold the shade in place onto the holder.

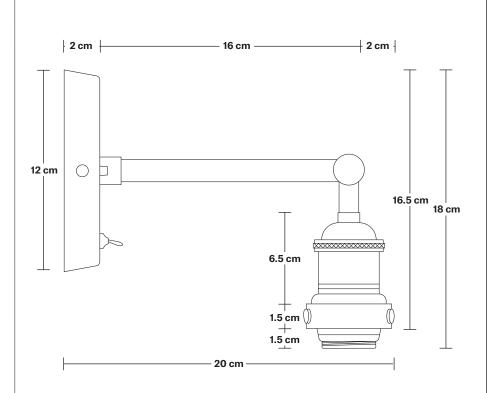
- Once in place, begin to screw the black ring.
- Once secure, it will hold the shade to the holder, your Brooklyn Wall Sconce is now installed.

Wall Light Holder 206
Dome 207
Cone 208
Flat 209
Umbrella 210
Glass Funnel 211
Glass Dome 212
Rusty & Wire Cage 213

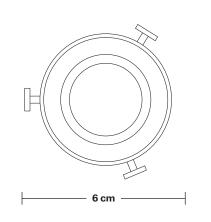
Brooklyn Wall Light Holder

Product Code: BR-WL

H: 18 cm x W: 12 cm x D: 20 cm





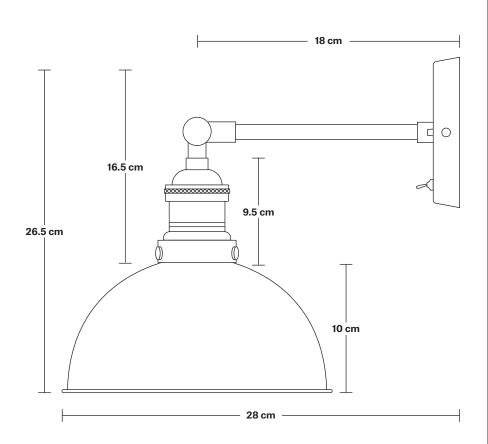


SPECIFICATIONS	INFORMATION	DIMENSIONS
We meet all UK and EU lighting and	Finishes: Brass, Pewter, Copper.	Holder Diameter: 6 cm / 2.5"
safety regulations.	Ready to be installed, installation required.	Holder Height: 18 cm / 7.1"
Our products are hand finished to ensure an authentic vintage look and therefore the may	Wall mount screws not included.	Projection: 20 cm / 7.9"
vary slightly from those shown in the images.	The lights can be operated by both the flick	Wall Rose Diameter: 12 cm / 4.9"
Bulb required: Standard screw (E27) fitting, max 40W.	switch or the main switch.	Wall Rose Depth: 2 cm / 0.8"
Weight: 0.6 kg	- Wall rose: Pewter.	_

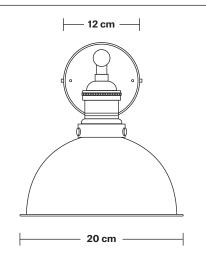
Brooklyn Dome Wall Light - 8 Inch

Product Code: BR-DWL8

H: 26.5 cm x W: 20 cm x D: 28 cm







SPECIFICATIONS INFORMATION DIMENSIONS

We meet all UK and EU lighting and safety regulations.

Our products are hand finished to ensure an authentic vintage look and therefore the may vary slightly from those shown in the images.

Bulb required: Standard screw (E27) fitting, max 40W.

Shade weight: 0.4 kg | Holder weight: 0.6 kg

Finishes: Brass, Pewter, Copper, Copper & Pewter, Brass & Pewter.

Ready to be installed, installation required.

Wall mount screws not included.

The lights can be operated by both the flick switch or the main switch.

Holders available: Brass, Pewter, Copper.

Shade Diameter: 20 cm / 8"

Shade Height (no holder): 10 cm / 4"

Holder Diameter: 6 cm / 2.5"

Holder Height: 18 cm / 7.1"

Wall Rose Diameter: 12 cm / 4.9"

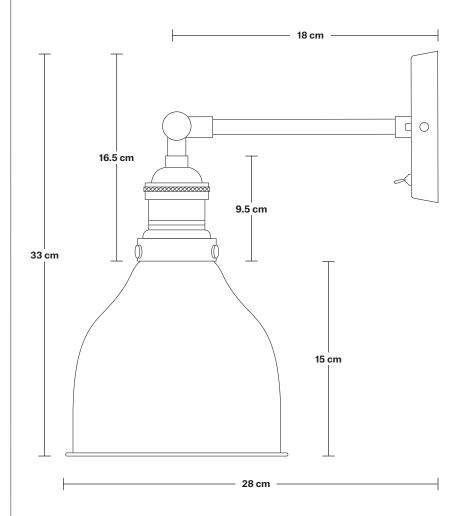
Wall Rose Height: 2 cm / 0.8"

Maximum weight: 1 kg

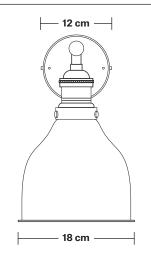
Brooklyn Cone Wall Light - 7 Inch

Product Code: BR-CWL7

H: 31.5 cm x W: 18 cm x D: 28 cm







SPECIFICATIONS INFORMATION DIMENSIONS

We meet all UK and EU lighting and safety regulations.

Our products are hand finished to ensure an authentic vintage look and therefore the may vary slightly from those shown in the images.

Bulb required: Standard screw (E27) fitting, max 40W.

Shade weight: 0.35 kg | Holder weight: 0.6 kg

Maximum weight: 0.95 kg

Finishes: Brass, Pewter, Copper.

Ready to be installed, installation required.

Wall mount screws not included.

The lights can be operated by both the flick switch or the main switch.

Holders available: Brass, Pewter, Copper.

Shade Diameter: 18 cm / 7"

Shade Height (no holder): 15 cm / 6.1"

Holder Diameter: 6 cm / 2.5"

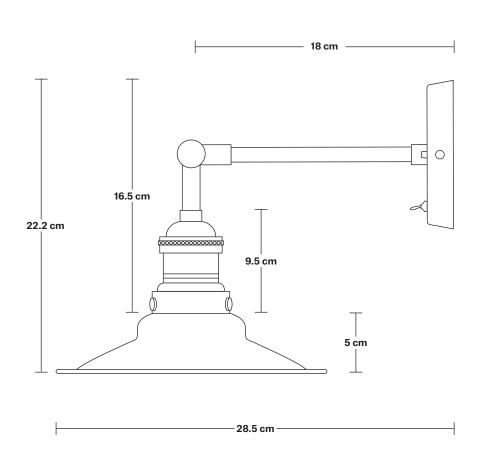
Holder Height: 18 cm / 7.1"

Wall Rose Diameter: 12 cm / 4.9"

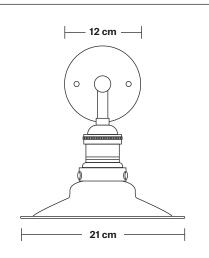
Brooklyn Flat Wall Light - 8 Inch

Product Code: BR-FWL8

H: 21.5 cm x W: 21 cm x D: 28.5 cm







SPECIFICATIONS INFORMATION DIMENSIONS

We meet all UK and EU lighting and safety regulations.

Our products are hand finished to ensure an authentic vintage look and therefore the may vary slightly from those shown in the images.

Bulb required: Standard screw (E27) fitting, max 40W.

Shade weight: 0.3 kg | Holder weight: 0.6 kg

Maximum weight: 0.9 kg

Finishes: Brass, Pewter, Copper.

Ready to be installed, installation required.

Wall mount screws not included.

The lights can be operated by both the flick switch or the main switch.

Holders available: Brass, Pewter, Copper.

Shade Diameter: 21 cm / 8.2"

Shade Height (no holder): 5~cm / 2"

Holder Diameter: 6 cm / 2.5"

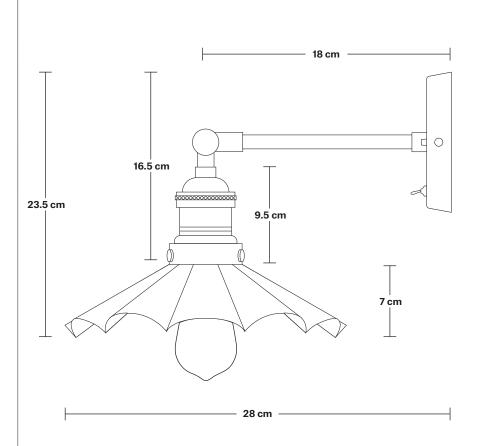
Holder Height: 18 cm / 7.1"

Wall Rose Diameter: 12 cm / 4.9"

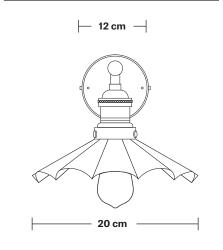
Brooklyn Umbrella Wall Light - 8 Inch

Product Code: BR-UWL8

H: 23.5 cm x W: 20 cm x D: 28 cm







SPECIFICATIONS INFORMATION DIMENSIONS

We meet all UK and EU lighting and safety regulations.

Our products are hand finished to ensure an authentic vintage look and therefore the may vary slightly from those shown in the images.

Bulb required: Standard screw (E27) fitting,

Shade weight: 0.2 kg | Holder weight: 0.6 kg

Maximum weight: 0.8 kg

Finishes: Brass, Pewter, Copper.

Ready to be installed, installation required.

Wall mount screws not included.

The lights can be operated by both the flick switch or the main switch.

Holders available: Brass, Pewter, Copper.

Shade Diameter: 20 cm / 8"

Shade Height (no holder): $7~\text{cm} / 2.6^{\prime\prime}$

Holder Diameter: 6 cm / 2.5"

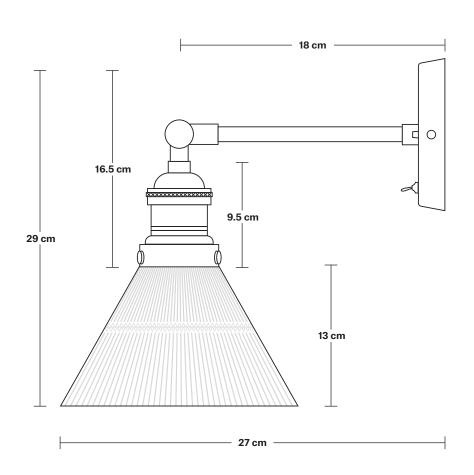
Holder Height: 18 cm / 7.1"

Wall Rose Diameter: 12 cm / 4.9"

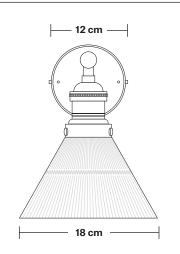
Brooklyn Glass Funnel Wall Light - 7 Inch

Product Code: BR-GLFWL7

H: 29.5 cm x W: 18 cm x D: 27 cm





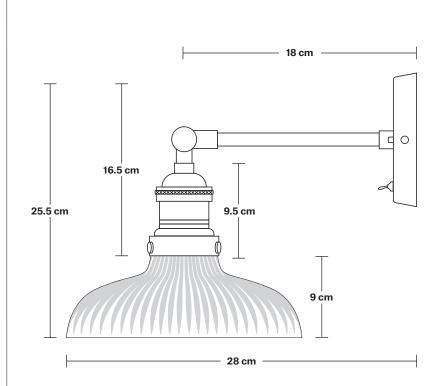


SPECIFICATIONS	INFORMATION	DIMENSIONS
We meet all UK and EU lighting and	Finishes: Glass.	Shade Diameter: 18 cm / 7"
safety regulations.	Ready to be installed, installation required.	Shade Height (no holder): 13 cm / 5.3"
Our products are hand finished to ensure an authentic vintage look and therefore the may vary slightly from those shown in the images.	Wall mount screws not included.	Holder Diameter: 6 cm / 2.5"
Bulb required: Standard screw (E27) fitting, max 40W.	The lights can be operated by both the flick	Holder Height: 18 cm / 7.1"
	switch or the main switch.	Wall Rose Diameter: 12 cm / 4.9"
Shade weight: 0.6 kg Holder weight: 0.5 kg	Holders available: Brass, Pewter, Copper.	- Wall Rose Height: 2 cm / 0.8"
Maximum weight: 1.1 kg	Wall rose: Pewter.	

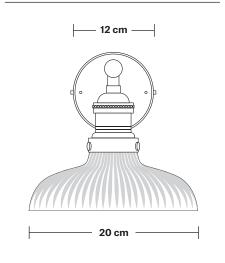
Brooklyn Glass Dome Wall Light - 8 Inch

Product Code: BR-GLDWL8

H: 25.5 cm x W: 20 cm x D: 28 cm





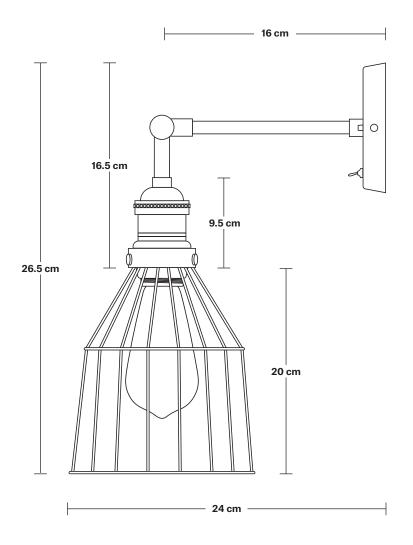


SPECIFICATIONS	INFORMATION	DIMENSIONS
We meet all UK and EU lighting and safety regulations.	Finishes: Glass.	Shade Diameter: 20 cm / 8"
	Ready to be installed, installation required.	Shade Height (no holder): 9 cm / 3.5"
Our products are hand finished to ensure an authentic vintage look and therefore the may	Wall mount screws not included.	Holder Diameter: 6 cm / 2.5"
vary slightly from those shown in the images. Bulb required: Standard screw (E27) fitting, max 40W.	The lights can be operated by both the flick	Holder Height: 18 cm / 7.1"
	switch or the main switch.	- Wall Rose Diameter: 12 cm / 4.9"
Shade weight: 0.65 kg Holder weight: 0.6 kg	Holders available: Brass, Pewter, Copper.	- Wall Rose Height: 2 cm / 0.8"
Maximum weight: 1.25 kg	Wall rose: Pewter.	- vvan Nose Height. 2 cm / 0.0

Brooklyn Cage Wall Light - 6 Inch - Cone

Product Code: BR-WCWL6-CN

H: 26.5 cm x W: 16 cm x D: 24 cm







SPECIFICATIONS INFORMATION DIMENSIONS

We meet all UK and EU lighting and safety regulations.

Our products are hand finished to ensure an authentic vintage look and therefore the may vary slightly from those shown in the images.

Bulb required: Standard screw (E27) fitting, max 40W.

Shade weight: 0.24 k | **Holder weight:** 0.6 kg

Maximum weight: 0.84 kg

Finishes: Rusty, Pewter.

Ready to be installed, installation required.

Wall mount screws not included.

The lights can be operated by both the flick switch or the main switch.

Holders available: Brass, Pewter, Copper.

Wall rose: Pewter.

Shade Diameter: 16 cm / 6.3"

Shade Height (no holder): 20 cm / 7.8"

Holder Diameter: 6 cm / 2.5"

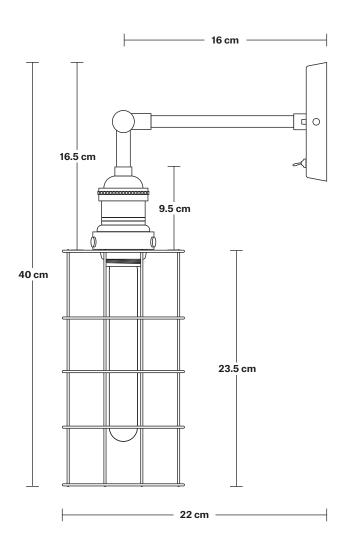
Holder Height: 18 cm / 7.1"

Wall Rose Diameter: 12 cm / 4.9"

Brooklyn Cage Wall Light - 5 Inch - Cylinder

Product Code: BR-WCWL5-CY

H: 40 cm x W: 12 cm x D: 22 cm







SPECIFICATIONS INFORMATION DIMENSIONS

We meet all UK and EU lighting and safety regulations.

Our products are hand finished to ensure an authentic vintage look and therefore the may vary slightly from those shown in the images.

Bulb required: Standard screw (E27) fitting, max 40W.

Shade weight: 0.28 kg | Holder weight: 0.6 kg

Maximum weight: 0.88 kg

Finishes: Rusty, Pewter.

Ready to be installed, installation required.

Wall mount screws not included.

The lights can be operated by both the flick switch or the main switch.

Holders available: Brass, Pewter, Copper.

Wall rose: Pewter.

Shade Diameter: 12 cm / 5"

Shade Height (no holder): $23.5 \ cm / 9"$

Holder Diameter: 6 cm / 2.5"

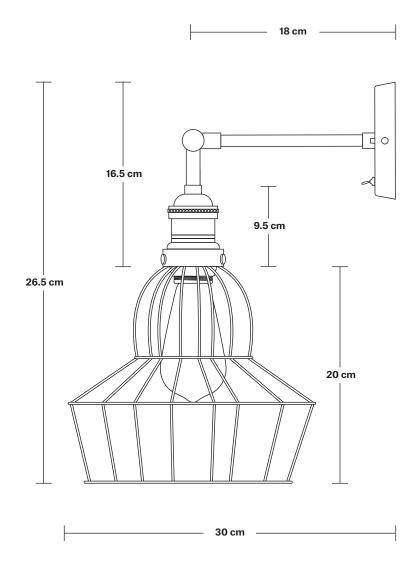
Holder Height: 18 cm / 7.1"

Wall Rose Diameter: 12 cm / 4.9"

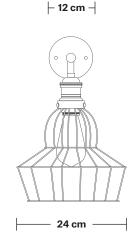
Brooklyn Cage Wall Light - 8 Inch - Rose

Product Code: BR-WCWL8-RS

H: 26.5 cm x W: 24 cm x D: 30 cm







SPECIFICATIONS INFORMATION DIMENSIONS

We meet all UK and EU lighting and safety regulations.

Our products are hand finished to ensure an authentic vintage look and therefore the may vary slightly from those shown in the images.

Bulb required: Standard screw (E27) fitting, max 40W.

Shade weight: 0.17 kg | Holder weight: 0.6 kg

Maximum weight: 0.77 kg

Finishes: Rusty, Pewter.

Ready to be installed, installation required.

Wall mount screws not included.

The lights can be operated by both the flick switch or the main switch.

Holders available: Brass, Pewter, Copper.

Wall rose: Pewter.

Shade Diameter: 24 cm / 9.5"

Shade Height (no holder): 20 cm / 7.8"

Holder Diameter: 6 cm / 2.5

Holder Height: 18 cm / 7.1"

Wall Rose Diameter: 12 cm / 4.9"

Brooklyn

These ceiling fittings are completely pre-wired and only require a small amount of assembly after connecting to the mains wiring:

- Once the holder is Installed, unscrew the black ring.
- Hold the cage in place onto the holder.

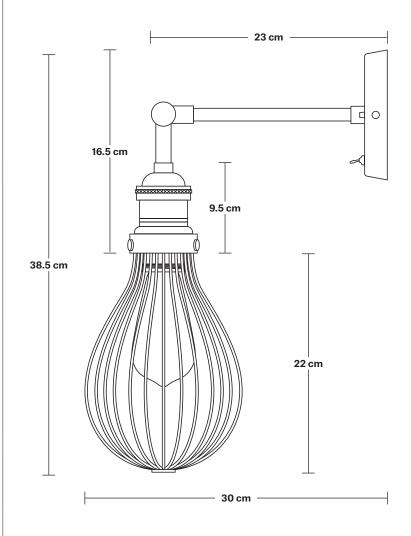
- Once in place, begin to screw the black ring.
- Once secure it will hold the shade to the holder, your Orlando Balloon Wall fitting is now installed.

Balloon 218

Brooklyn Balloon Cage Wall Light - 6 Inch

Product Code: BR-BCWL6

H: 38.5 cm x W: 14 cm x D: 30 cm







SPECIFICATIONS	INFORMATION	DIMENSIONS
We meet all UK and EU lighting and safety regulations.	Finishes: Pewter, Copper.	Shade Diameter: 14 cm / 5.5"
	Ready to be installed, installation required.	Shade Height (no holder): 22 cm / 8.6"
Our products are hand finished to ensure an authentic vintage look and therefore the may vary slightly from those shown in the images.	Wall mount screws not included.	Holder Diamter: 6 cm / 2.4"
	The lights can be operated by both the flick switch or the main switch.	Holder Height: 16.5 cm / 7.1"
Bulb required: Standard screw (E27) fitting, max 40W.		- Wall Rose Diameter: 12 cm / 4.7"
Shade weight: 0.25 kg Holder weight: 0.65 kg	Holders available: Brass, Pewter, Copper.	Wall Rose Height: 2 cm / 0.8"
Maximum weight: 0.85 kg	Wall rose: Pewter.	



Brooklyn Outdoor & Bathroom

These ceiling fittings are completely pre-wired and only require a small amount of assembly after connecting to the mains wiring:

Once the wall holder is installed, unscrew the black ring.

- Hold the shade in place onto the holder.
- After holding the shade in its place, place the threaded metal ring beneath the shade (if you don't want to have a shade, simply screw the threaded metal ring directly on the

holder).

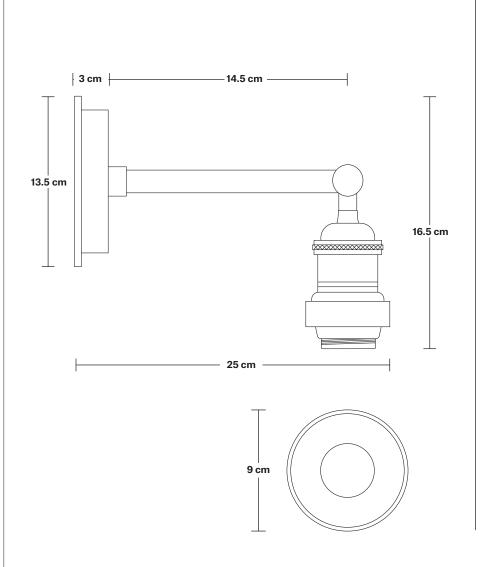
- Once in place, begin to screw the black ring.
- Once secure, it will hold the shade and the threaded metal ring to the holder.
- Once in place, install the bulb.
- After installing the bulb, screw in the glass cover.
- Once secure, your Outdoor Brooklyn Wall Light is now installed.

Wall Light Holder - Tube 222
Wall Light Holder - Globe 223
Tube Glass 224
Globe Glass 225
Dome 226

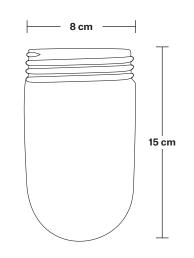
Brooklyn Outdoor & Bathroom Wall Light Holder - Tube Glass

Product Code: BR-IP65-WLH

H: 16.5 cm x W: 13.5 cm x D: 25 cm





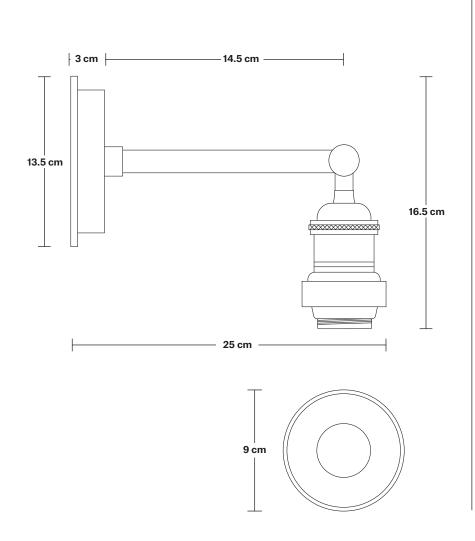


SPECIFICATIONS	INFORMATION	DIMENSIONS
We meet all UK and EU lighting and	Finishes: Brass, Pewter, Copper.	Holder Diameter: 6 cm / 2.5"
safety regulations.	Ready to be installed, installation required.	Holder Height: 16.5 cm / 6.5"
Our products are hand finished to ensure an authentic vintage look and therefore the may	Wall mount screws not included.	Wall Rose Diameter: 13.5 cm / 5.3"
vary slightly from those shown in the images.	- Wall mount rose: Brass, Pewter, Copper.	Wall Rose Depth: 3 cm / 1.2"
Bulb required: Standard screw (E27) fitting, max 40W.	IP rating: IP65 with Tube glass.	
Holder weight: 0.94 kg Glass: weight: 0.3 kg		_

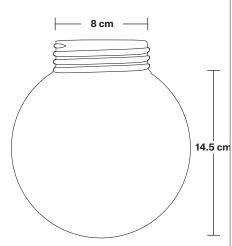
Brooklyn Outdoor & Bathroom Wall Light Holder - Globe Glass

Product Code: BR-IP65-WLH-GLG

H: 16.5 cm x W: 13.5 cm x D: 25 cm







SPECIFICATIONS INFORMATION DIMENSIONS We meet all UK and EU lighting and Finishes: Brass, Pewter, Copper. Holder Diameter: 6 cm / 2.5" safety regulations. Holder Height: 16.5 cm / 6.5" Ready to be installed, installation required. Our products are hand finished to ensure an authentic vintage look and therefore the may Wall mount screws not included.

vary slightly from those shown in the images. Bulb required: Standard screw (E27) fitting,

Holder weight: 0.94 kg | Glass: weight: 0.3 kg

Wall mount rose: Brass, Pewter, Copper.

IP rating: IP65 with Globe glass.

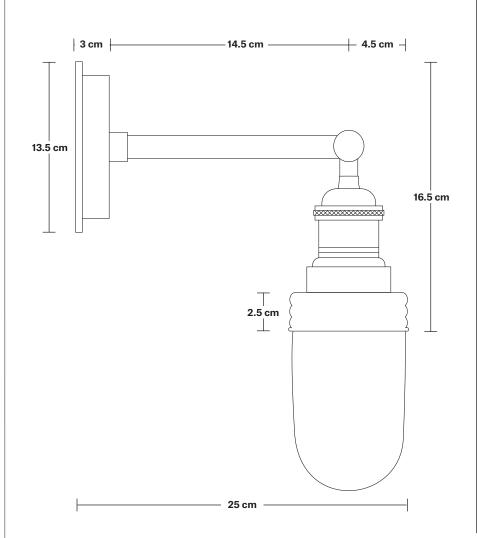
Wall Rose Diameter: 13.5 cm / 5.3"

Wall Rose Depth: 3 cm / 1.2"

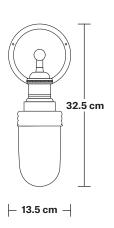
Brooklyn Outdoor & Bathroom Wall Light - Tube Glass

Product Code: BR-IP65-WL

H: 32.5 cm x W: 13.5 cm x D: 25 cm





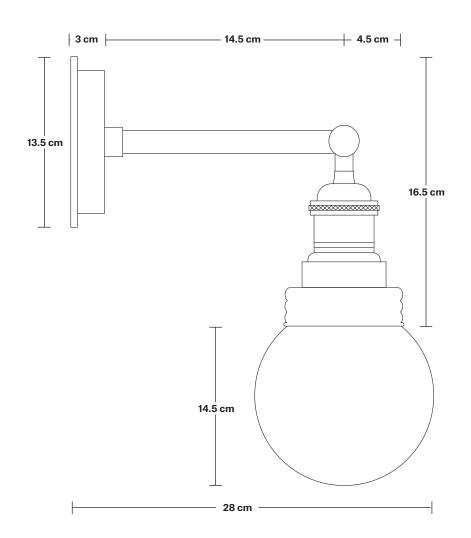


SPECIFICATIONS	INFORMATION	DIMENSIONS
We meet all UK and EU lighting and	Finishes: Brass, Pewter, Copper.	Holder Diameter: 6 cm / 2.5"
safety regulations.	Ready to be installed, installation required.	Holder Height: 16 cm / 6.2"
Our products are hand finished to ensure an authentic vintage look and therefore the may	Wall mount screws not included.	Wall Rose Diameter: 13.5 cm / 5.3"
vary slightly from those shown in the images.	- Wall mount rose: Brass, Pewter, Copper.	Wall Rose Depth: 3 cm / 1.2"
Bulb required: Standard screw (E27) fitting, max 40W.	IP rating: IP65 with Tube glass.	
Weight: 1 kg		_

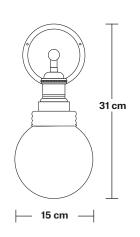
Brooklyn Outdoor & Bathroom Wall Light -**Globe Glass**

Product Code: BR-IP65-WL-GLG

H: 31 cm x W: 15 cm x D: 28 cm







SPECIFICATIONS INFORMATION DIMENSIONS We meet all UK and EU lighting and Finishes: Brass, Pewter, Copper. Holder Diameter: 6 cm / 2.5" safety regulations. Holder Height: 16 cm / 6.2"

Our products are hand finished to ensure an authentic vintage look and therefore the may vary slightly from those shown in the images.

Bulb required: Standard screw (E27) fitting, max 40W.

Weight: 1 kg

Ready to be installed, installation required.

Wall mount screws not included.

Wall mount rose: Brass, Pewter, Copper.

IP rating: IP65 with Globe glass.

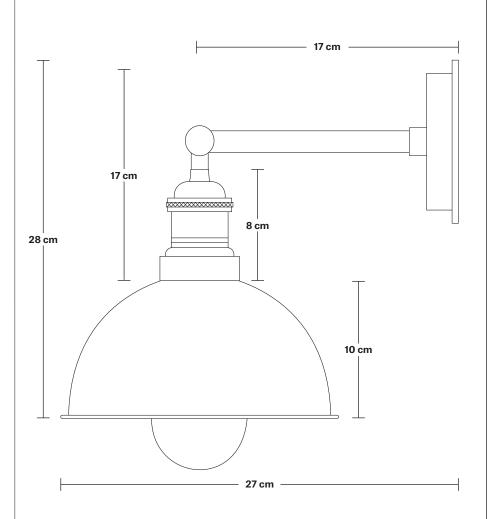
Wall Rose Diameter: 13.5 cm / 5.3"

Wall Rose Depth: 3 cm / 1.2"

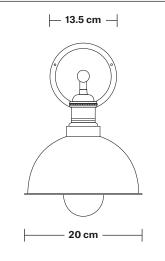
Brooklyn Outdoor & Bathroom Dome Wall Light - 8 Inch - Tube Glass

Product Code: BR-IP65-DWL8

H: 32.5 cm W: 20 cm D: 27 cm







SPECIFICATIONS INFORMATION DIMENSIONS

We meet all UK and EU lighting and safety regulations.

Our products are hand finished to ensure an authentic vintage look and therefore the may vary slightly from those shown in the images.

Bulb required: Standard screw (E27) fitting, max 40W.

Shade weight: 0.4 kg | Holder weight: 1 kg

Maximum weight: 1.4 kg

Finishes: Brass, Copper, Copper & Pewter, Brass & Pewter.

Ready to be installed, installation required.

Wall mount screws not included.

Holders available: Brass, Pewter, Copper.

IP rating: IP65 with Tube glass.

Shade Diameter: 20 cm / 8"

Shade Height (no holder): 10 cm / 4"

Holder Diameter: 6 cm / 2.5"

Holder Height: 16 cm / 6.2"

Wall Rose Diameter: 13.5 cm / 5.3"

Wall Rose Height: 3 cm / 1.2"



Orlando

These ceiling fittings are completely pre-wired and only require a small amount of assembly after connecting to the mains wiring:

- Once the wall holder is Installed, Unscrew the black ring attached to the holder.
- Unscrew the nut/screw at the bottom of the cage; this will release the cage opening.
- Unscrew the two small nuts from the top of the cage opening.

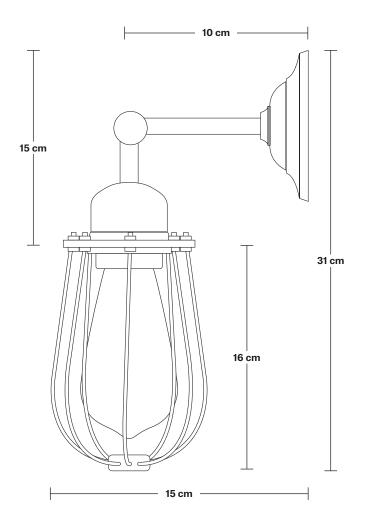
- Hold the cage in place and begin to screw the black ring.
- Install the bulb through the cage opening.
- Screw back the two small nuts on top of the cage and then the nut/screw at the bottom of the cage.
- Once secure it will hold the Cage to the holder, your Orlando Cage Wall Light is now installed.

Wire Cage 230 Cylinder 231

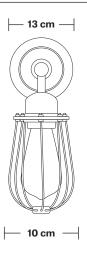
Orlando Wire Cage Wall Light - 4 Inch

Product Code: OR-WCWL4

H: 31 cm x W: 10 cm x D: 15 cm







SPECIFICATIONS INFORMATION DIMENSIONS

We meet all UK and EU lighting and safety regulations.

Our products are hand finished to ensure an authentic vintage look and therefore the may vary slightly from those shown in the images.

Bulb required: Standard screw (E27) fitting, max 40W.

Shade weight: 0.19 kg | Holder weight: 0.31 kg

Maximum weight: 0.5 kg

Finishes: Brass, Pewter.

Ready to be installed, installation required.

Wall mount screws not included.

Holders available: Brass, Pewter.

Wall rose: Brass, Pewter.

Shade Diameter: 10 cm / 4"

Shade Height (no holder): $16 \text{ cm} / 6.3^{"}$

Holder Diameter:: 4 cm / 1.6"

Holder Height: 15 cm / 5.9"

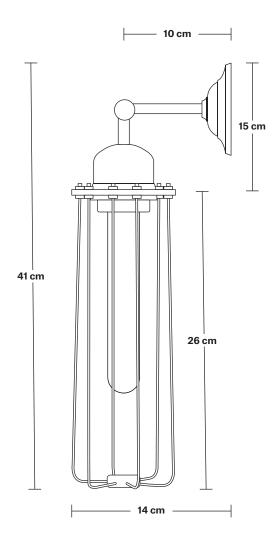
Wall Rose Diameter: 13 cm / 5"

Wall Rose Height: 4 cm / 1.6"

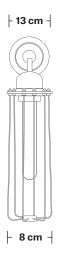
Orlando Cylinder Wall Light - 3 Inch

Product Code: OR-CYWL3

H: 39 cm x W: 8 cm x D: 14 cm







SPECIFICATIONS INFORMATION DIMENSIONS

We meet all UK and EU lighting and safety regulations.

Our products are hand finished to ensure an authentic vintage look and therefore the may vary slightly from those shown in the images.

Bulb required: Standard screw (E27) fitting, max 40W.

Shade weight: 0.5 kg | Holder weight: 0.31 kg

Maximum weight: 0.81kg

Finishes: Brass, Pewter.

Ready to be installed, installation required.

Wall mount screws not included.

Holders available: Brass, Pewter.

Wall rose: Brass, Pewter.

Shade Diameter: 8 cm / 3.1"

Shade Height (no holder): 26 cm / 10.4"

Holder Diameter: 4 cm / 1.6"

Holder Height: 15 cm / 5.9"

Wall Rose Diameter: 13 cm / 4.9"

Wall Rose Height: 4 cm / 1.6"

Bulkhead

Please note our Bulkheads have internal fixing points and a glanded surface cable entry.

These ceiling fittings are completely pre-wired and only require a small amount of assembly after connecting to the mains wiring:

Caution- Fragile item, extra care needed when installing.

- The front guard is secured by four

wing nuts, unscrew these wing nuts in order to install the bulb.

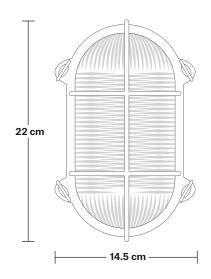
- Install the bulb.
- Holding the front guard back into place, screw back the four wing nuts taking extra care when handling the glass.
- Once secure, your Bulkhead is now installed.

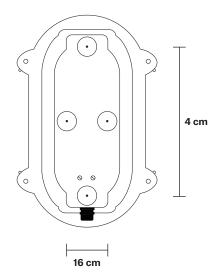
Oval 234

Bulkhead Outdoor & Bathroom Oval Light 6 Inch - Side Wiring

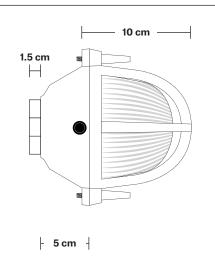
Product Code: BK-IP65-OWL6-SW

H: 22 cm x W: 14.5 cm x D: 16.5 cm









SPECIFICATIONS INFORMATION DIMENSIONS

We meet all UK and EU lighting and safety regulations.

Our products are hand finished to ensure an authentic vintage look and therefore the may vary slightly from those shown in the images.

Bulb required: Standard screw (E27) fitting, max 40W.

Glass weight: 0.46 kg | Shade weight: 1.5 kg

Maximum weight: 1.96 kg

Finishes: Gunmetal, Brass, Black.

Ready to be installed, installation required.

Wall mount screws not included.

Glass: Ribbed.

IP rating: IP65 with glass.

Shade Diameter: 14.5 cm / 5.7"

Shade Height (no holder): 22 cm / 8.7"

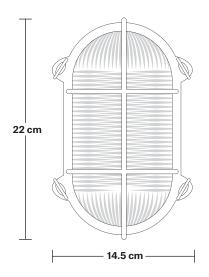
Depth: 15 cm / 5.9"

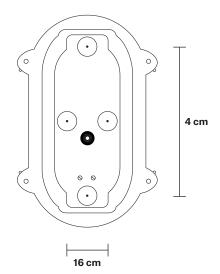
Depth including feet: 16.5 cm / 6.5"

Bulkhead Outdoor & Bathroom Oval Light 6 Inch - Back Wiring

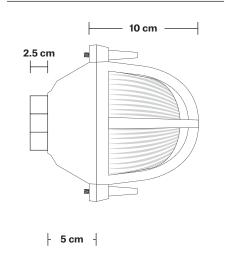
Product Code: BK-IP65-OWL6-BW

H: 22 cm x W: 14.5 cm x D: 17.5 cm









SPECIFICATIONS INFORMATION DIMENSIONS

We meet all UK and EU lighting and safety regulations.

Our products are hand finished to ensure an authentic vintage look and therefore the may vary slightly from those shown in the images.

Bulb required: Standard screw (E27) fitting, max 40W.

Glass weight: 0.46 kg | Shade weight: 1.5 kg

Maximum weight: 1.96 kg

Finishes: Gunmetal, Brass, Black.

Ready to be installed, installation required.

Wall mount screws not included.

Glass: Ribbed.

IP rating: IP65 with glass.

Shade Diameter: 14.5 cm / 5.7"

Shade Height (no holder): 22 cm / 8.7"

Depth: 15 cm / 5.9"

Depth including feet: 17.5 cm / 6.9"

Bulkhead

Please note our Bulkheads have internal fixing points and a glanded surface cable entry.

These ceiling fittings are completely pre-wired and only require a small amount of assembly after connecting to the mains wiring:

Caution- Fragile item, extra care needed when installing.

- The front guard is secured by three

wing nuts, unscrew these wing nuts in order to Install the bulb.

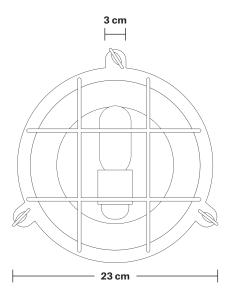
- Install the bulb.
- Holding the front guard back into place, screw back the three wing nuts taking extra care when handling the glass.
- Once secure, your Bulkhead Wall Sconce is now installed.

Round 238

Bulkhead Outdoor & Bathroom Round Light 8 Inch - Side Wiring

Product Code: BK-IP65-RWL8-SW

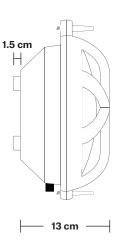
H: 23 cm x W: 23 cm x D: 14.5 cm







Maximum weight: 2.26 kg

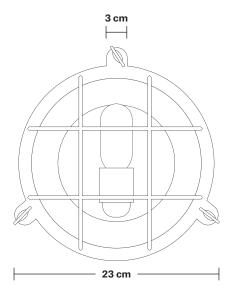


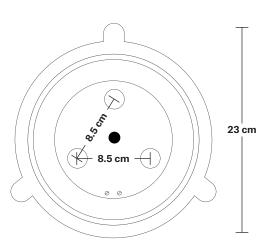
SPECIFICATIONS	INFORMATION	DIMENSIONS
We meet all UK and EU lighting and	Finishes: Gunmetal, Brass, Black.	Shade Diameter: 23 cm / 9.1"
safety regulations.	Ready to be installed, installation required.	Shade Height (no holder): 23 cm/ 9.1"
Our products are hand finished to ensure an authentic vintage look and therefore the may	Wall mount screws not included.	Depth: 13 cm / 5.1"
vary slightly from those shown in the images.	Glass: Clear, Ribbed.	Depth including feet: 14.5 cm / 5.7"
Bulb required: Standard screw (E27) fitting, max 40W.	IP rating: IP65 with glass.	
Glass weight: 0.46 kg Shade weight: 1.8 kg		_

Bulkhead Outdoor & Bathroom Round Light 8 Inch - Back Wiring

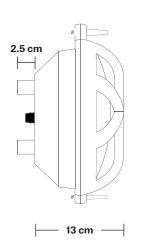
Product Code: BK-IP65-RWL8-BW

H: 23 cm x W: 23 cm x D: 15.5 cm









SPECIFICATIONS INFORMATION DIMENSIONS We meet all UK and EU lighting and safety regulations. Finishes: Gunmetal, Brass, Black. Shade Diameter: 23 cm / 9.1"

Our products are hand finished to ensure an authentic vintage look and therefore the may vary slightly from those shown in the images.

Bulb required: Standard screw (E27) fitting, max 40W.

Glass weight: 0.46 kg | Shade weight: 1.7 kg

Maximum weight: 2.16 kg

Ready to be installed, installation required.

Wall mount screws not included.

Glass: Clear, Ribbed.

IP rating: IP65 with glass.

Shade Height (no holder): 23 cm/9.1"

Depth: 13 cm / 5.1"

Depth including feet: 15.5 cm / 5.7"

239

Bulkhead

These ceiling fittings are completely pre-wired and only require a small amount of assembly after connecting to the mains wiring:

Caution - Fragile item, extra care needed when installing.

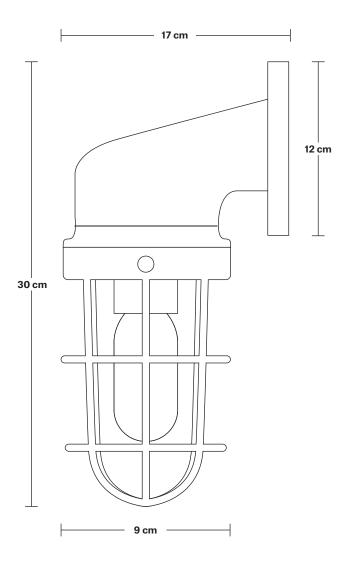
- The front guard is secured by two nuts either side of the bulkhead, unscrew these nuts in order to install the bulb.
- Once installed, screw in the glass cover, taking extra care not to screw too tightly and not using too much force.
- Holding the front guard back into place, screw back the two nuts taking extra care when handling the glass.
- Once secure, your Bulkhead Wall Light is now installed.

Sconce 242

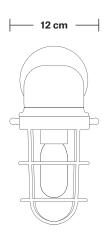
Bulkhead Outdoor & Bathroom Sconce Wall Light - 12 Inch

Product Code: BK-IP65-SWL12

H: 30 cm x W: 12 cm x D: 17 cm







SPECIFICATIONS	INFORMATION	DIMENSIONS
We meet all UK and EU lighting and	Finishes: Gunmetal, Copper, Black	Shade Diameter: 9 cm / 3.5"
safety regulations.	Ready to be installed, installation required.	Shade Height (no holder): 30 cm / 11.8"
Our products are hand finished to ensure an authentic vintage look and therefore the may	Wall mount screws not included.	Projection incl shade: 17 cm / 6.7"
vary slightly from those shown in the images.	- IP rating: IP65 with glass.	
Bulb required: Standard screw (E27) fitting, max 40W.		_
	_	

Maximum weight: 4.4 kg

Glass weight: 0.4 kg Shade weight: 1.5 kg - 4kg



Sleek

These ceiling fittings are completely pre-wired and only require a small amount of assembly after connecting to the mains wiring:

Caution - Always disconnect the power supply when changing the bulb.

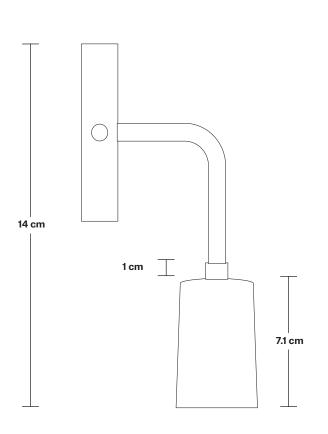
- Ensure that the power supply has been disconnected.
- Insert an E27 bulb lightly but firmly into the socket, turn it clockwise until it locks into place or keeps gently twisting clockwise until it won't go any further.
- Once the bulb is in, turn the power back on again and switch on the light, your Sleek Wall Light is now installed.

Edison 246 Long Arm 248

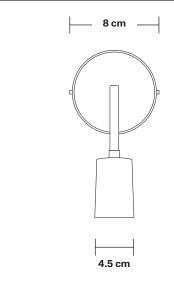
Sleek Edision Wall Light

Product Code: SL-EWL

H: 14 cm x W: 8 cm x D: 11 cm





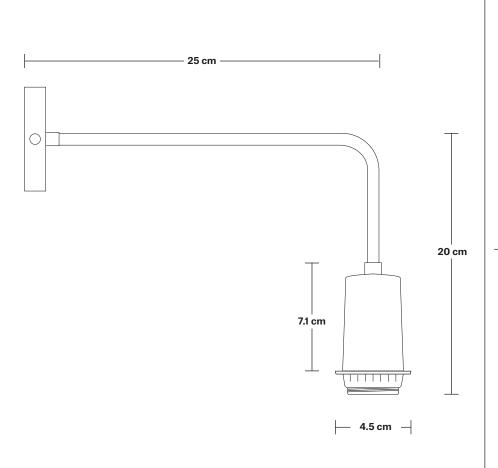


SPECIFICATIONS	INFORMATION	DIMENSIONS
We meet all UK and EU lighting and	Finishes: Brass, Pewter and Copper.	Bulb Holder Diameter: 4.5 cm / 1.8"
safety regulations.	Ready to be installed, installation required.	Bulb Holder Height: 7.1 cm / 2.8"
Our products are hand finished to ensure an authentic vintage look and therefore the may	Wall mount screws not included.	Holder Diameter: 8 cm / 3.2"
vary slightly from those shown in the images.	- Wall rose: Copper, Brass and Pewter.	Holder Height: 14 cm / 5.5"
Bulb required: Standard screw (E27) fitting, max 25W.		Wall Rose Diameter: 8 cm / 3.2"
Weight: 0.23 kg	_	Wall Rose Height: 2 cm / 0.8"
	_	

Sleek Long Arm Wall Holder

Product Code: SL-LA-WL

H: 24 cm x W: 8 cm x D: 26 cm





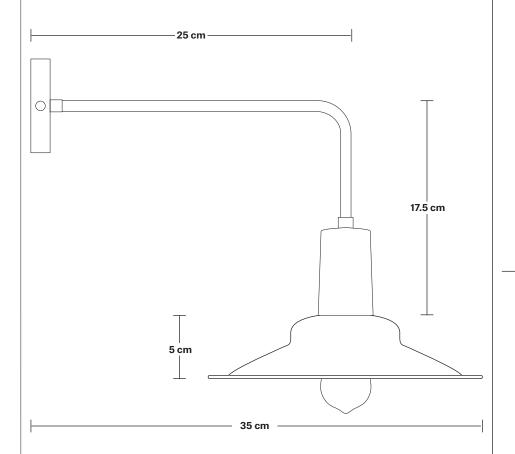


SPECIFICATIONS	INFORMATION	DIMENSIONS
We meet all UK and EU lighting and	Finishes: Brass, Pewter, Copper.	Holder Diameter: 8 cm / 3.2"
safety regulations.	Ready to be installed, installation required.	Holder Height: 20 cm / 7.8"
Our products are hand finished to ensure an authentic vintage look and therefore the may	Wall mount screws not included.	Wall Rose Diameter: 8 cm / 3.2"
vary slightly from those shown in the images.	- Wall rose: Copper, Brass, Pewter.	Wall Rose Height: 2 cm / 0.8"
Bulb required: Standard screw (E27) fitting, max 40W.		
Maximum weight: 0.6 kg	-	

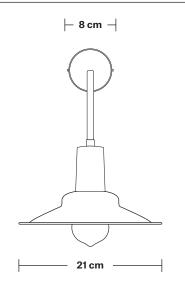
Sleek Long Arm Flat Wall Light - 8 Inch

Product Code: SL-LA-FWL8

H: 26 cm x W: 21 cm x D: 35 cm







SPECIFICATIONS INFORMATION DIMENSIONS We meet all UK and EU lighting and Finishes: Brass, Pewter, Copper. Shade Diameter: 21 cm / 8.2" safety regulations. Ready to be installed, installation required. Shade Height: 5 cm / 2" Our products are hand finished to ensure an authentic vintage look and therefore the may Wall mount screws not included. Holder Diameter: 8 cm / 3.2" vary slightly from those shown in the images. Wall rose: Copper, Brass, Pewter. Holder Height: 17.5 cm / 6.8" Bulb required: Standard screw (E27) fitting, Wall Rose Diameter: 8 cm / 3.2" Shade weight: 0.3 kg | Holder weight: 0.3 kg Wall Rose Height: 2 cm / 0.8"

Maximum weight: 0.6 kg



Swan Neck

These ceiling fittings are completely pre-wired and only require a small amount of assembly after connecting to the mains wiring:

- Once the pendant holder is installed, unscrew the black ring.
- Hold the shade in place onto the holder.

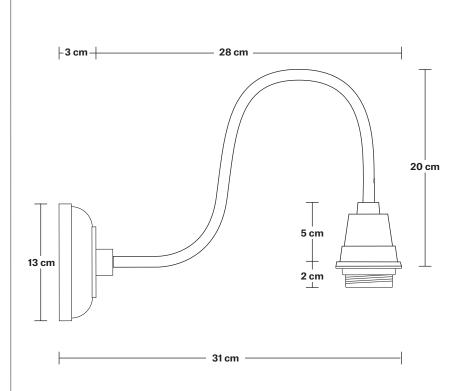
- Once in place, begin to screw the black ring.
- Once secure, it will hold the shade to the holder, your Swan Neck is now installed.

Angled Wall Holder 252 Cone - 8 Inch 253

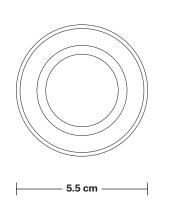
Swan Neck Angled Wall Holder

Product Code: SN-AWL

H: 27 cm x W: 13 cm x D: 31 cm





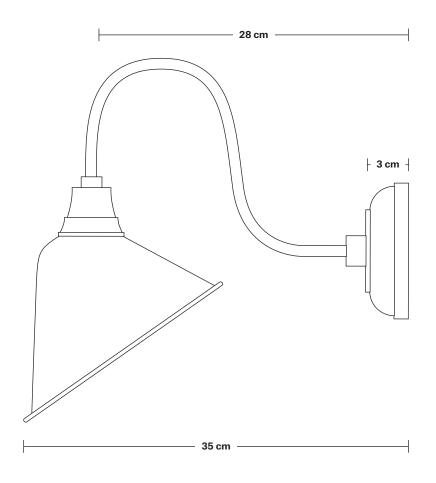


SPECIFICATIONS	INFORMATION	DIMENSIONS
We meet all UK and EU lighting and	Finishes: Brass, Pewter.	Holder Diameter: 5.5 cm / 2.1"
safety regulations.	Ready to be installed, installation required.	Holder Height: 22 cm / 8.6"
Our products are hand finished to ensure an authentic vintage look and therefore the may	Wall mount screws not included.	Projection: 27 cm / 10.6"
vary slightly from those shown in the images.	- Wall mount rose: Brass, Pewter.	Wall Rose Diameter: 13 cm / 5.1"
Bulb required: Standard screw (E27) fitting, max 40W.		Wall Rose Depth: 3 cm / 1.2"
Weight: 0.6 kg	-	

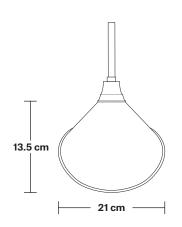
Swan Neck Cone Wall Light - 8 Inch

Product Code: SN-CWL8

H: 32 cm x W: 21 cm x D: 35 cm







SPECIFICATIONS INFORMATION DIMENSIONS

We meet all UK and EU lighting and safety regulations.

Our products are hand finished to ensure an authentic vintage look and therefore the may vary slightly from those shown in the images.

Bulb required: Standard screw (E27) fitting,

Shade weight: 0.25 kg | Holder weight: 0.6 kg

Maximum weight: 0.85 kg

Finishes: Brass, Pewter.

Ready to be installed, installation required.

Wall mount screws not included.

Holders available: Brass, Pewter.

Wall Mount: Pewter.

Shade Diameter: 21 cm / 8.2"

Shade Height (no holder): 13.5 cm / 5.3"

Holder Depth: 6 cm / 2.3"

Holder Height: 25 cm / 10"

Ceiling Rose Diameter: 13 cm / 5.1"

Ceiling Rose Height: 3 cm / 1.2"

Swan Neck

These ceiling fittings are completely pre-wired and only require a small amount of assembly after connecting to the mains wiring:

- Once the wall holder is installed, unscrew the black ring.
- Hold the shade in place onto the holder.

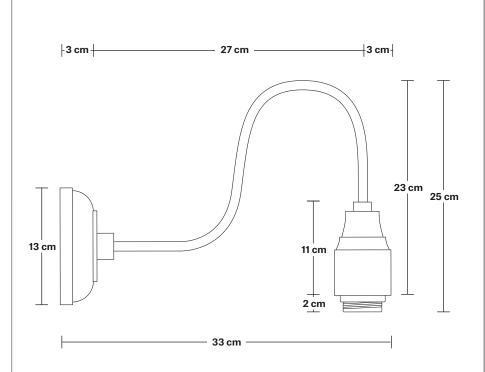
- Once in place, begin to screw the black ring.
- Once secure, it will hold the shade to the holder, your Swan Neck is now installed.

Wall Holder 256 Cone - 7 Inch 257 Round 258 Dome 259 Cone - 12 Inch 261 Step 262 Giant Step 263 Giant Hat 264 Glass Funnel 265 Glass Dome 266 Wire Cage 267

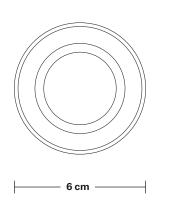
Swan Neck Wall Holder

Product Code: SN-WL

H: 25 cm x W: 13 cm x D: 33 cm





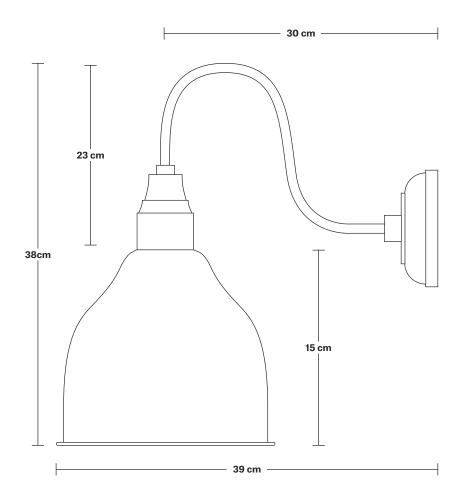


SPECIFICATIONS	INFORMATION	DIMENSIONS
We meet all UK and EU lighting and safety regulations.	Finishes: Brass, Pewter.	Holder Diameter: 6 cm / 2.3"
	Ready to be installed, installation required.	Holder Height: 25 cm / 10"
Our products are hand finished to ensure an authentic vintage look and therefore the may vary slightly from those shown in the images.	Wall mount screws not included.	Projection: 23 cm / 9.1"
	- Wall mount rose: Brass, Pewter.	Wall Rose Diameter: 13 cm / 5.1"
Bulb required: Standard screw (E27) fitting, max 40W.		Wall Rose Depth: 3 cm / 1.2"
Weight: 0.6 kg	-	

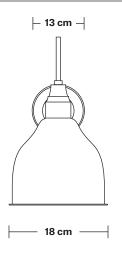
Swan Neck Cone Wall Light - 7 Inch

Product Code: SN-CWL7

H: 38 cm x W: 18 cm x D: 39 cm





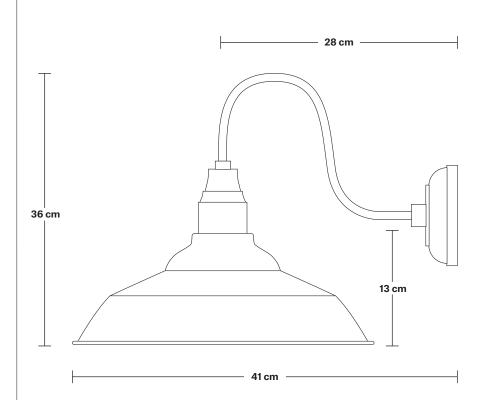


SPECIFICATIONS INFORMATION DIMENSIONS We meet all UK and EU lighting and Finishes: Brass, Pewter. Shade Diameter: 18 cm / 7" safety regulations. Shade Height (no holder): 15 cm / 6.1" Ready to be installed, installation required. Our products are hand finished to ensure an Holder Diameter: 6 cm / 2.3" authentic vintage look and therefore the may Wall mount screws not included. vary slightly from those shown in the images. Holders available: Brass, Pewter. Holder Height: 25 cm / 10" Bulb required: Standard screw (E27) fitting, Wall Rose Diameter: 13 cm / 5.1" max 40W. Wall Rose Height: 3 cm / 1.2" Shade weight: 0.35 kg | Holder weight: 0.6 kg Maximum weight: 0.95 kg

Swan Neck Round Wall Light - 8 Inch

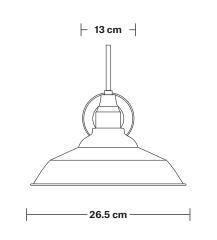
Product Code: SN-RWL11

H: 32 cm x W: 21 cm x D: 35 cm



Maximum weight: 0.85 kg



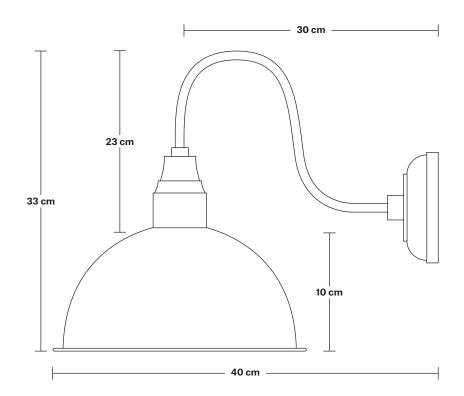


SPECIFICATIONS	INFORMATION	DIMENSIONS
We meet all UK and EU lighting and safety regulations.	Finishes: Brass, Pewter.	Shade Diameter: 26.5 cm / 10.4"
	Ready to be installed, installation required.	Shade Height (no holder): 13 cm / 5"
Our products are hand finished to ensure an authentic vintage look and therefore the may vary slightly from those shown in the images.	Wall mount screws not included.	Holder Depth: 6 cm / 2.3"
	Holders available: Brass, Pewter.	Holder Height: 25 cm / 10"
Bulb required: Standard screw (E27) fitting, max 40W.		Wall Rose Diameter: 13 cm / 5.1"
Shade weight: 0.25 kg Holder weight: 0.6 kg		Wall Rose Height: 3 cm / 1.2"

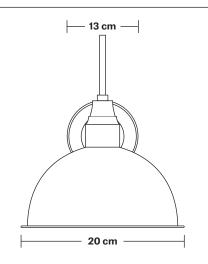
Swan Neck Dome Wall Light - 8 Inch

Product Code: SN-DWL8

H: 33 cm x W: 20 cm x D: 40 cm







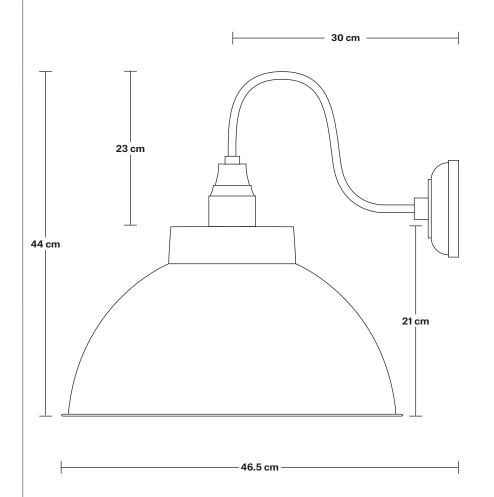
SPECIFICATIONS DIMENSIONS INFORMATION We meet all UK and EU lighting and Finishes: Brass, Pewter. Shade Diameter: 20 cm / 8" safety regulations. Shade Height (no holder): 10 cm / 4"Ready to be installed, installation required. Our products are hand finished to ensure an authentic vintage look and therefore the may Wall mount screws not included. Holder Diameter: 6 cm / 2.3" vary slightly from those shown in the images. Holders available: Brass, Pewter. Holder Height: 25 cm / 10" Bulb required: Standard screw (E27) fitting, Wall Rose Diameter: 13 cm / 5.1" Wall Rose Height: 3 cm / 1.2" Shade weight: 0.4 kg Holder weight: 0.6 kg

Maximum weight: 0.4kg

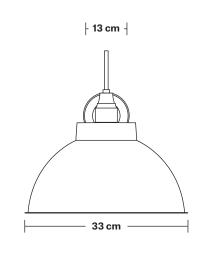
Swan Neck Dome Wall Light - 13 Inch

Product Code: SN-DWL13

H: 44 cm x W: 33 cm x D: 46.5 cm







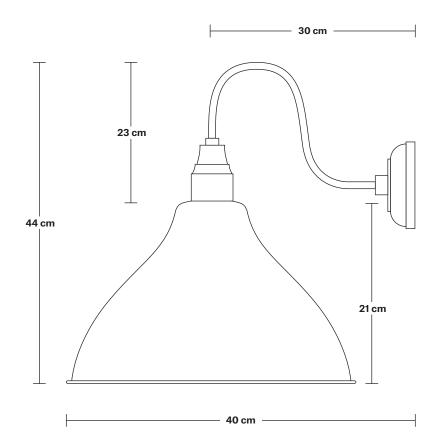
SPECIFICATIONS	INFORMATION	DIMENSIONS
We meet all UK and EU lighting and safety regulations.	Finishes: Brass, Pewter.	Shade Diameter: 33 cm / 13"
	Ready to be installed, installation required.	Shade Height (no holder): 21 cm / 8.3"
Our products are hand finished to ensure an authentic vintage look and therefore the may	Wall mount screws not included.	Holder Diameter: 6 cm / 2.3"
vary slightly from those shown in the images.	Holders available: Brass, Pewter.	Holder Height: 25 cm / 10"
Bulb required: Standard screw (E27) fitting, max 40W.		Wall Rose Diameter: 13 cm / 5.1"
Shade weight: 1.1kg Holder weight: 0.6 kg		Wall Rose Height: 3 cm / 1.2"

Maximum weight: 1.7kg

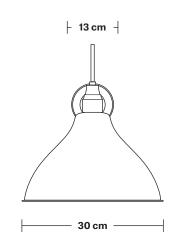
Swan Neck Cone Wall Light - 12 Inch

Product Code: SN-CWL12

H: 44 cm x W: 30 cm x D: 40 cm





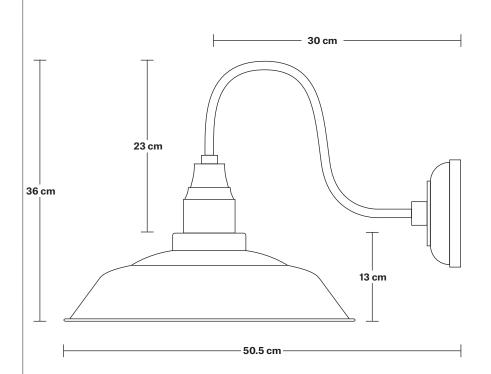


SPECIFICATIONS	INFORMATION	DIMENSIONS
We meet all UK and EU lighting and	Finishes: Brass, Pewter.	Shade Diameter: 30 cm / 12"
safety regulations.	Ready to be installed, installation required.	Shade Height (no holder): 21 cm / 8.3"
Our products are hand finished to ensure an authentic vintage look and therefore the may vary slightly from those shown in the images. Bulb required: Standard screw (E27) fitting, max 40W.	Wall mount screws not included.	Holder Diameter: 6 cm / 2.3"
	Holders available: Brass, Pewter.	Holder Height: 25 cm / 10"
		Wall Rose Diameter: 13 cm / 5.1"
Shade weight: 0.85 kg Holder weight: 0.6 kg		Wall Rose Height: 3 cm / 1.2"
Maximum weight: 1.45 kg	1	1

Swan Neck Step Wall Light - 16 Inch

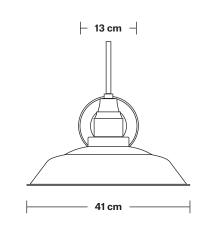
Product Code: SN-SWL16

H: 36 cm x W: 41 cm x D: 50.5 cm



Maximum weight: 1.8 kg



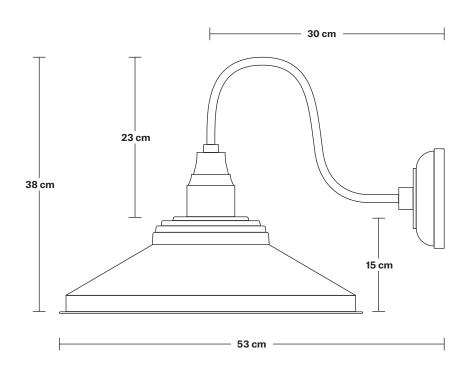


SPECIFICATIONS	INFORMATION	DIMENSIONS
We meet all UK and EU lighting and safety regulations.	Finishes: Brass, Pewter.	Shade Diameter: 41 cm / 16"
	Ready to be installed, installation required.	Shade Height (no holder): 13 cm / 5.1"
Our products are hand finished to ensure an authentic vintage look and therefore the may vary slightly from those shown in the images.	Wall mount screws not included.	Holder Diameter: 6 cm / 2.3"
	Holders available: Brass, Pewter.	Holder Height: 25 cm / 10"
Bulb required: Standard screw (E27) fitting, max 40W.		Wall Rose Diameter: 13 cm / 5.1"
Shade weight: 1.2 kg Holder weight: 0.6 kg		Wall Rose Height: 3 cm / 1.2"

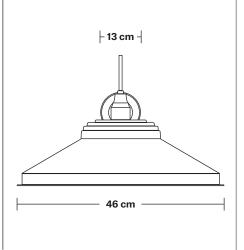
Swan Neck Giant Step Wall Light - 18 Inch

Product Code: SN-GSWL18

H: 38 cm x W: 46 cm x D: 53 cm





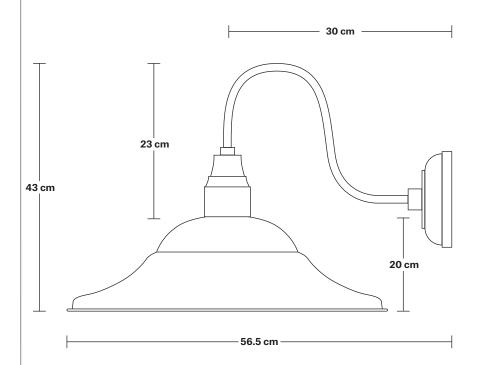


SPECIFICATIONS	INFORMATION	DIMENSIONS
We meet all UK and EU lighting and	Finishes: Brass, Pewter.	Shade Diameter: 46 cm / 18"
safety regulations.	Ready to be installed, installation required.	Shade Height (no holder): 15 cm / 6"
Our products are hand finished to ensure an authentic vintage look and therefore the may	Wall mount screws not included.	Holder Diameter: 6 cm / 2.3"
vary slightly from those shown in the images. Bulb required: Standard screw (E27) fitting, max 40W.	Holders available: Brass, Pewter.	Holder Height: 25 cm / 10"
		Wall Rose Diameter: 13 cm / 5.1"
Shade weight: 1.4 kg Holder weight: 0.6 kg		Wall Rose Height: 3 cm / 1.2"
Maximum weight: 2 kg	I	

Swan Neck Giant Hat Wall Light - 21 Inch

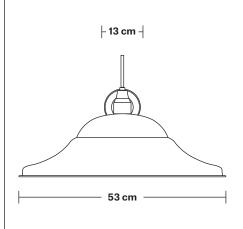
Product Code: SN-GHWL21

H: 43 cm x W: 53 cm x D: 56.5 cm



Maximum weight: 2.4 kg



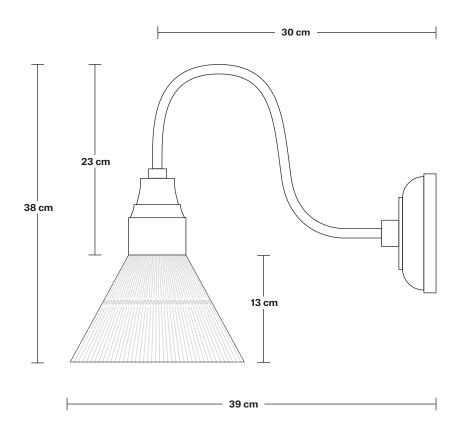


SPECIFICATIONS	INFORMATION	DIMENSIONS
We meet all UK and EU lighting and safety regulations.	Finishes: Brass, Pewter.	Shade Diameter: 53 cm / 21"
	Ready to be installed, installation required.	Shade Height (no holder): 20 cm / 7.9"
Our products are hand finished to ensure an authentic vintage look and therefore the may vary slightly from those shown in the images.	Wall mount screws not included.	Holder Diameter: 6 cm / 2.3"
	Holders available: Brass, Pewter.	Holder Height: 25 cm / 10"
Bulb required: Standard screw (E27) fitting, max 40W.		Wall Rose Diameter: 13 cm / 5.1"
Shade weight: 1.8 kg Holder weight: 0.6 kg		Wall Rose Height: 3 cm / 1.2"

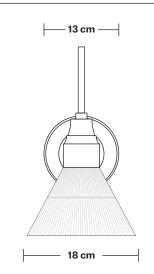
Swan Neck Glass Funnel Wall Light - 7 Inch

Product Code: SN-GLFWL7

H: 38 cm x W: 18 cm x D: 39 cm







SPECIFICATIONS INFORMATION DIMENSIONS

We meet all UK and EU lighting and safety regulations.

Our products are hand finished to ensure an authentic vintage look and therefore the may vary slightly from those shown in the images.

Bulb required: Standard screw (E27) fitting, max 40W.

Shade weight: 0.6 kg | Holder weight: 0.6 kg

Maximum weight: 1.2 kg

Finishes: Glass.

Ready to be installed, installation required.

Wall mount screws not included.

Holders available: Brass, Pewter.

Wall rose: Brass, Pewter.

Shade Diameter: 18 cm / 7"

Shade Height (no holder): 13 cm / 5"

Holder Diameter: 6 cm / 2.3"

Holder Height: 25 cm / 10"

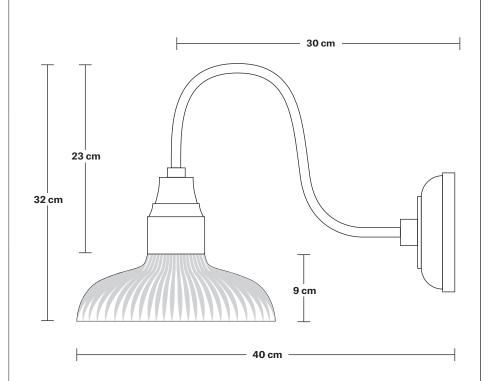
Wall Rose Diameter: 13 cm / 5.1"

Wall Rose Height: 3 cm / 1.2"

Swan Neck Glass Dome Wall Light - 8 inch

Product Code: SN-GLDWL8

H: 32 cm x W: 20 cm x D: 40 cm







SPECIFICATIONS INFORMATION DIMENSIONS

We meet all UK and EU lighting and safety regulations.

Our products are hand finished to ensure an authentic vintage look and therefore the may vary slightly from those shown in the images.

Bulb required: Standard screw (E27) fitting, max 40W.

Shade weight: 0.65 kg | Holder weight: 0.6 kg

Maximum weight: 1.25 kg

Finishes: Glass.

Ready to be installed, installation required.

Wall mount screws not included.

Holders available: Brass, Pewter.

Wall rose: Brass, Pewter.

Shade Diameter: 20 cm / 7.8"

Shade Height (no holder): 9 cm / 3.5"

Holder Diameter: 6 cm / 2.3"

Holder Height: 25 cm / 10"

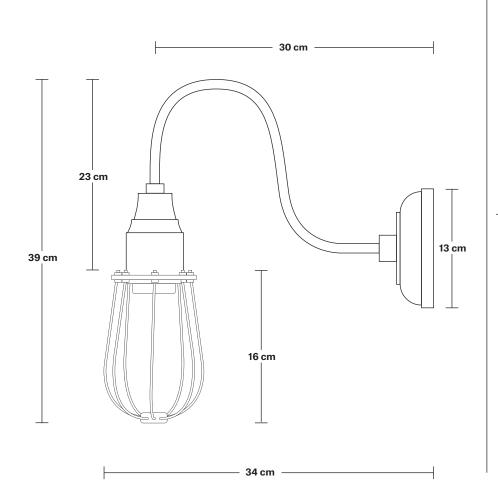
Wall Rose Diameter: 13 cm / 5.1"

Wall Rose Height: 3 cm / 1.2"

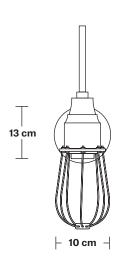
Swan Neck Wire Cage Wall Light

Product Code: SN-WCWL4

H: 39 cm x W: 13 cm x D: 34 cm







SPECIFICATIONS	INFORMATION	DIMENSIONS
We meet all UK and EU lighting and safety regulations.	Finishes: Brass, Pewter.	Shade Diameter: 10 cm / 4"
	Ready to be installed, installation required.	Shade Height (no holder): 16 cm / 6.3"
Our products are hand finished to ensure an authentic vintage look and therefore the may	Wall mount screws not included.	Holder Diameter: 6 cm / 2.3"
vary slightly from those shown in the images.	Holders available: Brass, Pewter.	Holder Height: 25 cm / 10"
Bulb required: Standard screw (E27) fitting, max 40W.	Wall rose: Brass, Pewter.	Wall Rose Diameter: 13 cm / 5.1"
Shade weight: 0.2 kg Holder weight: 0.6 kg		Wall Rose Height: 3 cm / 1.2"
Maximum weight: 0.8 kg		1

Swan Neck Outdoor & Bathroom

These ceiling fittings are completely pre-wired and only require a small amount of assembly after connecting to the mains wiring:

Caution - fragile item, extra care needed when installing.

- Once the wall holder is installed, install the bulb.

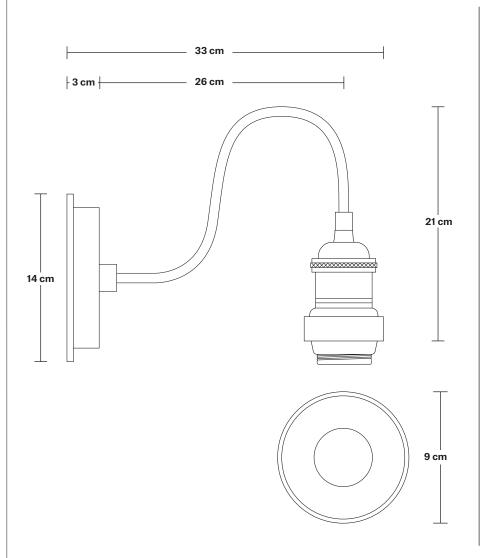
- After installing the bulb, screw in the glass cover.
- Once secure, your Swan Neck Wall Light is now installed.

Wall Holder - Tube 270 Wall Holder - Globe 271 Tube Glass 272 Globe Glass 273

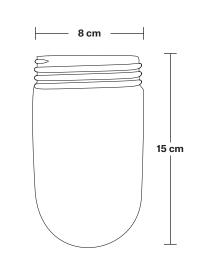
Swan Neck Outdoor & Bathroom Dome Wall Light - 8 Inch - Tube Glass

Product Code: SN-IP65-WLH

H: 21 cm x W: 14 cm x D: 33 cm





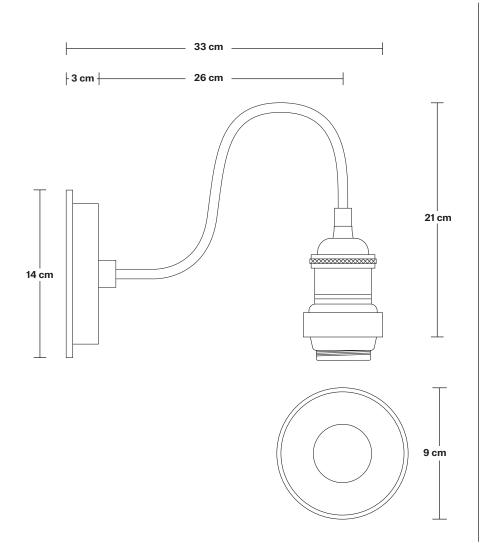


SPECIFICATIONS	INFORMATION	DIMENSIONS
We meet all UK and EU lighting and	Finishes: Brass, Pewter, Copper.	Holder Diameter: 33 cm / 12.9"
safety regulations.	Ready to be installed, installation required.	Holder Height: 21 cm / 8.2"
Our products are hand finished to ensure an authentic vintage look and therefore the may	Wall mount screws not included.	Wall Rose Diameter: 14 cm / 5.5"
vary slightly from those shown in the images.	Holders available: Brass, Pewter, Copper.	Wall Rose Depth: 3 cm / 1.2"
Bulb required: Standard screw (E27) fitting, max 40W.	Wall rose: Pewter.	_
Maximum weight: 1 kg	IP rating: IP65 with glass (Tube, Globe).	_

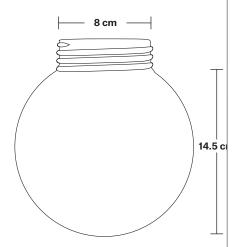
Swan Neck Outdoor & Bathroom Dome Wall Light - 8 Inch - Globe Glass

Product Code: SN-IP65-WLH-GLG

H: 21 cm x W: 14 cm x D: 33 cm







SPECIFICATIONS INFORMATION DIMENSIONS

We meet all UK and EU lighting and safety regulations.

Our products are hand finished to ensure an authentic vintage look and therefore the may vary slightly from those shown in the images.

Bulb required: Standard screw (E27) fitting, max 40W.

Maximum weight: 1 kg

Finishes: Brass, Pewter, Copper.

Ready to be installed, installation required.

Wall mount screws not included.

Holders available: Brass, Pewter, Copper.

Wall rose: Pewter.

IP rating: IP65 with glass (Tube, Globe).

Holder Diameter: 33 cm / 12.9"

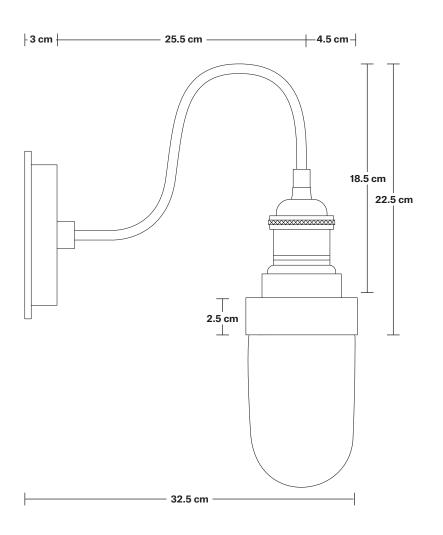
Holder Height: 21 cm / 8.2"

Wall Rose Diameter: 14 cm / 5.5"

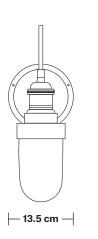
Swan Neck Outdoor & Bathroom Wall Light - Tube Glass

Product Code: SN-IP65-WL

H: 37.5 cm x W: 13.5 cm x D: 32.5 cm





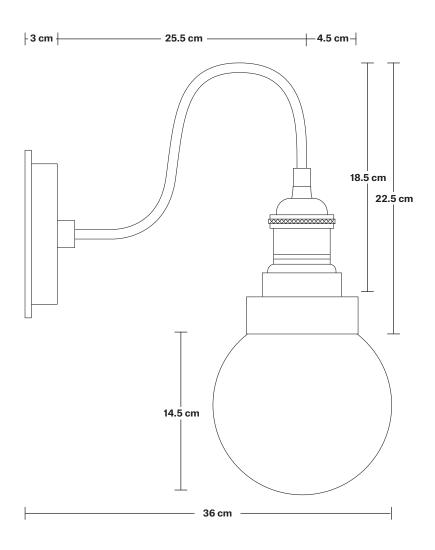


SPECIFICATIONS	INFORMATION	DIMENSIONS
We meet all UK and EU lighting and	Finishes: Brass, Pewter, Copper.	Holder Diameter: 32.5 cm / 12.8"
safety regulations.	Ready to be installed, installation required.	Holder Height: 22.5 cm / 8.9"
Our products are hand finished to ensure an authentic vintage look and therefore the may	Wall mount screws not included.	Wall Rose Diameter: 13.5 cm / 5.3
vary slightly from those shown in the images.	- Wall rose: Pewter.	Wall Rose Depth: 3 cm / 1.2"
Bulb required: Standard screw (E27) fitting, max 40W.	IP rating: IP65 with Tube glass.	_
Weight: 1 kg	-	_

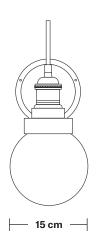
Swan Neck Outdoor & Bathroom Wall Light - Globe Glass

Product Code: SN-IP65-WL-GLG

H: 37 cm x W: 15 cm x D: 36 cm







SDECIEICATIONS	INFORMATION	DIMENSIONS

We meet all UK and EU lighting and safety regulations.

Our products are hand finished to ensure an authentic vintage look and therefore the may vary slightly from those shown in the images.

Bulb required: Standard screw (E27) fitting, max 40W.

Weight: 1 kg

Finishes: Brass, Pewter, Copper.

Ready to be installed, installation required.

Wall mount screws not included.

Wall rose: Pewter.

IP rating: IP65 with Globe glass.

Holder Diameter: 32.5 cm / 12.8"

Holder Height: 22.5 cm / 8.9"

Wall Rose Diameter: 13.5 cm / 5.3"

Swan Neck Outdoor & Bathroom

These ceiling fittings are completely pre-wired and only require a small amount of assembly after connecting to the mains wiring:

- Once the wall holder is installed, unscrew the black ring.
- Hold the shade in place onto the holder.
- After holding the shade in its place, place the threaded metal ring beneath the shade (if you don't want to have a shade, simply screw the threaded metal ring directly on the

holder).

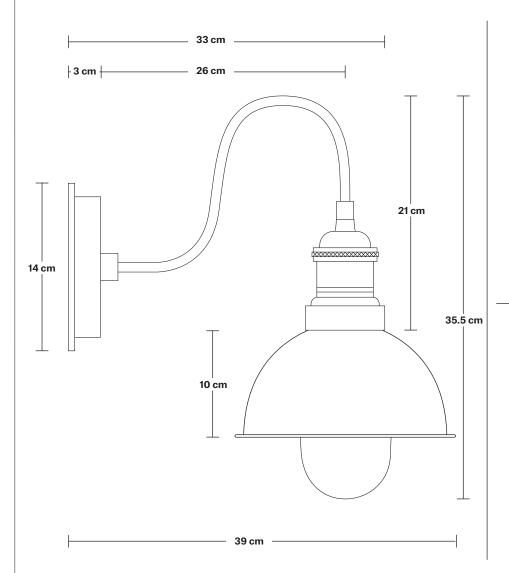
- Once in place, begin to screw the black ring.
- Once secure, it will hold the shade and the threaded metal ring to the holder.
- Once in place, install the bulb.
- After installing the bulb, screw in the glass cover.
- Once secure, your Swan Wall Light is now installed.

Dome 276
Step 280
Giant Step 281
Giant Hat 282
Giant Bell 283

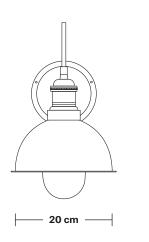
Swan Neck Outdoor & Bathroom Dome Wall Light - 8 Inch - Tube Glass

Product Code: SN-IP65-DWL8

H: 35.5 cm x W: 20 cm x D: 39 cm







SPECIFICATIONS INFORMATION DIMENSIONS

We meet all UK and EU lighting and safety regulations.

Our products are hand finished to ensure an authentic vintage look and therefore the may vary slightly from those shown in the images.

Bulb required: Standard screw (E27) fitting, max 40W.

Shade weight: 0.4 kg | Holder weight: 1 kg

Maximum weight: 1.4 kg

Finishes: Brass, Copper, Pewter & Copper, Pewter & Brass.

Ready to be installed, installation required.

Wall mount screws not included.

Holders available: Brass, Pewter, Copper.

Wall rose: Pewter.

IP rating: IP65 with Tube glass.

Shade Diameter: 20 cm / 8"

Shade Height: 10 cm / 4"

Holder Diameter: 33 cm / 12.9"

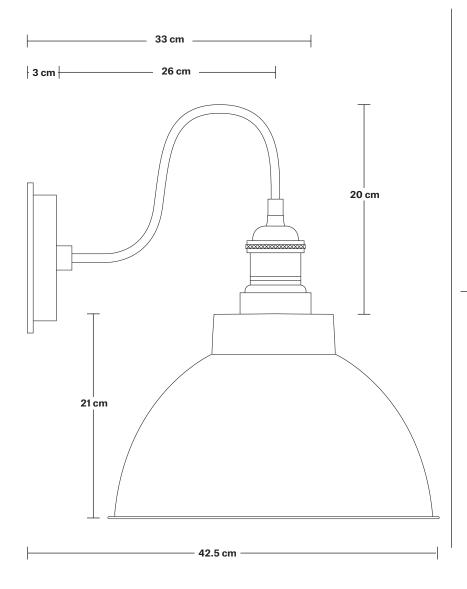
Holder Height: 21 cm / 8.2"

Wall Rose Diameter: 14 cm / 5.5"

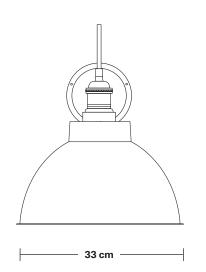
Swan Neck Outdoor & Bathroom Dome Wall Light - 13 Inch

Product Code: SN-IP65-DWL13

H: 41 cm x W: 33 cm x D: 45.5 cm







SPECIFICATIONS INFORMATION DIMENSIONS

We meet all UK and EU lighting and safety regulations.

Our products are hand finished to ensure an authentic vintage look and therefore the may vary slightly from those shown in the images.

Bulb required: Standard screw (E27) fitting, max 40W

Shade weight: 1.1 kg | Holder weight: 1 kg

Maximum weight: 2.1 kg

Finishes: Brass, Copper, Pewter & Copper, Pewter & Brass.

Ready to be installed, installation required.

Wall mount screws not included.

Holders available: Brass, Pewter, Copper.

Wall rose: Pewter.

IP rating: IP65 with glass (Tube, Globe).

Shade Diameter: 33 cm / 13"

Shade Height (no holder): 21 cm / 8.3"

Holder Diameter: 31.5 cm / 12.4"

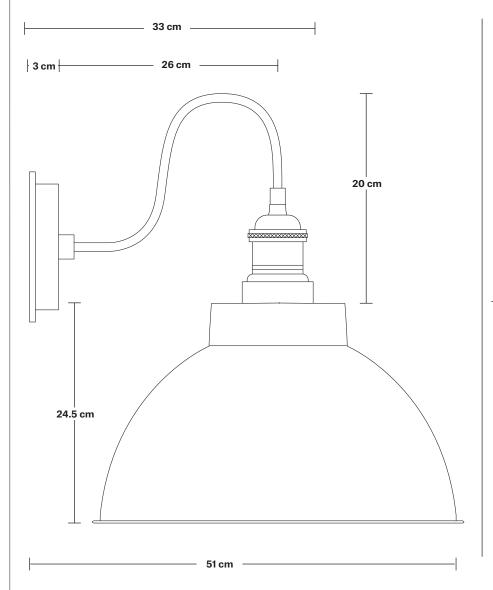
Holder Height: 20 cm / 7.8"

Wall Rose Diameter: 14 cm / 5.5"

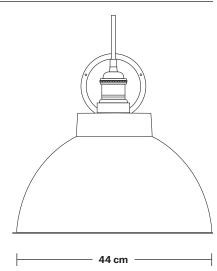
Swan Neck Outdoor & Bathroom Dome Wall Light - 17 Inch

Product Code: SN-IP65-DWL17

H: 44.5 cm x W: 44 cm x D: 51 cm







SPECIFICATIONS INFORMATION DIMENSIONS

We meet all UK and EU lighting and safety regulations.

Our products are hand finished to ensure an authentic vintage look and therefore the may vary slightly from those shown in the images.

Bulb required: Standard screw (E27) fitting, may 40W

Shade weight: 2.1 kg | Holder weight: 1 kg

Maximum weight: 3.1 kg

Finishes: Brass, Copper, Pewter & Copper, Pewter & Brass.

Ready to be installed, installation required.

Wall mount screws not included.

Holders available: Brass, Pewter, Copper.

Wall rose: Pewter.

IP rating: IP65 with glass (Tube, Globe).

Shade Diameter: 44 cm / 17.3"

Shade Height (no holder): 24.5 cm / 9.6"

Holder Diameter: 31.5 cm / 12.4"

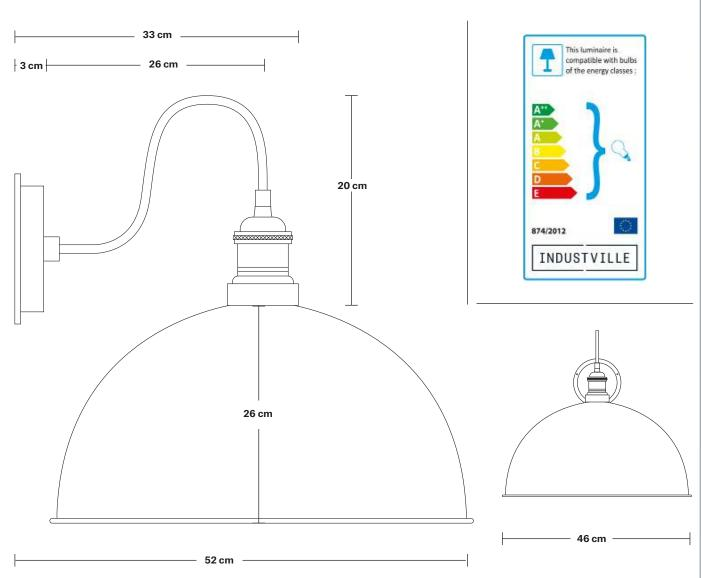
Holder Height: 20 cm / 7.8"

Wall Rose Diameter: 14 cm / 5.5"

Swan Neck Outdoor & Bathroom Dome Wall Light - 18 Inch

Product Code: SN-IP65-DWL18

H: 46 cm x W: 46 cm x D: 52 cm



SPECIFICATIONS INFORMATION DIMENSIONS We meet all UK and EU lighting and Finishes: Pewter & Copper Shade Diameter: 46 cm / 18"

safety regulations.

Our products are hand finished to ensure an authentic vintage look and therefore the may vary slightly from those shown in the images.

Bulb required: Standard screw (E27) fitting,

Shade weight: 2.1 kg | Holder weight: 1 kg

Maximum weight: 3.1 kg

Ready to be installed, installation required.

Wall mount screws not included.

Holders available: Pewter, Copper.

Wall rose: Pewter.

IP rating: IP65 with glass (Tube, Globe).

Shade Height (no holder): 26 cm / 10"

Holder Diameter: 31.5 cm / 12.4"

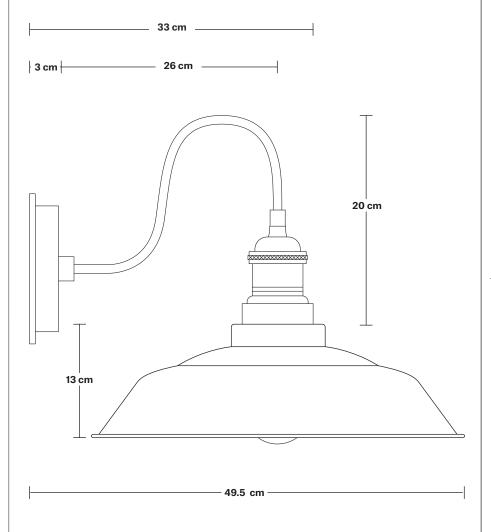
Holder Height: 20 cm / 7.8"

Wall Rose Diameter: 14 cm / 5.5"

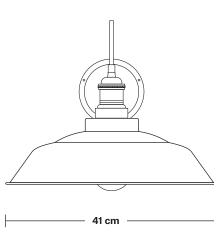
Swan Neck Outdoor & Bathroom Step Wall Light - 16 Inch

Product Code: SN-IP65-SWL16

H: 35 cm x W: 41 cm x D: 49.5 cm







SPECIFICATIONS INFORMATION DIMENSIONS We meet all UK and EU lighting and Shade Diameter: 41 cm / 16" Finishes: Brass.

safety regulations.

Our products are hand finished to ensure an authentic vintage look and therefore the may vary slightly from those shown in the images.

Bulb required: Standard screw (E27) fitting,

Shade weight: 1.2 kg | Holder weight: 1 kg

Maximum weight: 2.2 kg

Ready to be installed, installation required.

Wall mount screws not included.

Holders available: Brass, Pewter.

Wall rose: Pewter.

IP rating: IP65 with glass (Tube, Globe).

Shade Height (no holder): 13 cm / 5.1"

Holder Diameter: 31.5 cm / 12.4"

Holder Height: 20 cm / 7.8"

Wall Rose Diameter: 14 cm / 5.5"

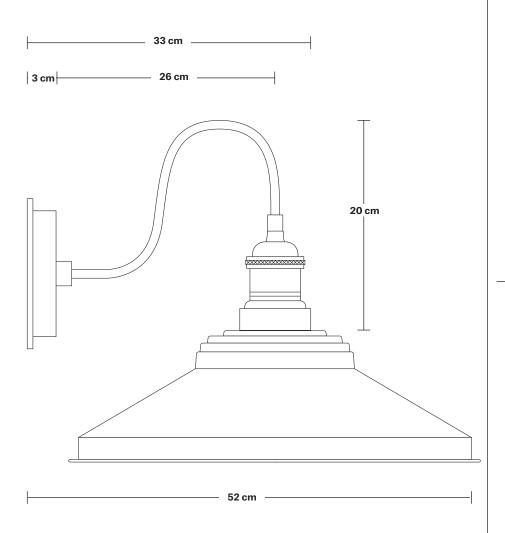
Wall Rose Depth: 3 cm / 1.2"

280

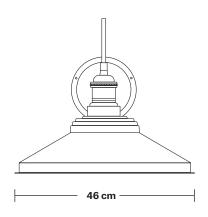
Swan Neck Outdoor & Bathroom Giant Step Wall Light - 18 Inch

Product Code: SN-IP65-GSWL18

H: 36 cm x W: 46 cm x D: 52 cm







		•
CDECIEICATIONS	INFORMATION	DIMENSIONS

We meet all UK and EU lighting and safety regulations.

Our products are hand finished to ensure an authentic vintage look and therefore the may vary slightly from those shown in the images.

Bulb required: Standard screw (E27) fitting, max 40W

Shade weight: 1.4 kg | Holder weight: 1 kg

Maximum weight: 2.4 kg

Finishes: Brass.

Ready to be installed, installation required.

Wall mount screws not included.

Holders available: Brass, Pewter.

Wall rose: Pewter.

IP rating: IP65 with glass (Tube, Globe).

Shade Diameter: 46 cm / 18"

Shade Height (no holder): 15 cm / 6"

Holder Diameter: 31.5 cm / 12.4"

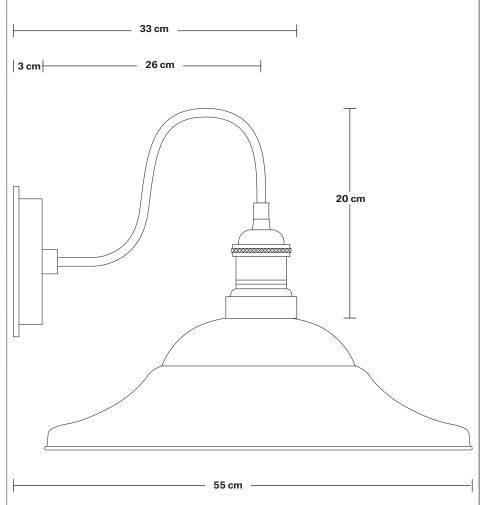
Holder Height: 20 cm / 7.8"

Wall Rose Diameter: 14 cm / 5.5"

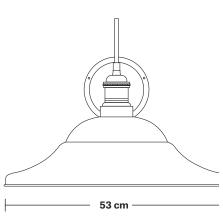
Swan Neck Outdoor & Bathroom Giant Hat Wall Light - 21 Inch

Product Code: SN-IP65-GHWL21

H: 40 cm x W: 53 cm x D: 55 cm







SPECIFICATIONS INFORMATION DIMENSIONS

We meet all UK and EU lighting and safety regulations.

Our products are hand finished to ensure an authentic vintage look and therefore the may vary slightly from those shown in the images.

Bulb required: Standard screw (E27) fitting, max 40W

Shade weight: 1.4 kg | Holder weight: 1 kg

Maximum weight: 2.4 kg

Finishes: Brass.

Ready to be installed, installation required.

Wall mount screws not included.

Holders available: Brass, Pewter.

Wall rose: Pewter.

IP rating: IP65 with glass (Tube, Globe).

Shade Diameter: 53 cm / 21"

Shade Height (no holder): 20 cm / 7.9"

Holder Diameter: 31.5 cm / 12.4"

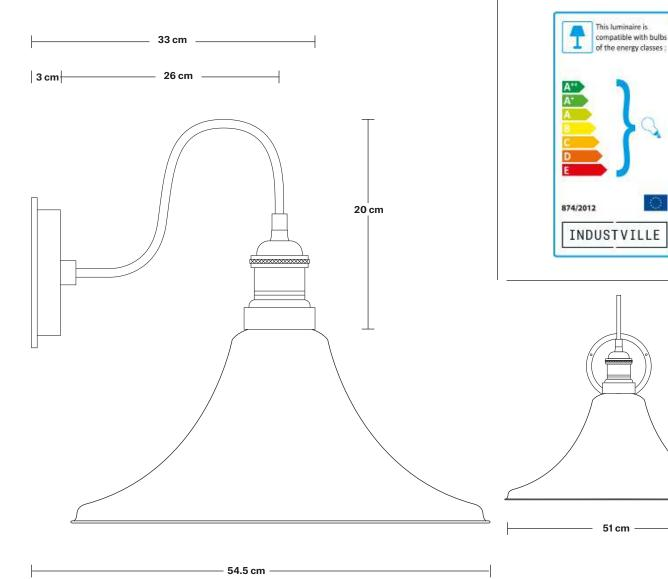
Holder Height: 20 cm / 7.8"

Wall Rose Diameter: 14 cm / 5.5"

Swan Neck Outdoor & Bathroom Giant Bell Wall Light - 20 Inch

Product Code: SN-IP65-GBLWL20

H: 50 cm x W: 51 cm x D: 54.5 cm



SPECIFICATIONS INFORMATION DIMENSIONS

We meet all UK and EU lighting and safety regulations.

Our products are hand finished to ensure an authentic vintage look and therefore the may vary slightly from those shown in the images.

Bulb required: Standard screw (E27) fitting, may 40W

Shade weight: 1.8 kg | Holder weight: 1 kg

Maximum weight: 2.8 kg

Finishes: Brass.

Ready to be installed, installation required.

Wall mount screws not included.

Holders available: Brass, Pewter.

Wall rose: Pewter.

IP rating: IP65 with glass (Tube, Globe).

Shade Diameter: 51 cm / 20"

Shade Height (no holder): 30 cm / 11.8"

Holder Diameter: 31.5 cm / 12.4"

Holder Height: 20 cm / 7.8"

Wall Rose Diameter: 14 cm / 5.5"



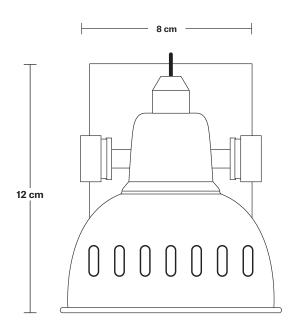
These fittings are completely pre-wired and only require installation of the bulb after connection to the mains wiring.

Single 286 Double 287

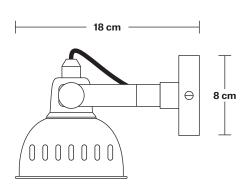
Swivel Spotlight Flush Mount/Wall Light - Single

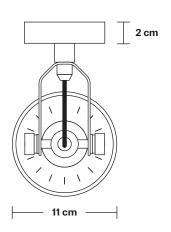
Product Code: SW-SFM-S

H: 12 cm x W: 11 cm x D: 18 cm







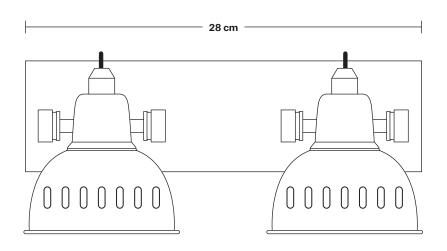


SPECIFICATIONS	INFORMATION	DIMENSIONS
We meet all UK and EU lighting and	Finishes: Pewter.	Shade Diameter: 11 cm / 4.3"
safety regulations.	Ready to be installed, installation required.	Shade Height (no holder): 12 cm / 4.7"
Our products are hand finished to ensure an authentic vintage look and therefore the may vary slightly from those shown in the images.	Wall mount screws not included.	Ceiling Rose Height: 8 cm / 3.1"
	- Wall Mount: Pewter.	Ceiling Rose Width: 8 cm / 3.1"
Bulb required: Standard screw (E27) fitting, max 40W.		
Maximum weight: 0.63 kg	-	

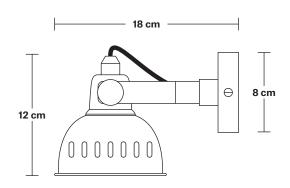
Swivel Spotlight Flush Mount/Wall Light - Double

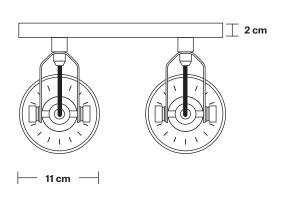
Product Code: SW-SFM-D

H: 12 cm x W: 28 cm x D: 11 cm









SPECIFICATIONS	INFORMATION	DIMENSIONS
We meet all UK and EU lighting and	Finishes: Pewter.	Shade Diameter: 11 cm / 4.3"
safety regulations.	Ready to be installed, installation required.	Shade Height (no holder): 20 cm / 7.9"
Our products are hand finished to ensure an authentic vintage look and therefore the may vary slightly from those shown in the images.	Wall mount screws not included.	Ceiling Rose Height: 8 cm / 3.2"
	- Wall Mount: Pewter.	Ceiling Rose Width: 28 cm / 11"
Bulb required: Standard screw (E27) fitting, max 40W.		
Maximum weight: 1.3 kg		

Harbour

These ceiling fittings are completely pre-wired and only require a small amount of assembly after connecting to the mains wiring:

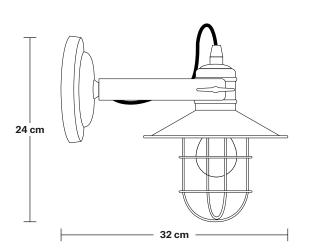
- Once the wall holder is installed, install the bulb.
- After installing the bulb, affix the cage by twisting it on the wall holder.
- Your Harbour Wall Sconce is now installed.

Harbour 290

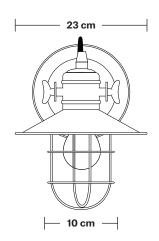
Harbour Flush Mount/Wall Light - 6 Inch

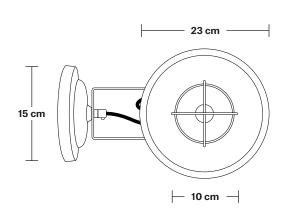
Product Code: HR-WLFM6

H: 24 cm x W: 23 cm x D: 32 cm









SPECIFICATIONS	INFORMATION	DIMENSIONS
We meet all UK and EU lighting and	Finishes: Pewter.	Shade Diameter: 23 cm / 9"
safety regulations.	Ready to be installed, installation required.	Shade Height (no holder): 24 cm / 9.5"
Our products are hand finished to ensure an authentic vintage look and therefore the may	Wall mount screws not included.	Wall Rose Diameter: 12 cm / 4.9"
vary slightly from those shown in the images.	- Wall Mount: Pewter.	Holder Diameter: 15 cm / 5.9"
Bulb required: Standard screw (E27) fitting, max 40W.		Holder Height: 15 cm / 5.9"
Maximum weight: 1 kg	_	



Harbour

These ceiling fittings are completely pre-wired and only require a small amount of assembly after connecting to the mains wiring:

- Once the wall holder is installed, install the bulb.
- After installing the bulb screw in

the glass cover taking extra care not to screw too tightly and not using too much force.

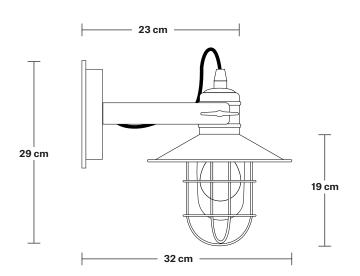
- Affix the cage by twisting it on to the wall holder.
- Once secure, your Wall Light is now installed.

Outdoor & Bathroom 294

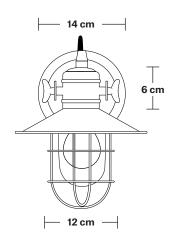
Harbour Outdoor & Bathroom Flush Mount/Wall Light - 6 Inch

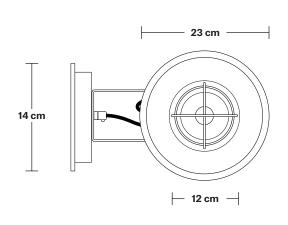
Product Code: HR-IP65-WLFM6-P

H: 29 cm x W: 23 cm x D: 32 cm









SPECIFICATIONS	INFORMATION	DIMENSIONS
We meet all UK and EU lighting and safety regulations.	Finishes: Pewter.	Shade Diameter: 23 cm / 9"
	Ready to be installed, installation required.	Shade Height (no holder): 19 cm / 7.4"
Our products are hand finished to ensure an authentic vintage look and therefore the may	Wall mount screws not included.	Ceiling Rose Diameter: 14 cm / 5.5"
vary slightly from those shown in the images.	- Wall Mount: Pewter.	Ceiling Rose Height: 3 cm / 1.2"
Bulb required: Standard screw (E27) fitting, max 40W.	IP rating: IP65 with glass.	Holder Diameter: 6 cm / 2.3"
Maximum weight: 1.3 kg		Holder Height: 23 cm / 9"



LongArm

These ceiling fittings are completely pre-wired and only require a small amount of assembly after connecting to the mains wiring:

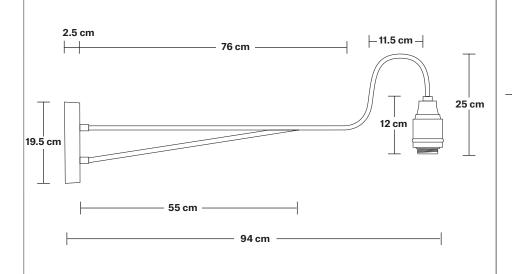
- Once the wall holder is installed, unscrew the black ring.
- Hold the shade in place onto the holder.
- Once in place, begin to screw the black ring.
- Once secure, it will hold the shade to the holder, your is now installed.

Wall Holder 298
Dome 299
Cone 303
Flat 304
Step 305
Giant Step 307
Giant Hat 308
Giant Bell 309
Wire Cage 310

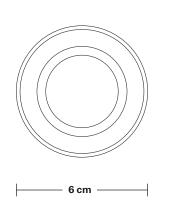
Long Arm Wall Holder

Product Code: LA-WL-P

H: 25 cm x W: 10 cm x D: 94 cm





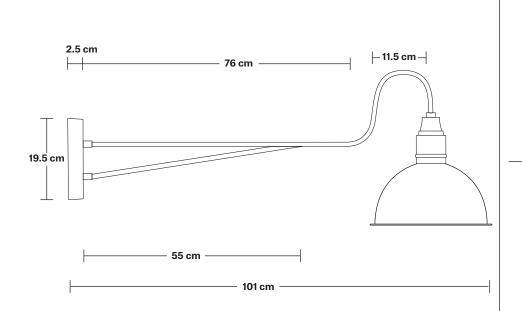


SPECIFICATIONS	INFORMATION	DIMENSIONS
We meet all UK and EU lighting and	Finishes: Pewter.	Holder Diameter: 94 cm / 37"
safety regulations.	Ready to be installed, installation required.	Holder Height: 25 cm / 9.8"
Our products are hand finished to ensure an authentic vintage look and therefore the may	Wall mount screws not included.	Holder Width: 6 cm / 2.3"
vary slightly from those shown in the images.	- Wall mount rose: Pewter.	Wall Plate Height: 19.5 cm / 7.6"
Bulb required: Standard screw (E27) fitting, max 40W.		Wall Plate Width: 10 cm / 3.9"
Weight: 1.5 kg	_	Wall Plate Depth: 2.5 cm / 0.9"
Weight: 1.5 kg	-	Wall Plate Depth: 2.5 cm / 0.9"

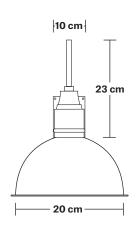
Long Arm Dome Wall Light - 8 Inch

Product Code: LA-DWL8

H: 35 cm x W: 20 cm x D: 101 cm





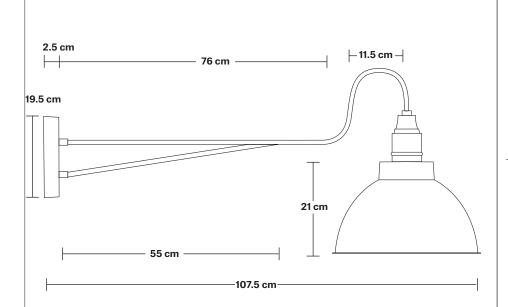


SPECIFICATIONS INFORMATION DIMENSIONS We meet all UK and EU lighting and Finishes: Brass, Pewter, Copper, Pewter & Shade Diameter: 20 cm / 8" Copper, Pewter & Brass. safety regulations. Shade Height (no holder): 10 cm / 4" Our products are hand finished to ensure an Ready to be installed, installation required. Holder Diameter: 6 cm / 2.3" authentic vintage look and therefore the may vary slightly from those shown in the images. Wall mount screws not included. Holder Height: 25 cm / 9.8" Wall mount rose: Pewter. Bulb required: Standard screw (E27) fitting, Wall Plate Height: 19.5 cm / 7.6" Shade weight: 0.4 kg Holder weight: 1.5 kg Wall Plate Width: 10 cm / 3.9" Wall Plate Depth: 2.5 cm / 0.9" Maximum weight: 1.9 kg

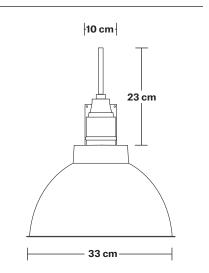
Long Arm Dome Wall Light - 13 Inch

Product Code: LA-DWL13

H: 44 cm x W: 33 cm x D: 107.5 cm

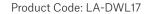


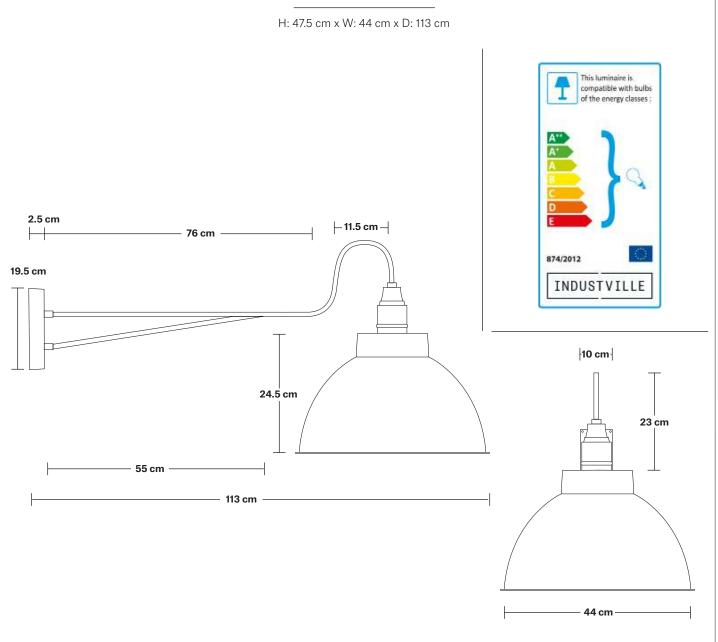




SPECIFICATIONS	INFORMATION	DIMENSIONS
We meet all UK and EU lighting and	Finishes: Brass, Pewter, Light Pewter, Copper, Copper & Pewter, Brass & Pewter.	Shade Diameter: 33 cm / 13"
safety regulations.		Shade Height (no holder): 21 cm / 8.3"
Our products are hand finished to ensure an authentic vintage look and therefore the may	Ready to be installed, installation required.	Holder Diameter: 6 cm / 2.3"
vary slightly from those shown in the images.	Wall mount screws not included.	Holder Height: 25 cm / 9.8"
Bulb required: Standard screw (E27) fitting, max 40W.	Wall mount rose: Pewter.	Wall Plate Height: 19.5 cm / 7.6"
Shade weight: 1.1 kg Holder weight: 1.5 kg		Wall Plate Width: 10 cm / 3.9"
		· · · · · · · · · · · · · · · · · · ·
Maximum weight: 2.6 kg		Wall Plate Depth: 2.5 cm / 0.9"

Long Arm Dome Wall Light - 17 Inch

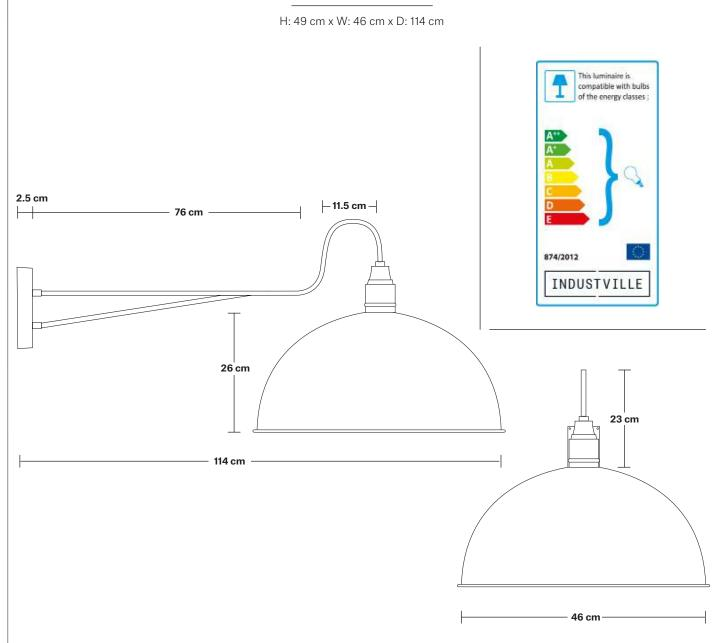




SPECIFICATIONS INFORMATION DIMENSIONS We meet all UK and EU lighting and Finishes: Brass, Pewter, Copper & Pewter, Brass Shade Diameter: 44 cm / 17.3" safety regulations. Shade Height (no holder): 24.5 cm / 9.6" Our products are hand finished to ensure an Ready to be installed, installation required. Holder Diameter: 6 cm / 2.3" authentic vintage look and therefore the may vary slightly from those shown in the images. Wall mount screws not included. Holder Height: 25 cm / 9.8" Wall mount rose: Pewter. Bulb required: Standard screw (E27) fitting, Wall Plate Height: 19.5 cm / 7.6" Shade weight: 2.1 kg Holder weight: 1.5 kg Wall Plate Width: 10 cm / 3.9" Wall Plate Depth: 2.5 cm / 0.9" Maximum weight: 3.6 kg

Long Arm Dome Wall Light - 18 Inch

Product Code: LA-DWL18

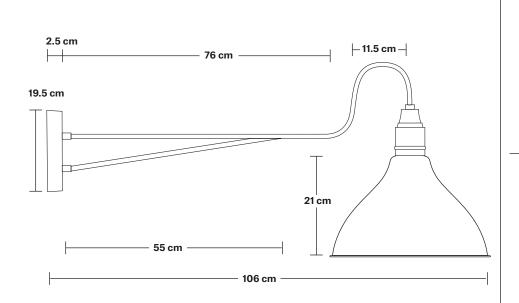


SPECIFICATIONS	INFORMATION	DIMENSIONS
We meet all UK and EU lighting and safety regulations.	Finishes: Pewter, Copper & Pewter.	Shade Diameter: 46 cm /18"
	Ready to be installed, installation required.	Shade Height (no holder): 26 cm / 10"
Our products are hand finished to ensure an authentic vintage look and therefore the may	Wall mount screws not included.	Holder Diameter: 6 cm / 2.3"
vary slightly from those shown in the images.	Wall mount rose: Pewter.	Holder Height: 25 cm / 9.8"
Bulb required: Standard screw (E27) fitting, max 40W.		Wall Plate Height: 19.5 cm / 7.6"
Shade weight: 2.1 kg Holder weight: 1.5 kg		Wall Plate Width: 10 cm / 3.9"
Maximum weight: 3.6 kg	I	Wall Plate Depth: 2.5 cm / 0.9"

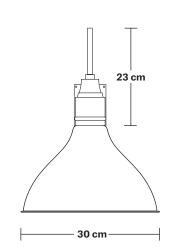
Long Arm Cone Wall Light – 12 Inch

Product Code: LA-CWL12

H: 33 cm x W: 30 cm x D: 106 cm





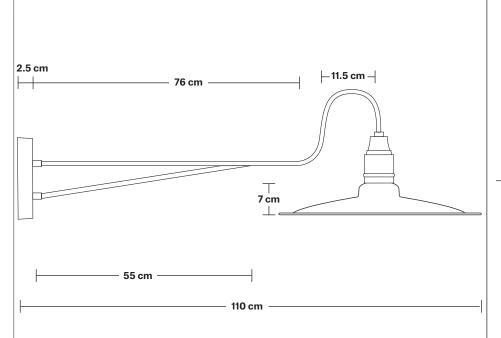


SPECIFICATIONS	INFORMATION	DIMENSIONS
We meet all UK and EU lighting and	Finishes: Pewter, Brass.	Shade Diameter: 33 cm / 13"
safety regulations.	Ready to be installed, installation required.	Shade Height (no holder): 21 cm / 8.3"
Our products are hand finished to ensure an authentic vintage look and therefore the may vary slightly from those shown in the images.	Wall mount screws not included.	Holder Diameter: 94 cm / 37"
	Wall mount rose: Pewter.	Holder Height: 25 cm / 9.8"
Bulb required: Standard screw (E27) fitting, max 40W.		Wall Plate Height: 19.5 cm / 7.6"
Shade weight: 0.85 kg Holder weight: 1.5 kg		Wall Plate Width: 10 cm / 3.9"
Maximum weight: 2.35 kg	• 1	Wall Plate Depth: 2.5 cm / 0.9"

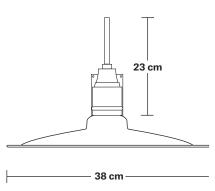
Long Arm Flat Wall Light – 15 Inch

Product Code: LA-FWL15

H: 34 cm x W: 38 cm x D: 110 cm





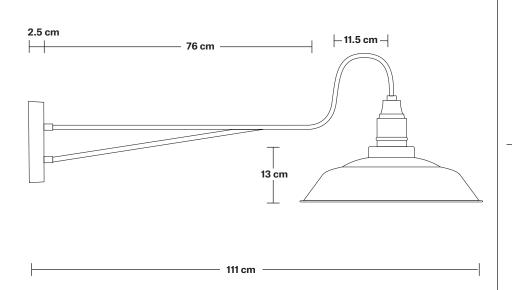


SPECIFICATIONS	INFORMATION	DIMENSIONS
We meet all UK and EU lighting and	Finishes: Pewter, Brass.	Shade Diameter: 38 cm / 15"
safety regulations.	Ready to be installed, installation required.	Shade Height (no holder): 7 cm / 2.8"
Our products are hand finished to ensure an authentic vintage look and therefore the may	Wall mount screws not included.	Holder Diameter: 94 cm / 37"
vary slightly from those shown in the images.	Wall mount rose: Pewter.	Holder Height: 25 cm / 9.8"
Bulb required: Standard screw (E27) fitting, max 40W.		Wall Plate Height: 19.5 cm / 7.6"
Shade weight: 0.9 kg Holder weight: 1.5 kg		Wall Plate Width: 10 cm / 3.9"
Maximum weight: 2.4 kg	· I	Wall Plate Depth: 2.5 cm / 0.9"

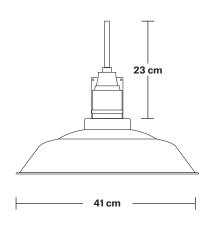
Long Arm Step Wall Light - 16 Inch

Product Code: LA-SWL16

H: 44 cm x W: 41 cm x D: 111 cm





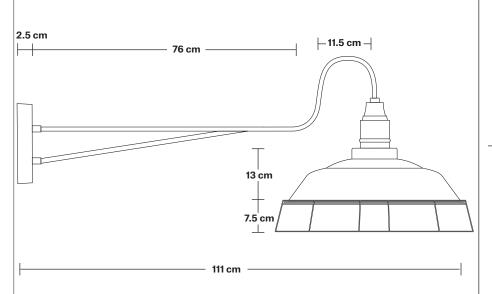


SPECIFICATIONS	INFORMATION	DIMENSIONS
We meet all UK and EU lighting and	Finishes: Brass, Light Pewter, Pewter.	Shade Diameter: 41 cm / 16"
safety regulations.	Ready to be installed, installation required.	Shade Height (no holder): 13 cm / 5.1"
Our products are hand finished to ensure an authentic vintage look and therefore the may	Wall mount screws not included.	Holder Diameter: 6 cm / 2.3"
vary slightly from those shown in the images.	Wall mount rose: Pewter.	Holder Height: 25 cm / 9.8"
Bulb required: Standard screw (E27) fitting, max 40W.		Wall Plate Height: 19.5 cm / 7.6"
Shade weight: 1.2 kg Holder weight: 1.5 kg		Wall Plate Width: 10 cm / 3.9"
Max weight: 3.1 kg		Wall Plate Depth: 2.5 cm / 0.9"

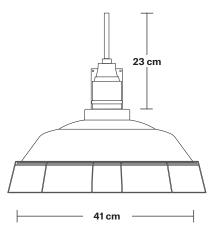
Long Arm Step Wall Light - 16 Inch - With Cage

Product Code: LA-SWL16

H: 44 cm x W: 41 cm x D: 111 cm





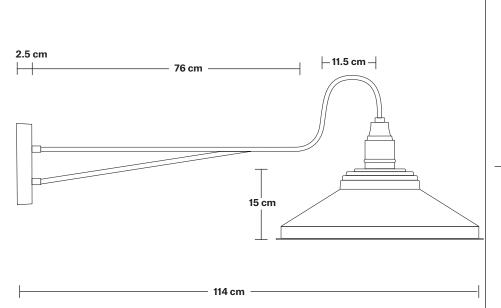


SPECIFICATIONS	INFORMATION	DIMENSIONS
We meet all UK and EU lighting and	Finishes: Brass, Light Pewter, Pewter.	Shade Diameter: 41 cm / 16"
safety regulations.	Ready to be installed, installation required.	Shade Height (no holder): 13 cm / 5.1"
Our products are hand finished to ensure an authentic vintage look and therefore the may	Wall mount screws not included.	Holder Diameter: 6 cm / 2.3"
vary slightly from those shown in the images.	Wall mount rose: Pewter.	Holder Height: 25 cm / 9.8"
Bulb required: Standard screw (E27) fitting, max 40W.		Wall Plate Height: 19.5 cm / 7.6"
Shade weight: 1.2 kg Holder weight: 1.5 kg		Wall Plate Width: 10 cm / 3.9"
Cage weight: 0.4 kg Max weight: 3.1 kg		Wall Plate Depth: 2.5 cm / 0.9"

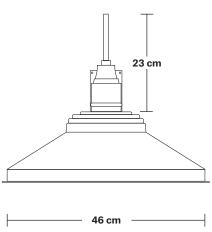
Long Arm Giant Step Wall Light - 18 Inch

Product Code: LA-GSWL18

H: 38 cm x W: 46 cm x D: 114 cm





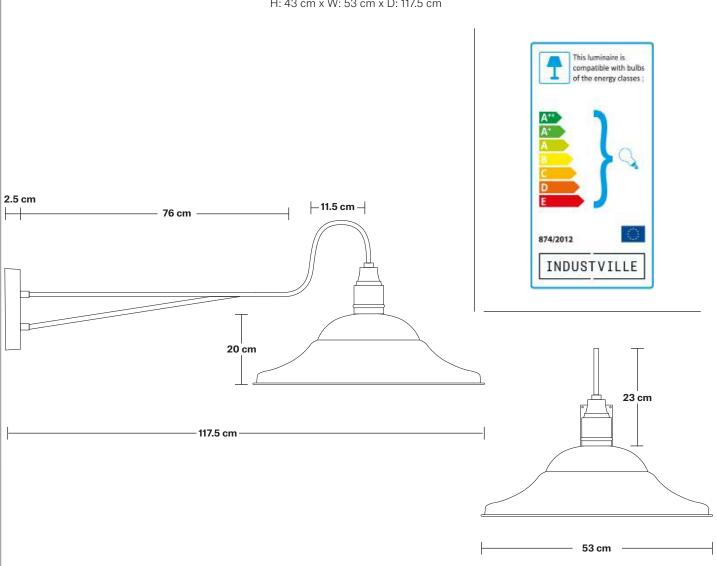


SPECIFICATIONS	INFORMATION	DIMENSIONS
We meet all UK and EU lighting and	Finishes: Brass, Pewter.	Shade Diameter: 46 cm / 18"
safety regulations.	Ready to be installed, installation required.	Shade Height (no holder): 15 cm / 6"
Our products are hand finished to ensure an authentic vintage look and therefore the may	Wall mount screws not included.	Holder Diameter: 6 cm / 2.3"
vary slightly from those shown in the images.	Wall mount rose: Pewter.	Holder Height: 25 cm / 9.8"
Bulb required: Standard screw (E27) fitting, max 40W.		Wall Plate Height: 19.5 cm / 7.6"
Shade weight: 1.4 kg Holder weight: 1.5 kg		Wall Plate Width: 10 cm / 3.9"
Max weight: 2.9 kg		Wall Plate Depth: 2.5 cm / 0.9"

Long Arm Giant Hat Wall Light - 21 Inch

Product Code: LA-GHWL21

H: 43 cm x W: 53 cm x D: 117.5 cm

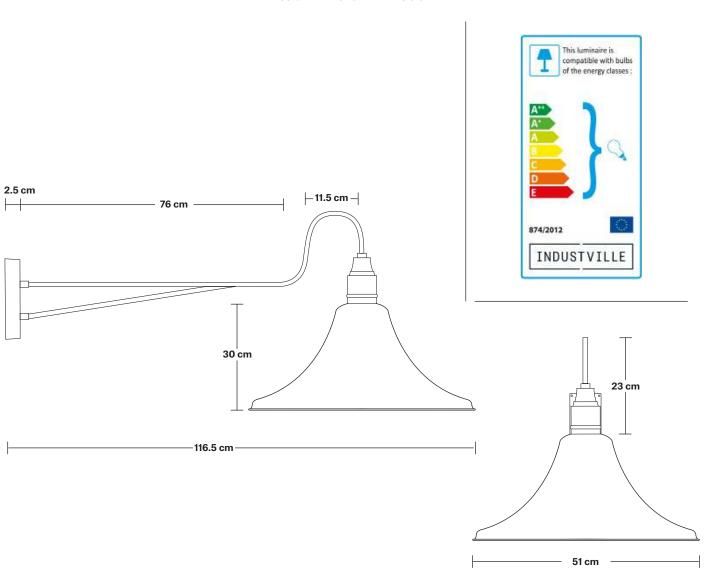


SPECIFICATIONS	INFORMATION	DIMENSIONS
We meet all UK and EU lighting and	Finishes: Brass, Pewter.	Shade Diameter: 53 cm / 21"
safety regulations.	Ready to be installed, installation required.	Shade Height (no holder): 20 cm / 7.9"
Our products are hand finished to ensure an authentic vintage look and therefore the may	Wall mount screws not included.	Holder Diameter: 6 cm / 2.3"
vary slightly from those shown in the images.	Wall mount rose: Pewter.	Holder Height: 25 cm / 9.8"
Bulb required: Standard screw (E27) fitting, max 40W.		Wall Plate Height: 19.5 cm / 7.6"
Shade weight: 1.8 kg Holder weight: 1.5 kg		Wall Plate Width: 10 cm / 3.9"
Max weight: 3.3 kg	· I	Wall Plate Depth: 2.5 cm / 0.9"

Long Arm Giant Bell Wall Light - 20 Inch



H: 53 cm x W: 51 cm x D: 116.5 cm

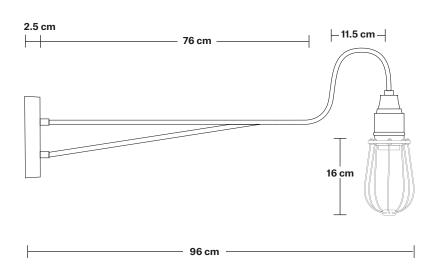


SPECIFICATIONS	INFORMATION	DIMENSIONS
We meet all UK and EU lighting and	Finishes: Brass, Pewter.	Shade Diameter: 51 cm / 20"
safety regulations.	Ready to be installed, installation required.	Shade Height (no holder): 30 cm / 11.8"
Our products are hand finished to ensure an authentic vintage look and therefore the may vary slightly from those shown in the images.	Wall mount screws not included.	Holder Diameter: 6 cm / 2.3"
	Wall mount rose: Pewter.	Holder Height: 25 cm / 9.8"
Bulb required: Standard screw (E27) fitting, max 40W.		— Wall Plate Height: 19.5 cm / 7.6"
Shade weight: 1.8 kg Holder weight: 1.5 kg		Wall Plate Width: 10 cm / 3.9"
Max weight: 3.3 kg	1	Wall Plate Depth: 2.5 cm / 0.9"

Long Arm Wire Cage Wall Light - 4 Inch

Product Code: LA-WCWL4

H: 39 cm x W: 10 cm x D: 96 cm







SPECIFICATIONS	INFORMATION	DIMENSIONS
We meet all UK and EU lighting and	Finishes: Brass, Pewter.	Shade Diameter: 10 cm / 4"
Our products are hand finished to ensure an authentic vintage look and therefore the may	Ready to be installed, installation required.	Shade Height (no holder): 16 cm / 6.3"
	Wall mount screws not included.	Holder Diameter: 6 cm / 2.3"
vary slightly from those shown in the images.	Wall mount rose: Pewter.	Holder Height: 25 cm / 9.8"
Bulb required: Standard screw (E27) fitting, max 40W.		Wall Plate Height: 19.5 cm / 7.6"
Shade weight: 0.2 kg Holder weight: 1.5 kg		Wall Plate Width: 10 cm / 3.9"
Max weight: 1.7 kg		Wall Plate Depth: 2.5 cm / 0.9"



Table Lamps

The lamp comes fully assembled with a portable plug in chordset.

- Simply place the table lamp on a flat surface like a table.
- Always ensure the light fitting is switched off from the mains before installing and changing the bulb. Once switched off, thread an E27

light bulb on to the bulb holder.

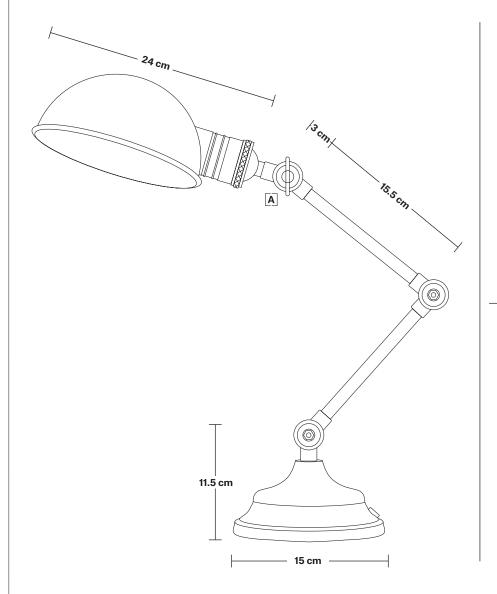
- The table lamp is adjustable only at the points highlighted (A) on the following spec sheet.
- Connect the plug in chordest emerging out from the table lamp into the mains connection.

Pharmacy Dome 314

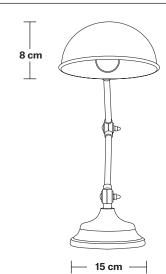
Brooklyn Pharmacy Adjustable Dome Table Lamp - 7 Inch - Gunmetal

Product Code: BR-PA-DTL7-GN

H: 60 cm x W: 15 cm x D: 17 cm







SPECIFICATIONS	INFORMATION	DIMENSIONS
We meet all UK and EU lighting and	Finishes: Gunmetal.	Shade Diameter: 17 cm / 6.7"
Our products are hand finished to ensure an authentic vintage look and therefore the may vary slightly from those shown in the images.	Cabel: 1.8m Black Twisted Fabric Flex with the ON/OFF switch.	Shade Height: 8 cm / 3.1"
		Arm Depth: 2 cm/ 0.7"
	Plug: UK AC power plug BS1362.	Arm Height: 28 cm / 11"
Bulb required: Standard screw (E27) fitting, max 40W.	Adjustable: in point A	Base Diameter: 15 cm / 6"
Maximum weight: 2.5 kg	-	Base Height: 7.5 cm / 2.9"
	-	Overall Height: 60 cm / 23"



Credits

FRONT COVER

Project Featured Photographed by James French Photography

PAGE 6

Project Featured Photographed by James French Photography

PAGE 8

Project Featured Naomi Page @barncornversionblog. Photographed by Andy Haslam Photography

PAGE 10

Project Featured Joseph Cheaney & Sons. Photographed by Andy Haslam Photography

PAGE 14

Project Featured Photographed by Andy Haslam Photography

PAGE 45

Project Featured Humble Gape. Photographed by Andy Haslam Photography

PAGE 81

Project Featured Grove Beer Tap & Grill. Designed by Snook Architects. Photographed by Andy Haslam Photography

PAGE 89

Project Featured Moose, London. Photographed by Andy Haslam Photography

PAGE 92

Project Featured Caffè Nero. Photographed by Andy Haslam Photography

PAGE 97

Project Featured Photographed by Andy Haslam Photography

PAGE 103

Project Featured Designed by Snook Architects. Photographed by Andy Haslam Photography

PAGE 109

Project Featured Frog, Hoxton

PAGE 113

Project Featured Photographed by Andy Haslam Photography

PAGE 129

Project Featured Watchfinder & Co. Photographed by Andy Haslam Photography

PAGE 135

Project Featured Photographed by Andy Haslam Photography

PAGE 157

Project Featured Photographed by Andy Haslam Photography

PAGE 171

Project Featured Photographed by Andy Haslam Photography

PAGE 175

Project Featured Photographed by Andy Haslam Photography

PAGE 179

Project Featured Photographed by Andy Haslam Photography

PAGE 183

Project Featured Photographed by Andy Haslam Photography

PAGE 191

Project Featured Photographed by Andy Haslam Photography

@barncornversionblog. Photographed by Andy Haslam Photography

PAGE 195

Project Featured Industville

PAGE 217

Project Featured Plough, Sewardstone

PAGE 199

Project Featured Wright Brothers.

Photographed by Andy Haslam Photography

PAGE 225

Project Featured Photographed by Andy

Haslam Photography

PAGE 241

Project Featured Photographed by Andy

Haslam Photography

PAGE 247

Project Featured Photographed by Andy

Haslam Photography

PAGE 289

Project Featured Photographed by Andy

Haslam Photography

PAGE 293

Project Featured Photographed by Andy

Haslam Photography

PAGE 309

Project Featured Photographed by Andy

Haslam Photography

PAGE 313

Project Featured Naomi Page

@barncornversionblog. Photographed by Andy

Haslam Photography

PAGE 316 & 317

Project Featured Naomi Page





218D, 1 Swan Road, London, SE18 5TT sales@industville.co.uk +44 (0) 20 7971 7871 www.industville.co.uk f 💆 💿 👨 INDUSTVILLE