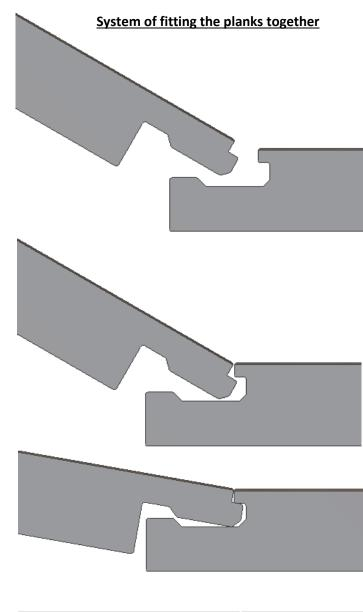
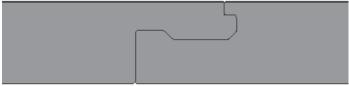
## (BPC) Bamboo plastic composite flooring installation guide



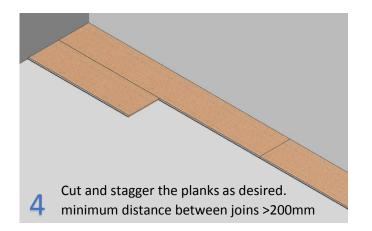
## Features/ benefits and useful information

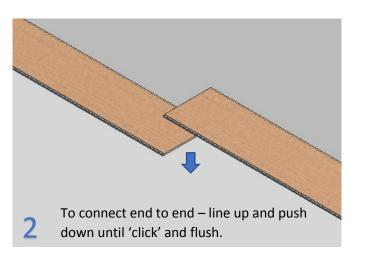
- Can be laid directly on to a flat and level floor or used with underlay
- Compatible with underfloor heating up to 60 degrees.
- You must apply a screed surface for electric underfloor heating so that the surface is flat and level.
- The floor must be laid with a small expansion gap around the edges.
- Letting the floor acclimatise before fitting is not necessary, however it is advised.
- CE mark commercial and residential use as a floor covering EN14041:2004
- Pack size 12 pieces (approx. 2.65m squared)
- Plank size 1220mm x 181mm
- 4mm thick
- To cut score the face with a sharp knife and bend on the score line
- Waterproof
- Anti-slip
- Anti-bacteria
- Wood (bamboo) and PVC composite.

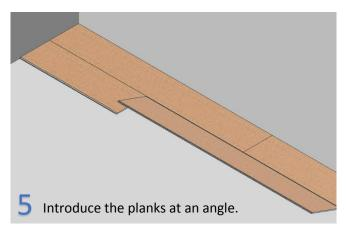


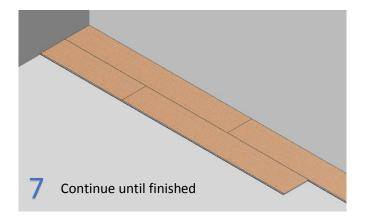



Start laying the floor on the longest wall of the room. Work left to right. Insert shims round the edges for an expansion gap.

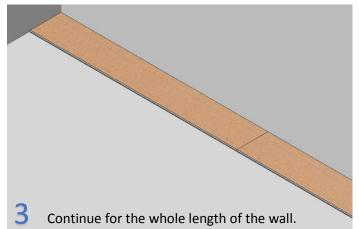


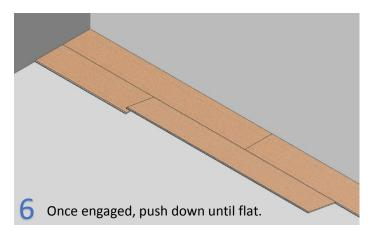












Remove the shims when you have laid all of the floor. The expansion gap is for when the floor expands if it is particularly hot or sunny.

Always use the appropriate health and safety equipment when installing flooring.