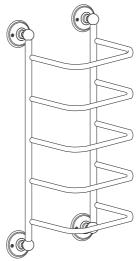
victorian _ plumbing.co.uk

CHATSWORTH

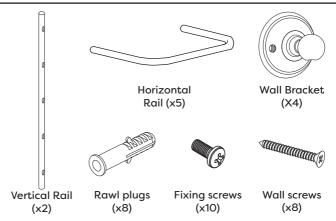
Traditional Towel Stacker



Fitting Instructions

Please follow them carefully and leave this manual with end user

Items Included:



Tools Required (Not Included):

Ensure the appropriate PPE is used during installation

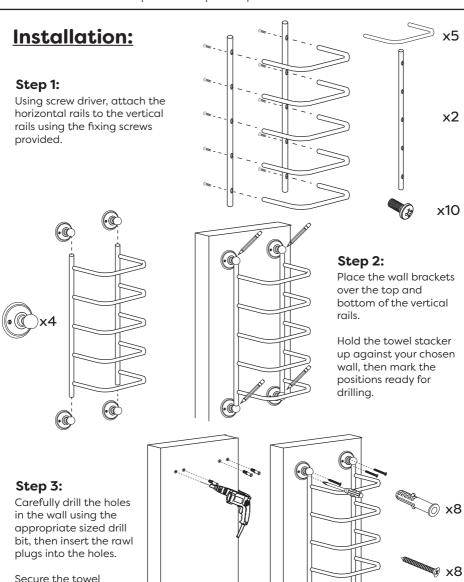
Recycling and Disposal:



Please recycle the packaging in accordance with your local government regulations on waste handling and follow the same advice at the end of the products life.

Before you begin:

- 1. Check the chosen wall space for any pipes/cables prior to drilling
- 2. Unpack the product then read these instructions before proceeding. Inspect the product for damage. If any damage is found, contact our Customer Relations team.
- 3. Make sure that all components are present prior to installation.



Diagrams are for illustration purposes only. Your towel stacker may superficially differ from this drawing however the installation guide steps still apply.

provided.

stacker to the wall using the wall screws